HIGH-SPEED FLOATING CONTACT SYSTEM

(0.50 mm) .0197" PITCH • FT5/FS5 SERIES

FT5 Mates:

FS5

FS5 Mates: FT5

SPECIFICATIONS

Insulator Material: Black Liquid Crystal Polymer Contact Material: Phosphor Bronze (FT5) BeCu (FS5) Weld Tab: Phosphor Bronze Plating: Au or Šn over 50 μ" (1.27 μm) Ni **Current Rating:** 1.8 A per pin (2 pins powered) Operating Temp Range: Lead-Free Solderable:



NO. OF POSITIONS

–15, –30

(Per Row)

LEAD **STYLE**

-01.0

= 1 mm

Body Height

-03.0

= 3 mm Body Height

-01

= Right-

angle

PLATING OPTION

= 10 µ"

(0.25 µm) Gold on

contact,

Matte Tin

on tail

ROW OPTION

> -DV = Vertical

-RA = Rightangle

TΗ

Leave blank Required callouts

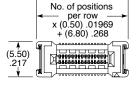
_TH -P = Pick & Place Pad = Through-hole weld tab (-DV only)

> = (5.00 mm) .197" DIA Polyimide Film Pick & Place Pad (-RA only)

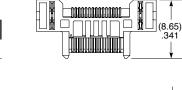
OPTION

-TR = Tape & Reel

-FR = Full Reel Tape & Reel (must order max. quantity per reel; contact Samtec for quantity breaks)



LEAD STYLE	Α	
-01.0	(3.72) .146	
-03.0	(5.72) .225	



No. of positions per row x (0.50) .01969 ____

+ (10.10) .397

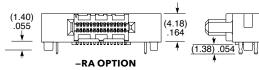
MATED HEIGHT*

FS5	FT5 LEAD STYLE	
LEAD STYLE	-01.0	-03.0
-04.0	(5.00 mm) .197"	(7.00 mm .276"

^{*}Processing conditions will affect mated height.

-DV OPTION





FS5

NO. OF POSITIONS

LEAD STYLE

PLATING OPTION DV

TH



-15, -30 (Per Row)

-04.0= 4 mm Body Height

-L= 10 µ" $(0.25 \, \mu m)$ Gold on contact, Matte Tin on tail

-TH = Through-hole weld tab

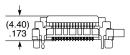
-K = (8.25 mm) .325" DIA Polyimide Film Pick & Place Pad

-TR = Tape & Reel

-FR = Full Reel Tape & Reel (must order max. quantity per reel; contact Samtec for quantity breaks)

— per row — x (0.50) .01969 + (6.80) .268 (9.40)

No. of positions





Notes:

Floating contact system provides 0.50 mm float in X and Y directions.

Some lengths, styles and options are non-standard, non-returnable.