


SMP TO 40 GHz

SMP Board Connectors

SMP-TH, SMP-EM, SMP-MT, SMP-SM

Cable Mates:

RF047-A, RF086, RF23C, RF405, RF25S



SMP -	GENDER	- TYPE -	PLATING	- ORIENTATION	TERMINATION
	_PF	_P	_HG	_ST	_SM

= 30 µ" (0.76 µm) Gold center contact, 10 µ" (0.25 µm) Gold outer body

-PF

= Plug, Full Detent

-PL

= Plug, Limited Detent

-PS

= Plug, Smooth Bore

-PC

= Plug, Catcher's Mitt

-ST = Straight

-SM =Surface Mount (Not available with PS)

-TH"X"

= Through-hole (Specify "X" from chart)

-MT"X"

= Mixed Technology (Specify "X" from chart)

-EM

= Edge Mount (-PL & -PS only)

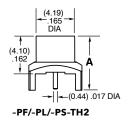
OPTION (X)	A (HEIGHT DIM.)	BOARD THICKNESS
1	(5.88) .2315	(1.60 mm) .062" PCB
2	(6.54) .2575	(2.36 mm) .093" PCB

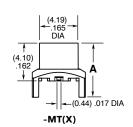
= PCB

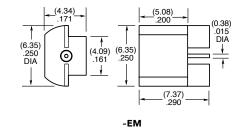
Mount

ALSO AVAILABLE

Low Frequency options. Contact RFGroup@samtec.com







SMP Bullet Adaptor SMP-B





-B

= Bullet Adaptor

(3.40) .134 DIA-

(3.32) .131

PLATING

-HG

= 30 µ" (0.76 µm)

Gold center contact, 10 μ" (0.25 μm) Gold outer body

(1.02) .040 →

(3.40) .134 DIA

(3.32)

ORIENTATION

-ST

= Straight

(0.57) .023 DIA

(2.87) .113 DIA

(7.95) .313

-0795

LENGTH

BULLET

-0591* = (5.91 mm) .233"

-0645 = (6.45 mm) .254"

-0690* = (6.90 mm) .272"

-0795*

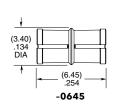
= (7.95 mm) .313"

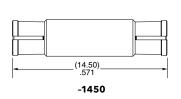
-0896* = (8.96 mm) .353"

-1305*

= (13.05 mm) .514"

-1450 = (14.50 mm) .571"



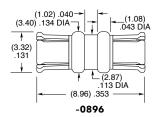


(0.48)

(3.32)

(3.40)_ .134 DIA

- (5.91) .233 -0591



(1.12)

(6.90) .272

-0690

