

page 1 of 4 date 06/2008

PART NUMBER: CMC-2242PBL-A **DESCRIPTION:** electret condenser microphone

SPECIFICATIONS

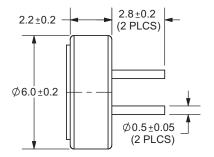
directivity	omnidirectional	
sensitivity (S)	-42 ±3 dB	f = 1KHz, 1Pa 0dB = 1V/Pa
sensitivity reduction (ΔS-Vs)	-3 dB	f = 1KHz, 1Pa Vs = 2.0 ~ 1.5 V dc
operating voltage	2 V dc (standard), 10 V de	c (max.)
output impedance (Zout)	2.2 ΚΩ	f = 1KHz, 1Pa
operating frequency (f)	100 ~ 20,000 Hz	
current consumption (IDSS)	0.5 mA max.	$Vs = 2.0 V dc RL = 2.2K\Omega$
signal to noise ratio (S/N)	58 dBA	f = 1KHz, 1Pa A-weighted
operating temperature	-20 ~ +70° C	
storage temperature	-20 ~ +70° C	
dimensions	ø6.0 x 2.2 mm	
weight	0.15 g max.	
material	Al	
terminal	pin type (Au plating)	
RoHS	yes	

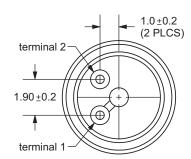
note:

We use the "Pascal (Pa)" indication of sensitivity as per the recomendation of I.E.C. (International Electrotechnical Commission). The sensitivity of "Pa" will increase 20dB compared to the "ubar" indication. Example: -60dB (0dB = 1V/ubar) = -40dB (1V/Pa)

APPEARANCE DRAWING

tolerances not shown: ±0.3mm





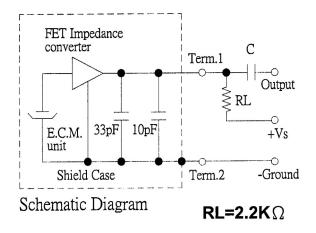


page 2 of 4 **date** 06/2008

DESCRIPTION: electret condenser microphone

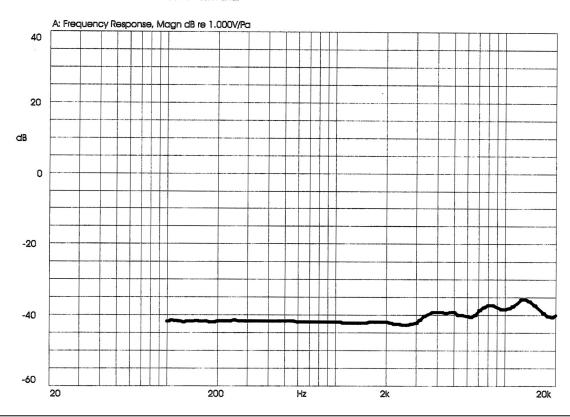
MEASUREMENT CIRCUIT

PART NUMBER: CMC-2242PBL-A



FREQUENCY RESPONSE CURVE

X:1.0000kHz *Y:-42.00dB ZA:Live Curve SSR Fund.





page 3 of 4 date 06/2008

PART NUMBER: CMC-2242PBL-A DESCRIPTION: electret condenser microphone

MECHANICAL CHARACTERISTICS

item	test condition	evaluation standard
soldering heat resistance	Lead terminals are immersed in solder bath of	No interference in operation.
	270 ±5°C for 2 ±0.5 seconds.	
PCB wire pull strength	The pull force will be applied to double lead	
	wire:	No damage or cutting off.
	Horizontal 4.9N (0.5kg) for 30 seconds	
vibration	The part will be measured after applying a	
	vibration amplitude of 1.5 mm with 10 to 55 Hz	
	band of vibration frequency to each of the	After any tests, the sensitivity
	3 perpendicular directions for 2 hours.	should be within ±3dB compared
drop test	The part will be dropped from a height of	to the initial measurement.
	1 m onto a 20 mm thick wooden board 3 times	
	in 3 axes (X, Y, Z) for a total of 9 drops.	

ENVIRONMENT TEST

item	test condition	evaluation standard
high temp. test	After being placed in a chamber at +70°C for 72 hours.	
low temp. test	After being placed in a chamber at -20°C for 72 hours.	The part will be measured after being placed at +25°C for 6 hours. After any tests, the sensitivity should be within ±3dB compared to the initial measurement.
humidity test	After being placed in a chamber at +40°C and 90±5% relative humidity for 240 hours.	
temp. cycle test	The part shall be subjected to 10 cycles. One cycle will consist of: +70°C +25°C -20°C 1hr 0.5hr 1hr 0.5hr 1hr 5.5 hrs	

TEST CONDITIONS

standard test condition a) temperature: $+5 \sim +35^{\circ}$ C b) humidity: 45 - 85% c) pressure: 860-1060 mbar judgement test condition a) temperature: $+25 \pm 2^{\circ}$ C b) humidity: 60 - 70% c) pressure: 860-1060 mbar



PART NUMBER: CMC-2242PBL-A

page 4 of 4 date 06/2008

DESCRIPTION: electret condenser microphone

PACKAGING

