

10/06/2017

page 1 of 4

MODEL: PJ-080BH | DESCRIPTION: DC POWER JACK

#### **FEATURES**

- 10 A current rating
- shielded
- no internal switch





## **SPECIFICATIONS**

parameter	conditions/description	min	typ	max	units
rated input voltage			36		Vdc
rated input current				10	А
contact resistance <sup>1</sup>	between terminal and mating plug between terminal in a closed circuit			50 30	mΩ mΩ
insulation resistance	at 500 Vdc	100			МΩ
voltage withstand	at 50/60Hz for 1 minute			500	Vac
insertion/withdrawal force		0.3		3	kg
terminal strength	any direction for 10 seconds			500	g
operating temperature		-25		85	°C
life	at a rate of 24 cycles/minute		5,000		cycles
flammability rating	UL94V-0				
RoHS	2011/65/EU				

Note:

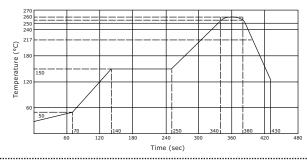
When measured at a current of less than 100 mA/1 kHz
All specifications measured at 10~35°C, humidity at 45~85%, under standard atmospheric pressure, unless otherwise noted.

### **SOLDERABILITY**

parameter	conditions/description	min	typ	max	units
wave soldering	dipped in solder pot for 5 $\pm 0.5$ seconds at	255	260	265	°C
reel storage	at relative humidity <80%			40	°C
reflow soldering <sup>3</sup>	see reflow profile 255		260	265	°C
drying conditions <sup>4</sup>	parts in reel: bake at 40°C ±5°C for 72 hours parts removed from reel: bake at 40°C ±5°C for 10 hours				

Note:

- 3. Must reflow solder within 72 hours from opening vacuum packaging at a temperature  $<30^{\circ}$ C & relative humidity <60%.
- 4. When exceeding floor life by >72 hours.

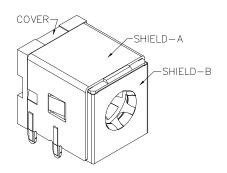


### CUI Inc | MODEL: PJ-080BH | DESCRIPTION: DC POWER JACK

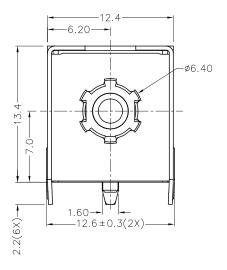
# **MECHANICAL DRAWING**

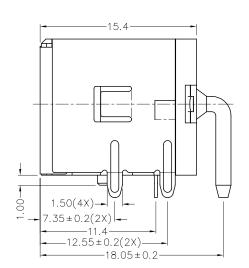
units: mm

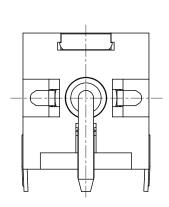
TOLERANCE:  $X.X \pm 0.2mm$  $X.XX \pm 0.1mm$  $X.XXX \pm 0.05mm$ PCB: ±0.05 mm

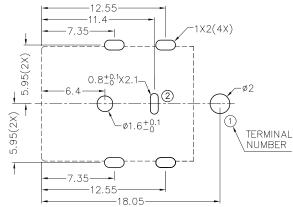


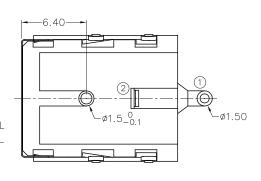
	MATERIAL	PLATING
terminal 1	brass	silver
terminal 2	copper alloy	silver
stopper	cold rolled steel	nickel
shield A	cold rolled steel	nickel
shield B	stainless steel	
plastic	PA6T or equivalent	
•		



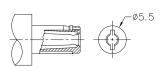


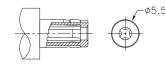






Recommended PCB Layout Top View





**∏**⊸1 Schematic <del>-</del>02 Model Center Pin PJ-080BH Ø2.5 mm

MATING PLUG Rating: 36 Vdc, 7 A

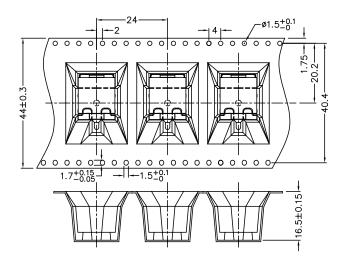
MATING PLUG Rating: 36 Vdc, 10 A

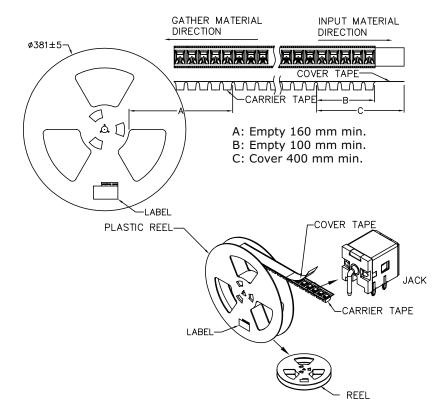
Jack Insertion Depth: 11.1mm

## **PACKAGING**

units: mm

Reel Size: Ø381 mm Reel QTY: 220 pcs per reel





## **REVISION HISTORY**

rev.	description	date
1.0	initial release	03/07/2012
1.01	increased voltage rating	05/02/2016
1.02	increased voltage rating, added storage and drying conditions, and tape and reel packaging details	10/06/2017

The revision history provided is for informational purposes only and is believed to be accurate.



Headquarters 20050 SW 112th Ave. Tualatin, OR 97062 800.275.4899

Fax 503.612.2383 cui.com techsupport@cui.com

CUI offers a one (1) year limited warranty. Complete warranty information is listed on our website.

CUI reserves the right to make changes to the product at any time without notice. Information provided by CUI is believed to be accurate and reliable. However, no responsibility is assumed by CUI for its use, nor for any infringements of patents or other rights of third parties which may result from its use.