

date 06/07/2017

page 1 of 4

SERIES: SJ2-2540X-SMT | DESCRIPTION: AUDIO JACK

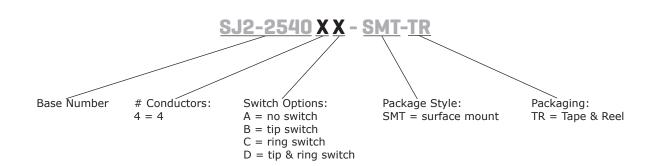
FEATURES

- gold flash terminal plating
- mulitple switch configurations
- low profile design
- reflow solder profile





PART NUMBER KEY



SPECIFICATIONS

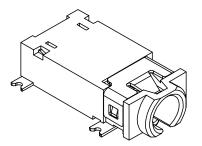
parameter	conditions/description	min	typ	max	units
rated input voltage			12		Vdc
rated input current				1	Α
contact resistance ¹	between terminal and mating plug between terminal in a closed circuit			50 30	mΩ mΩ
insulation resistance	at 500 Vdc	100			MΩ
voltage withstand	for 1 minute			500	Vac
insertion/withdrawal force		0.3		3	kg
operating temperature		-25		85	°C
life	at a rate of 24 cycles/minute	5,000		cycles	
flammability rating	UL94V-0				
RoHS	2011/65/EU				

Note:

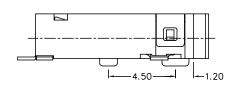
- 1. When measured at a current of less than 100 mA/1 kHz
- 2. All specifications measured at 10~35°C, humidity at 45~85%, under standard atmospheric pressure, unless otherwise noted.

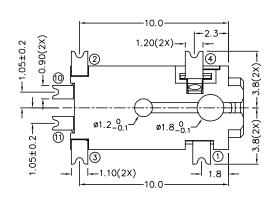
MECHANICAL DRAWING

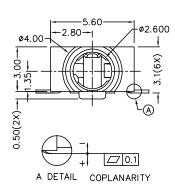
units: mm tolerance: $X.X \pm 0.2 mm$ $X.XX \pm 0.10 mm$ $X.XXX \pm 0.050 \text{ mm}$ PCB: ±0.05 mm

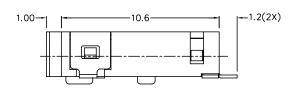


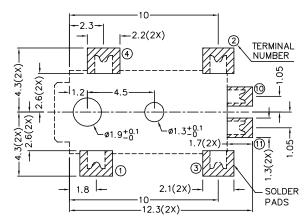
MATERIAL	PLATING
copper alloy	gold flash
PA10T	
	copper alloy copper alloy copper alloy copper alloy copper alloy copper alloy



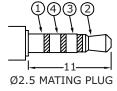








Recommended PCB Layout Top View



Model No.	SJ2-25404A-SMT	SJ2-25404B-SMT	SJ2-25404C-SMT	SJ2-25404D-SMT	
Schematic	01 04 03 02	01 04 03 010 010	01 03 011 02	01 04 03 011 010 02	
PIN					
1	sleeve	sleeve	sleeve	sleeve	
2	tip	tip	tip	tip	
3	ring 1	ring 1	ring 1	ring 1	
4	ring 2	ring 2	ring 2	ring 2	
10	NP	tip switch	NP	tip switch	
11	NP	NP	ring 1 switch	ring 1 switch	

SOLDERABILITY

parameter	conditions/description	min	typ	max	units
reel storage	at relative humidity <80%			40	°C
reflow soldering ¹	see reflow profile	255	260	265	°C

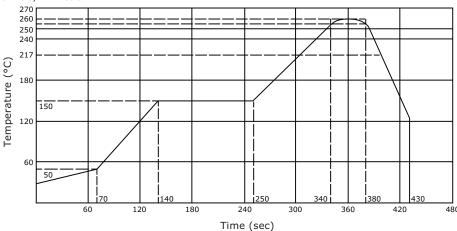
drying conditions²

parts in reel: bake at 40°C ±5°C for 72 hours

parts removed from reel: bake at 40°C ±5°C for 10 hours

Note:

- 1. Must reflow solder within 72 hours from opening vacuum packaging at a temperature <30°C & relative humidity <60%. When exceeding floor life by >72 hours.

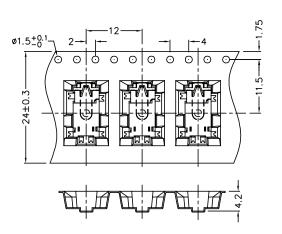


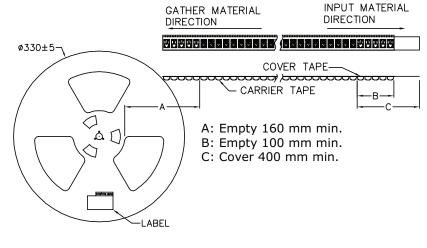
PACKAGING

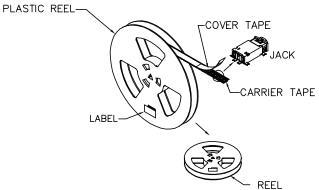
units: mm

Reel Size: Ø330 mm

Reel QTY: 1,250 pcs per reel







REVISION HISTORY

rev.	description	date
1.0	initial release	12/07/2016
1.01	added storage and drying conditions	06/07/2017

The revision history provided is for informational purposes only and is believed to be accurate.



Headquarters 20050 SW 112th Ave. Tualatin, OR 97062 800.275.4899

Fax 503.612.2383 cui.com techsupport@cui.com

CUI offers a one (1) year limited warranty. Complete warranty information is listed on our website.

CUI reserves the right to make changes to the product at any time without notice. Information provided by CUI is believed to be accurate and reliable. However, no responsibility is assumed by CUI for its use, nor for any infringements of patents or other rights of third parties which may result from its use.