

date 06/22/2017

page 1 of 4

SERIES: SJ2-3598X-SMT | DESCRIPTION: AUDIO JACK

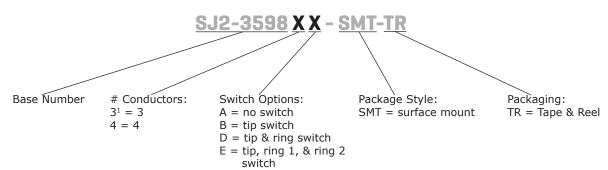
FEATURES

- gold flash terminal plating
- multiple switch configurations
- reflow solder compatible
- surface mount
- suitable for medical applications





PART NUMBER KEY



Note: 1. 3 conductor option only available with tip & ring switch

SPECIFICATIONS

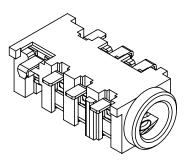
SPECIFICATIONS					
parameter	conditions/description	min	typ	max	units
rated input voltage			12		Vdc
rated input current				1	А
contact resistance ²	between terminal and mating plug between terminal in a closed circuit			50 30	mΩ mΩ
insulation resistance	at 500 Vdc	100			MΩ
voltage withstand	for 1 minute			500	Vac
insertion/withdrawal force		0.3		3	kg
operating temperature		-25		85	°C
life	at a rate of 24 cycles/minute		5,000		cycles
flammability rating	UL94V-0				
RoHS	2011/65/EU				

Note:

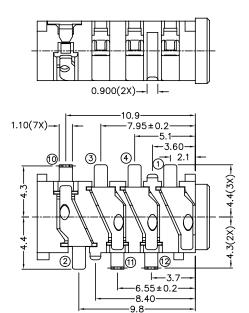
- 2. When measured at a current of less than 100 mA/1 kHz
- 3. All specifications measured at $10\sim35^{\circ}\text{C}$, humidity at $45\sim85\%$, under standard atmospheric pressure, unless otherwise noted.

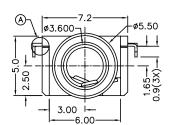
MECHANICAL DRAWING

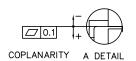
units: mm tolerance: $X.X \pm 0.2 mm$ $X.XX \pm 0.10 mm$ $X.XXX \pm 0.050 \text{ mm}$ PCB: ±0.05 mm

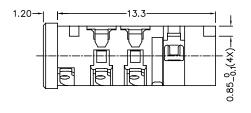


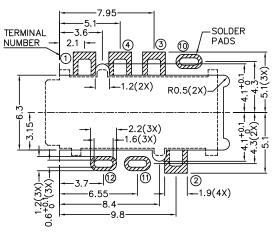
	MATERIAL	PLATING
terminal 1	copper alloy	gold flash
terminal 2	copper alloy	gold flash
terminal 3	copper alloy	gold flash
terminal 4	copper alloy	gold flash
terminal 10	brass	gold flash
terminal 11	brass	gold flash
terminal 12	brass	gold flash
plastic	PA10T	



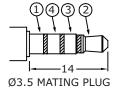








Recommended PCB Layout Top View



Model No.	SJ2-35983D-SMT	SJ2-35984A-SMT	SJ2-35984B-SMT	SJ2-35984D-SMT	SJ2-35984E-SMT	
Schematic	0 1 0 3 0 11 0 10 0 2	0 1 0 4 0 3 0 2	0 1 0 4 0 3 0 10 0 2	0 1 0 4 0 3 0 3 0 11 0 10 0 2	0 1 0 4 0 12 0 3 0 11 0 10 0 2	
PIN						
1	sleeve	sleeve sleeve sleev		sleeve sleeve		
2	tip	tip	tip	tip	tip	
3	ring 1	ring 1	ring 1	ring 1	ring 1	
4	NP	ring 2	ring 2	ring 2 ring 2		
10	tip switch	NP	tip switch tip switch		tip switch	
11	ring 1 switch	NP	NP	ring 1 switch	ring 1 switch	
12	NP	NP	NP	NP	ring 2 switch	

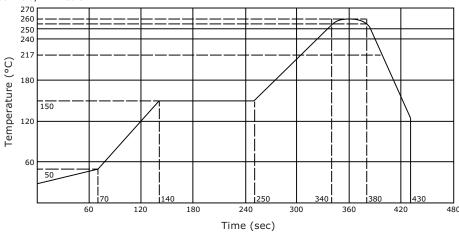
SOLDERABILITY

parameter	conditions/description	min	typ	max	units
reel storage	at relative humidity <80%			40	°C
reflow soldering ¹	see reflow profile	255	260	265	°C
drying conditions ²	parts in reel: bake at 40°C ±5°C for 72 hours	hours			

parts removed from reel: bake at 40°C ±5°C for 10 hours

Note:

- 1. Must reflow solder within 72 hours from opening vacuum packaging at a temperature <30°C & relative humidity <60%. When exceeding floor life by >72 hours.

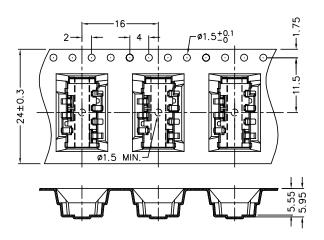


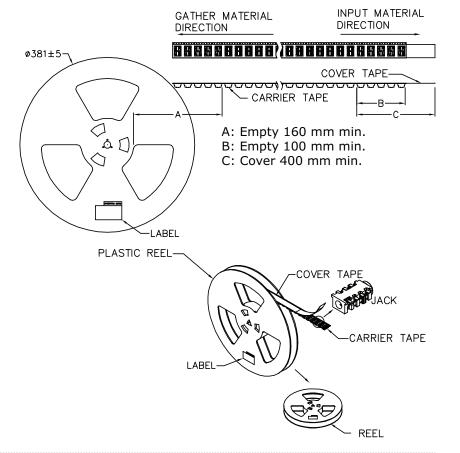
PACKAGING

units: mm

Reel Size: Ø381 mm

Reel QTY: 1,000 pcs per reel





REVISION HISTORY

rev.	description	date
1.0	initial release	12/16/2016
1.01	added storage and drying conditions	06/22/2017

The revision history provided is for informational purposes only and is believed to be accurate.



Headquarters 20050 SW 112th Ave. Tualatin, OR 97062 800.275.4899

Fax 503.612.2383 cui.com techsupport@cui.com

CUI offers a one (1) year limited warranty. Complete warranty information is listed on our website.

CUI reserves the right to make changes to the product at any time without notice. Information provided by CUI is believed to be accurate and reliable. However, no responsibility is assumed by CUI for its use, nor for any infringements of patents or other rights of third parties which may result from its use.