

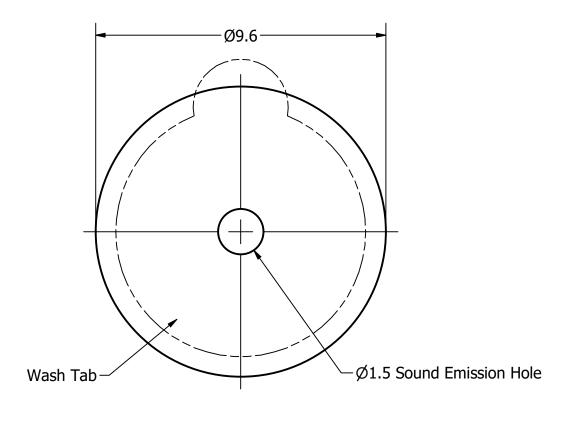
		1	
Part Number:		DRAWN	E/24/2040
TEOO	2505-1	CJ	5/31/2019
IEU92		CHECKED	6/4/2019
		C.H.	0, 1,2013
Description:	anical Indicator	APPROVED	6/4/2019
Electro-Mech	anical Indicator	C.E.	0/4/2019

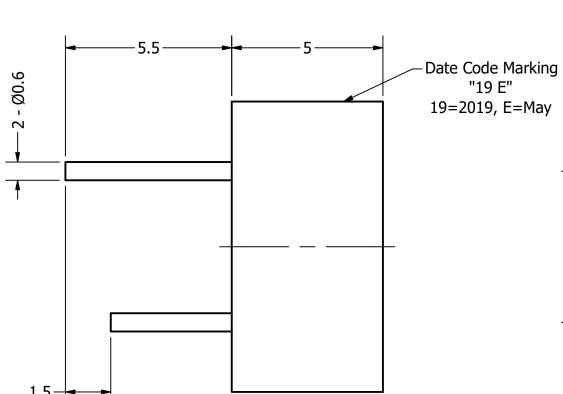
This document contains data proprietary to DB Unlimited. Any use or reproduction, in any form, without prior written permission of DB Unlimited is prohibited. All terms and conditions can be found at www.dbunlimitedco.com

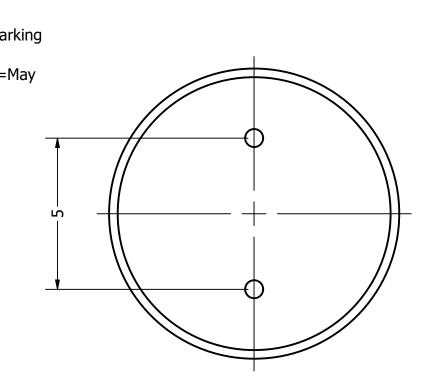
## Top View

## Side View

## **Bottom View**







4) Subject to change or redrawn without notice

Items	Specifications	Conditions					
Min. Sound Pressure Level	80	dB (@ 10cm)					
Tone	Single						
Resonant Frequency	2,700	Hz	REVISION HISTORY				
Rated Voltage	5	V	REV	DESCRIPTION	DATE	APPROVED	
Voltage Range	3 ~ 7	V		Released from Engineering	10/21/2013	J.S.	
Max. Rated Current	30	mA	1	Updated drawing template, current, SPL, frequency,	6/4/2019	C.E.	
Storage Temperature	-20 ~ +70	°C		temps, housing material			
Operating Temperature	-20 ~ +70	°C	NOTES				
Connection Method	PC Pin	1) All dimensions are in mm unless otherwise noted					
Mount Type	Thru-Hole	2) All tolerances are ± 0.5 mm unless otherwise noted					
Housing Material	PBT	3) All parts meet RoHS					

 $\Delta$  2