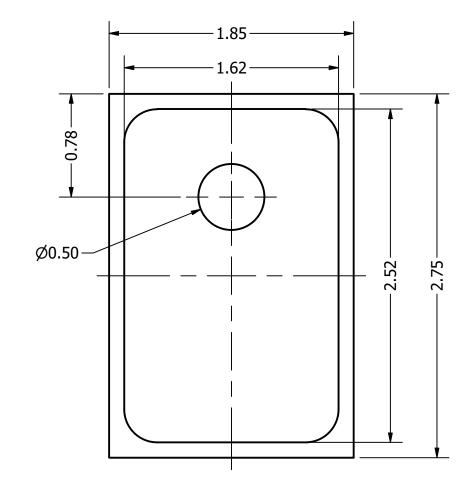


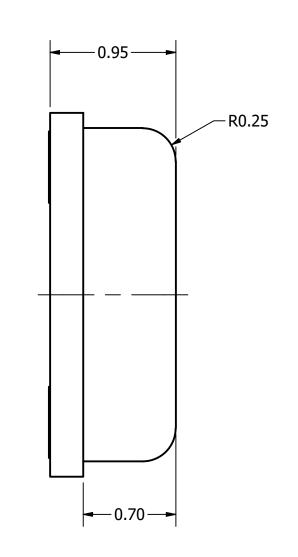
| Part Number: | DRAWN | 7/25/2018 | CJ | CHECKED | 8/16/2018 | C.H. | Description: | Analog MEMS Microphone | C.F. | 8/16/2018 | 8/16/2018 | C.F. |

This document contains data proprietary to DB Unlimited. Any use or reproduction, in any form, without prior written permission of DB Unlimited is prohibited. All terms and conditions can be found at www.dbunlimitedco.com

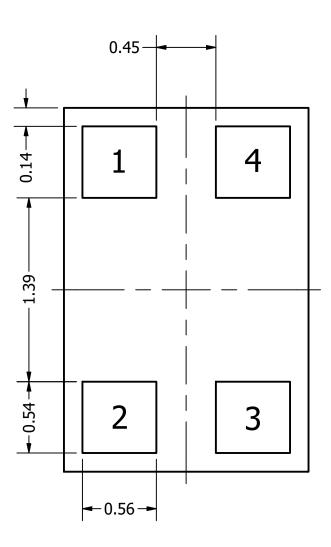
Top View



Side View



Bottom View



Pin 1	Pin 2	Pin 3	Pin 4	
VDD	GND	GND	OUTPUT	

Items	Specifications	Conditions							
Directivity	Omnidirectional								
Sensitivity	-42 ± 1	dB							
Frequency Range	30 ~ 10,000	Hz							
Rated Voltage	2	V							
Voltage Range	1.6 ~ 3.6	V		REVISION HISTORY					
Output Impedance	300	Ω	REV	DESCRIPTION	DATE	APPROVED			
Max. Rated Current	0.1	mA		Released from Engineering	8/16/2018	C.E.			
Power Supply Rejection	-90	dB		NOTES					
Storage Temperature	-40 ~ +105	°C		1) All dimensions are in mm unless otherwise noted					
Operating Temperature	-40 ~ +105	°C		2) All tolerances are ± 0.1 mm unless otherwise noted					
Signal to Noise Ratio	60	dB		3) All parts meet RoHS					
Mount Type	Surface Mount			4) Subject to change or redrawn without notice					
Connection Method	Surface Mount Pads								
Δ		3	<u> </u>	2		1			