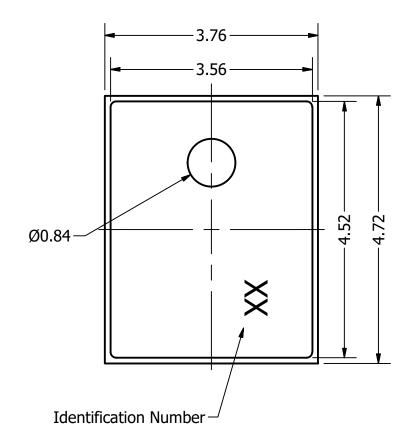


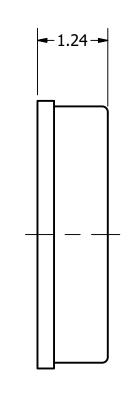
		1	1	
	Part Number:		DRAWN	0/22/2016
		2602 4	CJ	9/23/2016
		2602-4	CHECKED	9/23/2016
			P.D	9/23/2010
	Description:	C Microphono	APPROVED	0/22/2016
	Digital MEM	IS Microphone	J.S	9/23/2016

This document contains data proprietary to DB Unlimited. Any use or reproduction, in any form, without prior written permission of DB Unlimited is prohibited. All terms and conditions can be found at www.dbunlimitedco.com

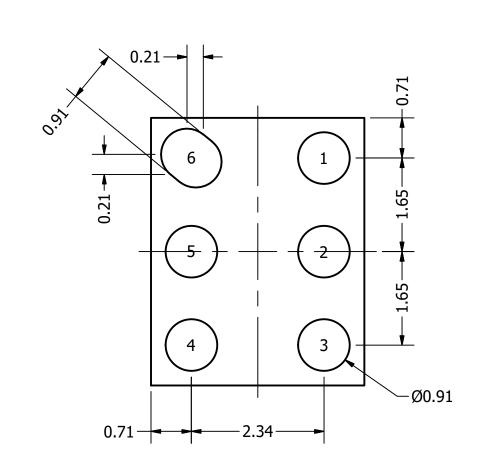
Top View



Side View



Bottom View



PIN 1	PIN 2	PIN 3	PIN 4	PIN 5	PIN 6	
GND	I R SFI	GND	CLOCK	OUTPUT	VDD	

Items	Specifications	Conditions					
Directivity	Omnidirectional						
Sensitivity	-26	dB		REVISION HISTOR			
Frequency Range	100 ~ 7,000	Hz	REV	DESCRIPTION	DATE	APPROVED	
Rated Voltage	2.1	V		Released from Engineering	9/23/2016	J.S.	
Voltage Range	1.64 ~ 3.6	V	1	Added pin out	7/7/2017	C.E.	
Max. Rated Current	800	μА	2	Updated current, pin labels, voltage range, height	12/21/2017	C.E.	
Storage Temperature	-40 ~ +125	°C	NOTES				
Operating Temperature	-40 ~ +100	°C	1) All dimensions are in mm unless otherwise noted				
Signal to Noise Ratio	58	dBA	2) All tolerances are ± 0.15 mm unless otherwise noted				
Max. Rated Current (SLEEP mode)	50	μА	3) All parts meet RoHS				
Mount Type	Surface Mount		4) Subject to change or redrawn without notice				
Connection Method	Surface Mount Pads						