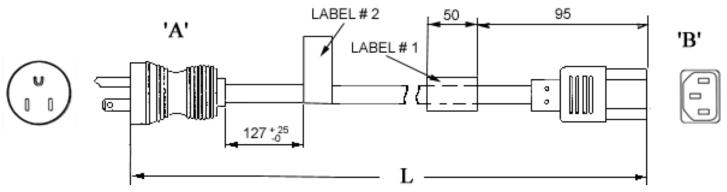
PROPRIETARY INFORMATION:

PROPRIETARY OF GLOBTEK, INC. ANY REPRODUCTION, DISCLOSURE OR USE OF THIS DRAWING, IN WHOLE OR IN PART, IS HEREBY PROHIBITED EXCEPT AS SPECIFIED IN WRITING BY GLOBTEK,INC.

REVISION										
REV	DESCRIPTION	DATE	APPROVED							
A	INITIAL RELEASE	02/07/02	BS							
В	REDRAWN	12/18/02	BS							
C	CORRECTION (CUSTOMER DWG. INCORRECT)	03/14/03	BS							



GENERAL SPECIFICATIONS:

RATING: 15A / 125V AC CABLE TYPE / SIZE: SJT, 14 AWG X 3

TEMPERATURE RATING: 60° C

CONDUCTOR COLORS: BLUE / BROWN / GRN-YEL

CABLE JACKET COLOR: BLACK

OVERALL LENGTH (L): 3700 ± 20 MM (12 Ft)

CABLE OUTER DIAMETER: 9.5 ± 0.2 MM

END 'A' TERMINATION: MEDICAL GRADE NEMA 5-15P

WITH GREEN DOT

END 'B' TERMINATION: IEC 320 / C13
APPROVALS PLUG: UL, CSA
APPROVALS CABLE: UL, CSA

NOTES:

1. CORD, PLUG AND CONNECTOR MUST BE MARKED WITH APPROVAL SYMBOLS OR FILE NUMBER(S).





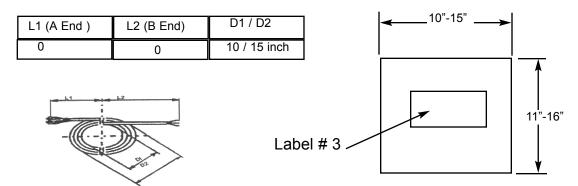
2. SAFETY TESTING:

ALL CORDSETS MUST BE IN ACCORDANCE WITH THE FOLLOWING REQUIREMENTS:

- **A**. MAXIMUM L-N TO EARTH LEAKAGE CURRENT AT 264 VAC IS 40 μ A
- B. MAXIMUM GROUND IMPEDANCE AT 30A, 12-VAC IS 0.10hms
- C. 1500VAC WILL DIELECTRIC WITHSTAND.
- **D**. TEST REPORT WILL ACCOMPANY EACH SHIPMENT.

PACKING:

COILED




NOTE:

CORDSETS ARE TO BE COILED (10" TO 15" DIAMETER)AND INDIVIDUALLY PACKAGED INTO HEAT-SEALED BAGS.

DASH NO.		PART NO REV.							DESCRIPTION						NOTES
	TABULATION BLOCK														
REV.	СС					DEC	LERA IMALS +/- 0.1	NCES: ANGULAR +/- 1°	GlobTek, Inc. 186 Veterans Dr. No.						
SHEET	1	2					+/005		w	www.globtek.com Tel. 201-784-1000 Fax 201.784.0					
INIT.BY: BS		DATE: 12/18/02		MILLIMETERS ANGULAR .xx +/- 0.3 +/- 1*			DWG TITLI		AL GRADE I DSET	NORTH	AMERIC.	AN DE	ΓACHABLE		
DRAWN: NF		NF DATE: 12/18/02		FSCN G, CO	No.:	SIZE A	MODEL:	N / A					REV. C		
APRVD: BS		BS DATE: 12/18/02		SCALE, NONE			PART NO:	1191041	2F701-1				SHEET 1/2		

PROPRIETARY INFORMATION:	REVISION								
PROPRIETARY OF GLOBTEK, INC. ANY REPRODUCTION, DISCLOSURE OR	REV	DESCRIPTION	DATE	APPROVED					
USE OF THIS DRAWING, IN WHOLE OR IN PART, IS HEREBY PROHIBITED EXCEPT AS SPECIFIED IN WRITING BY GLOBTEK, INC.	A	INITIAL RELEASE	02/07/02	BS					
ricombilible Briegi i no of Ben i Bb ii wila into b'i obobi Bit, inte.	В	REDRAWN	12/18/02	BS					
	C	CORRECTION (CUSTOMER DWG. INCORRECT)	03/14/03	BS					

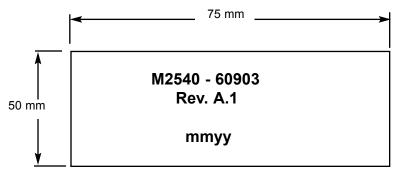




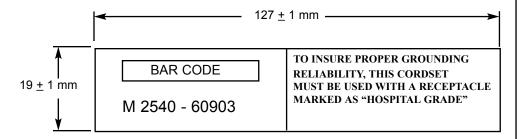
NOTES:

- 1. BLACK PRINTING ON WHITE LABEL.
- 2. "mmyy" MONTH AND YEAR OF MANUFACTURE.
- 3. NEAR EDGE OF LABEL IS LOCATED 95 mm AWAY FROM END OF THE FEMALE CONNECTOR.

LABEL#3



LABEL # 2



NOTES:

- 1. PERMANENTLY ATTACHED FLAG LABEL.
- 2. BASE MATERIAL: WHITE POLYVINYL CHLORIDE, 0.05 mm THICK WITH PERMANENT, PRESSURE SENSITIVE ADHESIVE ON ONE SIDE.
- 3. BAR CODE IS "CODE 39" ENCODING OF PART NUMBER "M2540 60903".
- 4. PRINTING: TEXT IS PRINTED IN PERMANENT BLACK INK, LETTER HEIGHT IS 2.6 mm MINIMUM.

DASH NO.		PART NO REV.								NOTES			
TABULATION BLOCK													
REV. C C						DEC .xx	IMALS +/- 0.1	NCES: ANGULAR +/- 1*	G		obTek [®] , Inc.	186 Veterans Dr. Noi Tel. 201-784-1000	thvale, NJ 07647
SHEET INIT.BY	1 7: FS	2		TE: 18/02	2	MILLIN	xxx +/005 LLIMETERS .xx +/- 0.3 xxx +/013	ANGULAR +/- 1*	DWG TI		rw.globtek.com MEDICAL GRADE N CORDSET	NORTH AMERICAN DI	
DRAW	NF DATE: 12/18/02		FSCN G, CC		SIZE A	MODEL:	N	REV. C					
APRVD: BS		BS DATE: 12/18/02		os SCALE, NONE			PART N	Э:	11910412F701-1		SHEET 2/2		