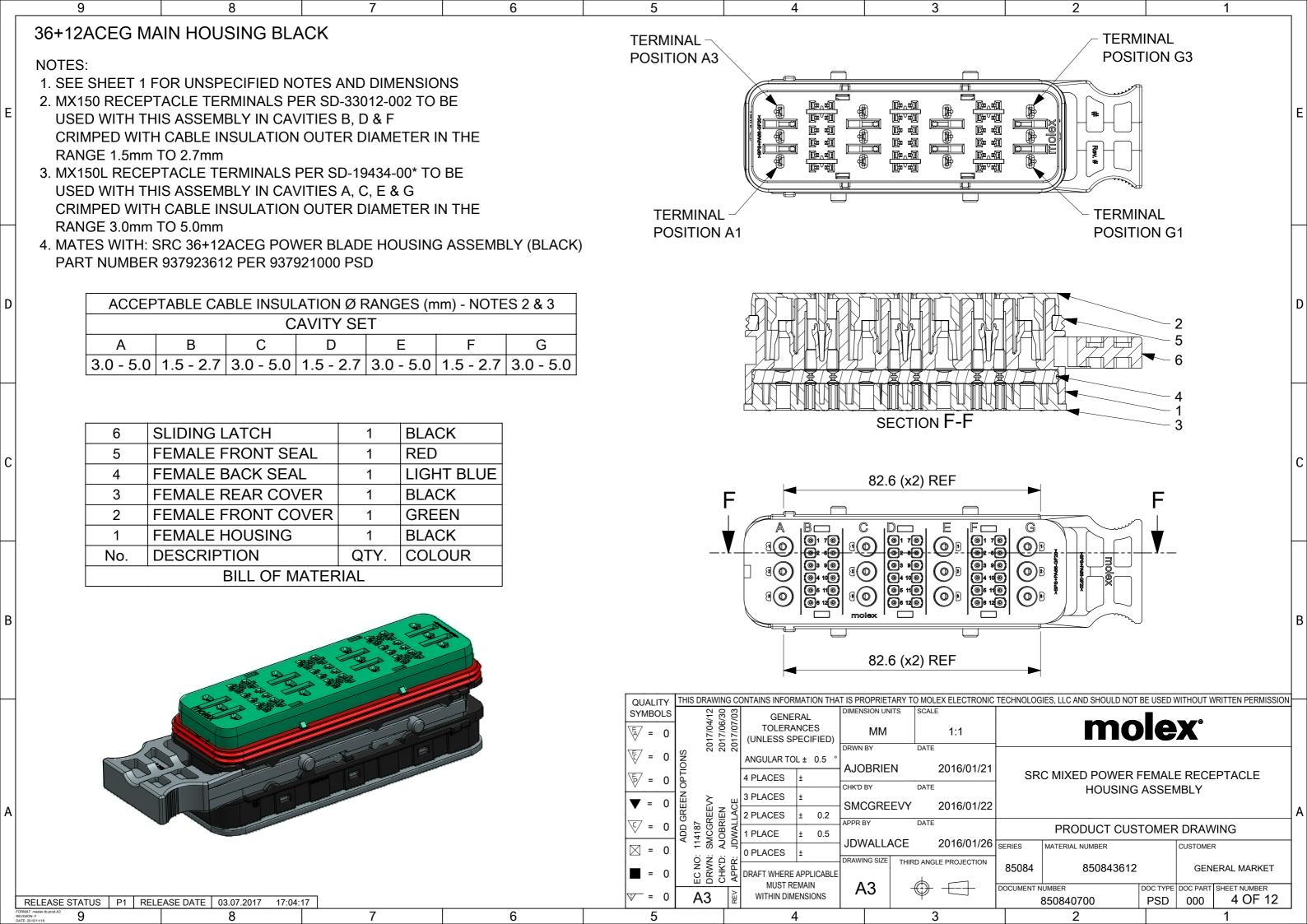
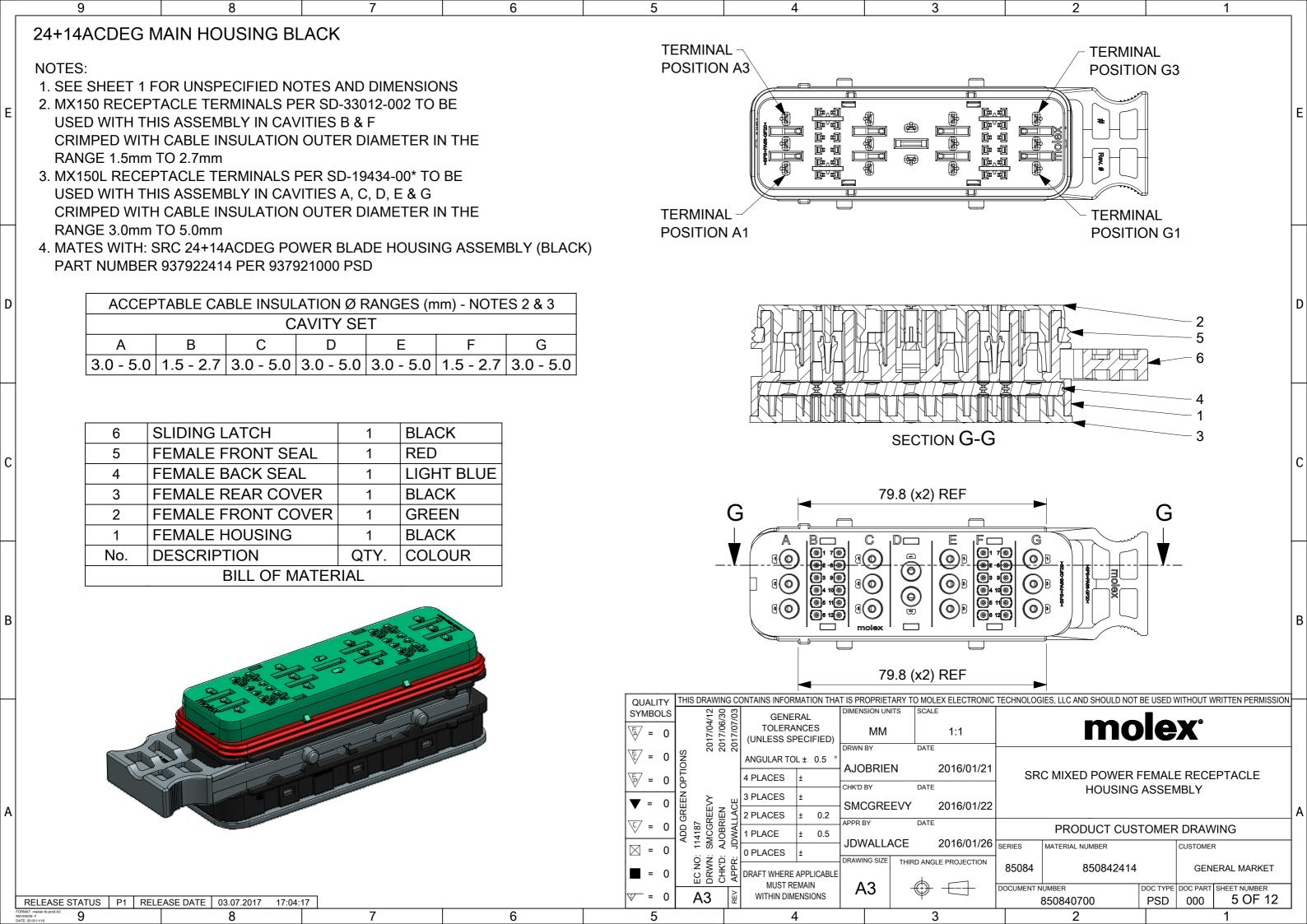


9 6 5 3 48+8ADG MAIN HOUSING BLACK **TERMINAL TERMINAL** NOTES: **POSITION A3 POSITION G3** 1. SEE SHEET 1 FOR UNSPECIFIED NOTES AND DIMENSIONS 2. MX150 RECEPTACLE TERMINALS PER SD-33012-002 TO BE USED WITH THIS ASSEMBLY IN CAVITIES B, C, E & F CRIMPED WITH CABLE INSULATION OUTER DIAMETER IN THE RANGE 1.5mm TO 2.7mm 3. MX150L RECEPTACLE TERMINALS PER SD-19434-00* TO BE USED WITH THIS ASSEMBLY IN CAVITIES A, D & G **TERMINAL TERMINAL** CRIMPED WITH CABLE INSULATION OUTER DIAMETER IN THE **POSITION G1 POSITION A1** RANGE 3.0mm TO 5.0mm 4. MATES WITH: SRC 48+8ADG POWER BLADE HOUSING ASSEMBLY (BLACK) PART NUMBER 937924808 PER 937921000 PSD ACCEPTABLE CABLE INSULATION Ø RANGES (mm) - NOTES 2 & 3 **CAVITY SET** C 3.0 - 5.0 | 1.5 - 2.7 | 1.5 - 2.7 | 3.0 - 5.0 | 1.5 - 2.7 | 1.5 - 2.7 | 3.0 - 5.0 SECTION E-E SLIDING LATCH **BLACK** 6 **RED** 5 **FEMALE FRONT SEAL** 1 FEMALE BACK SEAL LIGHT BLUE 4 86.7 (x2) REF 3 **BLACK** FEMALE REAR COVER 1 **GREEN** 2 FEMALE FRONT COVER 1 **FEMALE HOUSING BLACK** 1 1 (a) 7(a) (b) 7(a) **●** • ● • ● **DESCRIPTION** QTY. **COLOUR** No. 03 90 03 90 04 100 04 100 (a) (a) (a) (b) **BILL OF MATERIAL @4 10@ @4 10@** (a) 11(a) (b) 11(a) (c) 12(a) (c) 12(c) **(a)** 5 11 **(b)** 11 **(c)** 11 79.8 (x2) REF THIS DRAWING CONTAINS INFORMATION THAT IS PROPRIETARY TO MOLEX ELECTRONIC TECHNOLOGIES, LLC AND SHOULD NOT BE USED WITHOUT WRITTEN PERMISSION QUALITY DIMENSION UNITS SYMBOLS **GENERAL** molex^{*} **TOLERANCES** MM 1:1 (UNLESS SPECIFIED) ANGULAR TOL ± 0.5 **AJOBRIEN** 2016/01/21 SRC MIXED POWER FEMALE RECEPTACLE 4 PLACES DATE HK'D BY HOUSING ASSEMBLY 3 PLACES SMCGREEVY 2016/01/22 2 PLACES 0.2 PRODUCT CUSTOMER DRAWING PLACE 0.5 JDWALLACE 2016/01/26 SERIES MATERIAL NUMBER CUSTOMER 0 PLACES THIRD ANGLE PROJECTION 85084 850844808 **GENERAL MARKET** DRAFT WHERE APPLICABLE MUST REMAIN **A**3 DOCUMENT NUMBER DOC TYPE DOC PART SHEET NUMBER WITHIN DIMENSIONS **A3** 3 OF 12 RELEASE STATUS P1 RELEASE DATE 03.07.2017 17:04:17 850840700 PSD 000 5 3 6





9 6 5 3 12+18ABCEFG MAIN HOUSING BLACK TERMINAL **TERMINAL** NOTES: **POSITION G3 POSITION A3** 1. SEE SHEET 1 FOR UNSPECIFIED NOTES AND DIMENSIONS 2. MX150 RECEPTACLE TERMINALS PER SD-33012-002 TO BE USED WITH THIS ASSEMBLY IN CAVITY D CRIMPED WITH CABLE INSULATION OUTER DIAMETER IN THE RANGE 1.5mm TO 2.7mm 3. MX150L RECEPTACLE TERMINALS PER SD-19434-00* TO BE USED WITH THIS ASSEMBLY IN CAVITIES A, B, C, E, F & G CRIMPED WITH CABLE INSULATION OUTER DIAMETER IN THE **TERMINAL TERMINAL** RANGE 3.0mm TO 5.0mm **POSITION G1 POSITION A1** 4. MATES WITH: SRC 12+18ABCEFG POWER BLADE HOUSING ASSEMBLY (BLACK) PART NUMBER 937921218 PER 937921000 PSD ACCEPTABLE CABLE INSULATION Ø RANGES (mm) - NOTES 2 & 3

QUALITY

SYMBOLS

5

6

SECTION H-H

84.7 (x2) REF

82.6 (x2) REF

DATE

(O) B

THIS DRAWING CONTAINS INFORMATION THAT IS PROPRIETARY TO MOLEX ELECTRONIC TECHNOLOGIES, LLC AND SHOULD NOT BE USED WITHOUT WRITTEN PERMISSION

1:1

2016/01/21

2016/01/22

THIRD ANGLE PROJECTION

3

2016/01/26 SERIES

85084

DOCUMENT NUMBER

(0)B

(**0**) B

20

DIMENSION UNITS

MM

AJOBRIEN

SMCGREEVY

JDWALLACE

RAWING SIZE

A3

20

GENERAL

TOLERANCES

(UNLESS SPECIFIED)

ANGULAR TOL ± 0.5

DRAFT WHERE APPLICABLE MUST REMAIN

WITHIN DIMENSIONS

0.2

0.5

4 PLACES

3 PLACES

2 PLACES

PLACE

0 PLACES

Н

molex^{*}

SRC MIXED POWER FEMALE RECEPTACLE

HOUSING ASSEMBLY

PRODUCT CUSTOMER DRAWING

CUSTOMER

DOC TYPE DOC PART SHEET NUMBER

PSD 000

GENERAL MARKET

6 OF 12

MATERIAL NUMBER

850840700

850841218

CAVITY SET

3.0 - 5.0 3.0 - 5.0 3.0 - 5.0 1.5 - 2.7 3.0 - 5.0 3.0 - 5.0 3.0 - 5.0

BLACK

BLACK

GREEN

BLACK

COLOUR

LIGHT BLUE

RED

1

1

QTY.

C

SLIDING LATCH

FEMALE FRONT SEAL

FEMALE REAR COVER

FEMALE FRONT COVER

BILL OF MATERIAL

FEMALE BACK SEAL

FEMALE HOUSING

DESCRIPTION

RELEASE STATUS P1 RELEASE DATE 03.07.2017 17:04:17


6 5

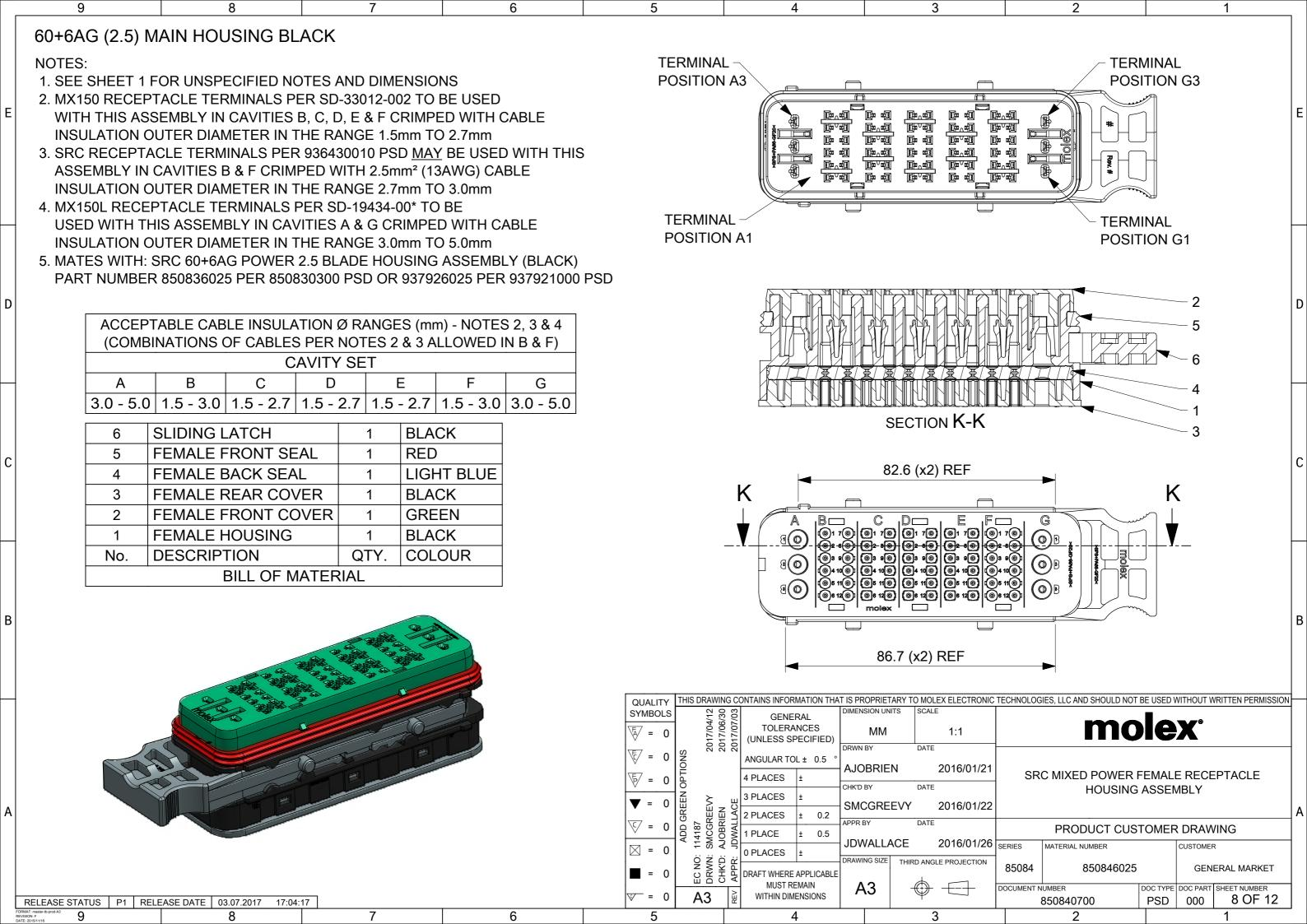
4

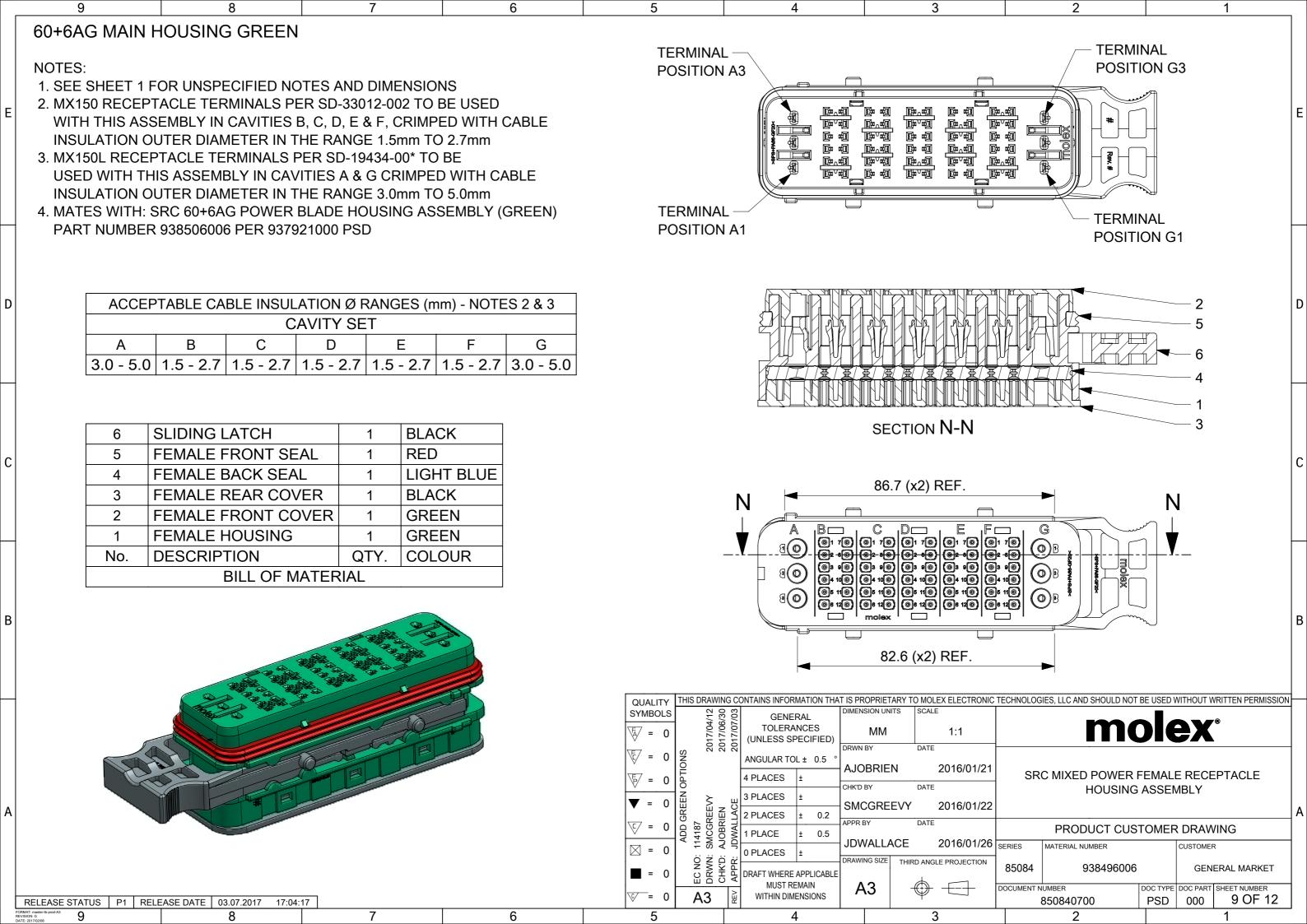
3

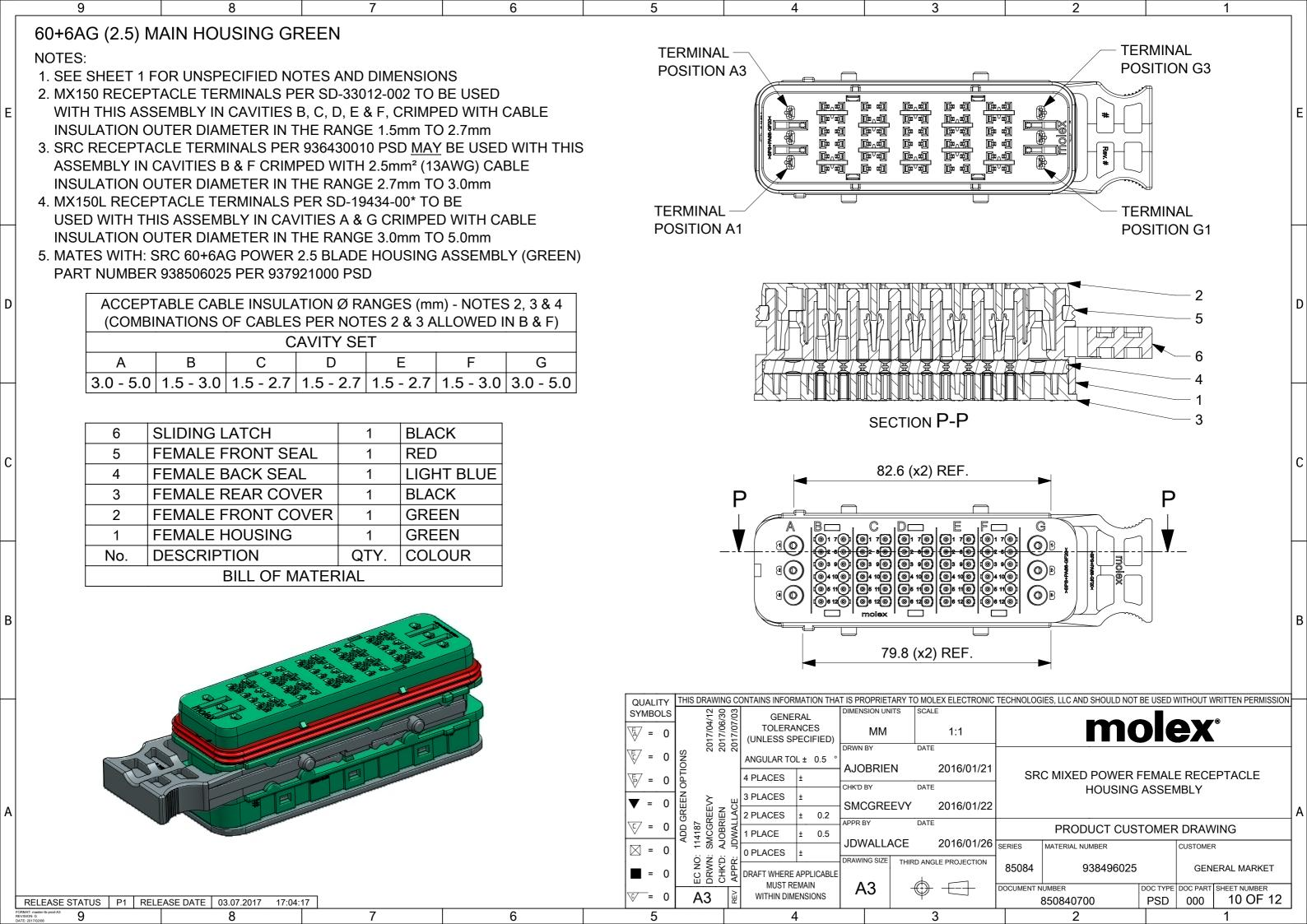
1

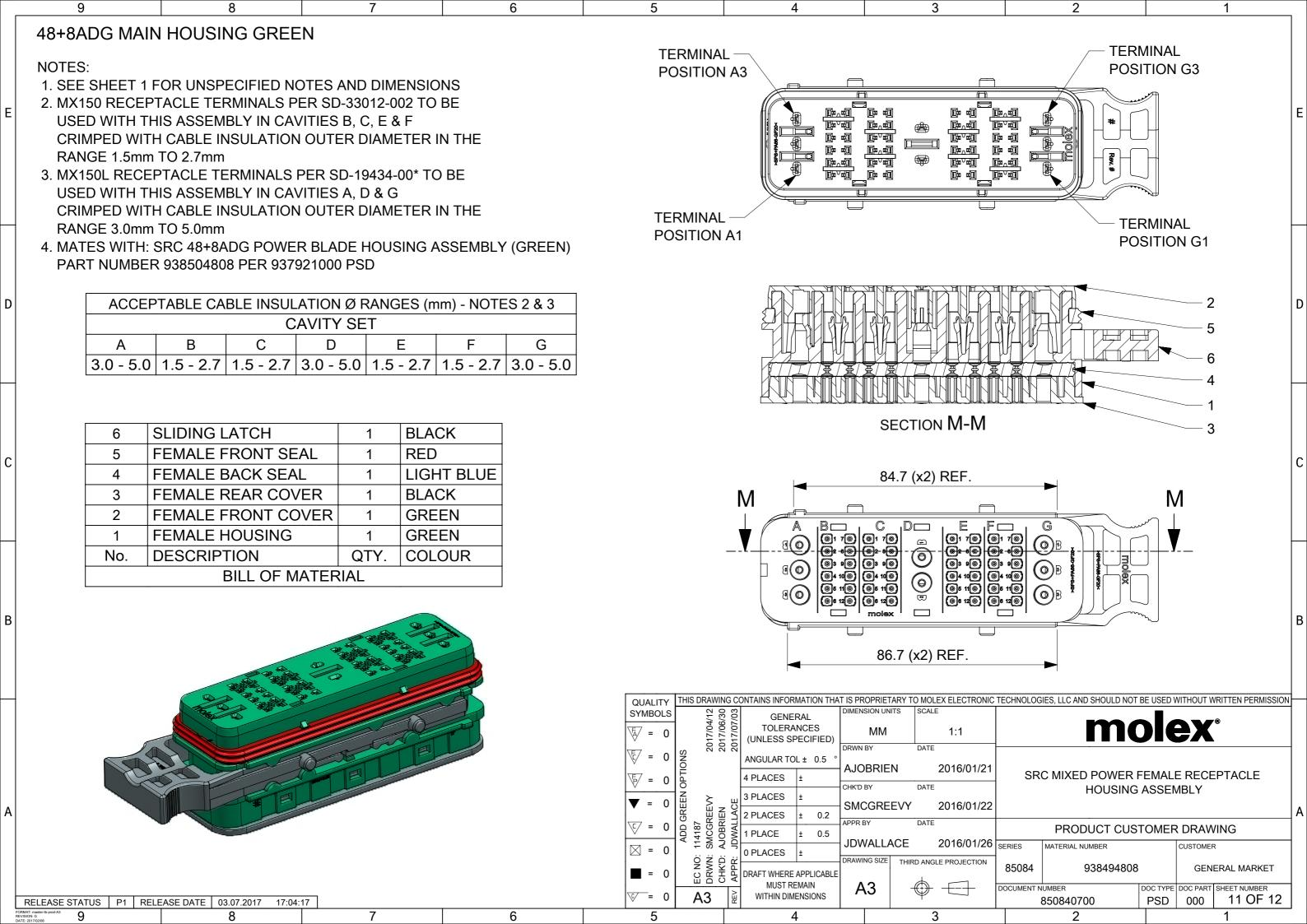
No.











9 6 5 3 36+12ACEG MAIN HOUSING GREEN **TERMINAL TERMINAL** NOTES: **POSITION A3 POSITION G3** 1. SEE SHEET 1 FOR UNSPECIFIED NOTES AND DIMENSIONS 2. MX150 RECEPTACLE TERMINALS PER SD-33012-002 TO BE USED WITH THIS ASSEMBLY IN CAVITIES B, D & F CRIMPED WITH CABLE INSULATION OUTER DIAMETER IN THE RANGE 1.5mm TO 2.7mm 3. MX150L RECEPTACLE TERMINALS PER SD-19434-00* TO BE USED WITH THIS ASSEMBLY IN CAVITIES A, C, E, & G CRIMPED WITH CABLE INSULATION OUTER DIAMETER IN THE **TERMINAL TERMINAL** RANGE 3.0mm TO 5.0mm **POSITION A1 POSITION G1** 4. MATES WITH: SRC 36+12ACEG POWER BLADE HOUSING ASSEMBLY (GREEN) PART NUMBER 938503612 PER 937921000 PSD ACCEPTABLE CABLE INSULATION Ø RANGES (mm) - NOTES 2 & 3 **CAVITY SET** C 3.0 - 5.0 | 1.5 - 2.7 | 3.0 - 5.0 | 1.5 - 2.7 | 3.0 - 5.0 | 1.5 - 2.7 | 3.0 - 5.0 SECTION L-L SLIDING LATCH **BLACK** 6 **RED** 5 FEMALE FRONT SEAL 1 4 FEMALE BACK SEAL LIGHT BLUE 86.7 (x2) REF. 3 FEMALE REAR COVER 1 **BLACK GREEN** FEMALE FRONT COVER 1 (0) 1 7(0) (0) 2 8(0) (@1 7(@) (@2 8(@) 1 **FEMALE HOUSING GREEN** (1) (1) QTY. (a) 10(a) (b) 12(a) (c) 12 **DESCRIPTION** COLOUR No. (0) 4 10 (0) \bigcirc (O) (O)B **@**4 10**@**) **BILL OF MATERIAL** 84.7 (x2) REF. THIS DRAWING CONTAINS INFORMATION THAT IS PROPRIETARY TO MOLEX ELECTRONIC TECHNOLOGIES, LLC AND SHOULD NOT BE USED WITHOUT WRITTEN PERMISSION QUALITY DIMENSION UNITS SYMBOLS **GENERAL** molex[®] **TOLERANCES** MM (UNLESS SPECIFIED) ANGULAR TOL ± 0.5 **AJOBRIEN** 2016/01/21 SRC MIXED POWER FEMALE RECEPTACLE 4 PLACES DATE HK'D BY HOUSING ASSEMBLY 3 PLACES SMCGREEVY 2016/01/22 2 PLACES 0.2 PRODUCT CUSTOMER DRAWING PLACE 0.5 JDWALLACE 2016/01/26 SERIES MATERIAL NUMBER CUSTOMER 0 PLACES THIRD ANGLE PROJECTION 85084 938493612 **GENERAL MARKET** DRAFT WHERE APPLICABLE MUST REMAIN **A**3 DOCUMENT NUMBER DOC TYPE DOC PART SHEET NUMBER WITHIN DIMENSIONS PSD 000 12 OF 12 RELEASE STATUS P1 RELEASE DATE 03.07.2017 17:04:17 850840700 5 3 6