

Please be informed that the data shown in this PDF Document is generated from our Online Catalog. Please find the complete data in the user's documentation. Our General Terms of Use for Downloads are valid (http://phoenixcontact.com/download)



Circular connectors (cable-side), Range of articles: PRC, Coupler connector, type: Release with tool or by hand (see accessories), housing material: PPE, color: black, number of positions: 5, min. conductor cross section: 1.5 mm², max. conductor cross section: 6 mm², nom. voltage: 690 V AC, rated current: 35 A, Connection method: Screw connection, Type of contact: Socket, min. cable diameter: 12 mm, max. cable diameter: 16 mm. Variant for manual release

Your advantages

- ☑ Up to 75% smaller in size than industrial connectors with the same rating
- Suitable for applications in atmospheres containing salt and in direct sunlight
- ☑ Ideal for indoor and outdoor use due to weatherproof materials



Key Commercial Data

Packing unit	1 pc
GTIN	4 055626 501062
GTIN	4055626501062

Technical data

General data

Number of positions	5
Protection class	II
Color	black
Locking type	Snap-in locking
Insertion/withdrawal cycles	2000
Pull-out-force	175 N ± 50 N
Insertion force	40 N ±10 N
Degree of protection (when plugged in)	IP66 / IP68 (2m / 24h) / IP69K
Width	37.6 mm
Height	37.6 mm
Length	107.5 mm

Connection data



Technical data

Connection data

ated voltage (III/2)	Rated current	35 A (With 6 mm² conductor cross section in accordance with IEC 61984)
ated voltage (III/2)		30 A (With 6 mm²/AWG 10, in accordance with UL 2238)
ated voltage (III/2) fipping length fripping length fripping length fripping length fripping length fripping length of the sheath fripping length of the individual wire	Nominal voltage ATD	690 V AC (in accordance with IEC 61984)
pripping length proque proper of contact pripping length of the sheath productor cross section flexible, with ferrule without plastic sleeve min. productor cross section flexible, with ferrule without plastic sleeve max. productor cross section flexible, with ferrule with plastic sleeve max. productor cross section flexible, with ferrule with plastic sleeve max. productor cross section flexible, with ferrule with plastic sleeve max. productor cross section solid min. productor cross section solid min. productor cross section solid max. productor cross section solid max. productor cross section flexible min. productor cross section flexible min. productor cross section flexible min. productor cross section flexible max. productor cross section flexible max. productor cross section flexible min. productor cross section f		600 V AC (In accordance with UL 2238)
max. 1 Nm (Contact screw) ype of contact ype	Rated voltage (III/2)	690 V
Socket stripping length of the sheath sonductor cross section flexible, with ferrule without plastic sleeve min. sonductor cross section flexible, with ferrule without plastic sleeve max. sonductor cross section flexible, with ferrule with plastic sleeve max. sonductor cross section flexible, with ferrule with plastic sleeve min. sonductor cross section flexible, with ferrule with plastic sleeve max. sonductor cross section solid min. sonductor cross section solid max. sonductor cross section flexible min. sonductor cross section flexible min. sonductor cross section flexible max. sonductor cross section flexible min. son	Stripping length	12 mm
ripping length of the sheath 50 mm 1.5 mm² 1.	Torque	max. 1 Nm (Contact screw)
onductor cross section flexible, with ferrule without plastic sleeve min. onductor cross section flexible, with ferrule with plastic sleeve min. onductor cross section flexible, with ferrule with plastic sleeve min. onductor cross section flexible, with ferrule with plastic sleeve min. onductor cross section solid min. 1.5 mm² onductor cross section solid min. 1.5 mm² onductor cross section solid max. onductor cross section flexible min. onductor cross section flexible min. onductor cross section flexible max. onductor cross section flexible min. on m² Release with tool or by hand (see accessories) onnection method series connection IP66 / IP68 (2m / 24h) / IP69K onnection force 40 N ±10 N III million on the first place min. II cril 600 III cril 600 III cril 600 III cril 600	Type of contact	Socket
onductor cross section flexible, with ferrule without plastic sleeve mix. onductor cross section flexible, with ferrule with plastic sleeve mix. onductor cross section flexible, with ferrule with plastic sleeve max. onductor cross section solid min. 1.5 mm² onductor cross section solid max. 6 mm² onductor cross section flexible min. 4 mm² onductor cross section flexible min. 6 mm² Release with tool or by hand (see accessories) onnection method Screw connection egree of protection IP66 / IP68 (2m / 24h) / IP69K sertion force 40 N ±10 N ripping length of the individual wire vervoltage category III sulating material group I/CTI 600 I/CTI 600 I/CTI 600 I/CTI 600 I/CTI 600	Stripping length of the sheath	50 mm
anductor cross section flexible, with ferrule with plastic sleeve min. 1.5 mm² anductor cross section solid min. 1.5 mm² anductor cross section solid max. 6 mm² anductor cross section solid max. 6 mm² anductor cross section flexible min. 4 mm² anductor cross section flexible min. 6 mm² anductor cross section flexible max. 6 mm² A mm² anductor cross section flexible max. 6 mm² Release with tool or by hand (see accessories) annection method acrew connection Bef6 / IP68 (2m / 24h) / IP69K arripping length of the individual wire arripping length	Conductor cross section flexible, with ferrule without plastic sleeve min.	1.5 mm²
onductor cross section flexible, with ferrule with plastic sleeve max. 6 mm² onductor cross section solid min. 1.5 mm² onductor cross section solid max. 6 mm² onductor cross section flexible min. 4 mm² onductor cross section flexible max. 6 mm² Release with tool or by hand (see accessories) onnection method Screw connection egree of protection sertion force 40 N ±10 N tripping length of the individual wire vervoltage category sulating material group III III CTI 600 III cut-force 175 N ± 50 N	Conductor cross section flexible, with ferrule without plastic sleeve max.	6 mm²
onductor cross section solid min. 1.5 mm² onductor cross section solid max. 6 mm² onductor cross section flexible min. 4 mm² onductor cross section flexible max. 6 mm² Release with tool or by hand (see accessories) onnection method Screw connection legree of protection geree of protection sertion force 40 N ±10 N tripping length of the individual wire vervoltage category III sulating material group III-	Conductor cross section flexible, with ferrule with plastic sleeve min.	1.5 mm²
onductor cross section solid max. 6 mm² onductor cross section flexible min. 4 mm² onductor cross section flexible max. 6 mm² Release with tool or by hand (see accessories) onnection method screw connection IP66 / IP68 (2m / 24h) / IP69K sertion force 40 N ±10 N tripping length of the individual wire vervoltage category III sulating material group I/CTI 600 I/CTI 600 I/CTI 600 I/CTI 600	Conductor cross section flexible, with ferrule with plastic sleeve max.	6 mm²
onductor cross section flexible min. 4 mm² onductor cross section flexible max. 6 mm² Release with tool or by hand (see accessories) onnection method Screw connection lP66 / IP68 (2m / 24h) / IP69K sertion force 40 N ±10 N tripping length of the individual wire vervoltage category sulating material group I/ CTI 600 ull-out-force 4 mm² Release with tool or by hand (see accessories) Screw connection IP66 / IP68 (2m / 24h) / IP69K IP69 / IP69 (2m / 24h) / IP69K IP60 / IP69 (2m / 24h) / IP	Conductor cross section solid min.	1.5 mm²
Release with tool or by hand (see accessories) Screw connection Begree of protection	Conductor cross section solid max.	6 mm²
Release with tool or by hand (see accessories) Screw connection Egree of protection IP66 / IP68 (2m / 24h) / IP69K Sertion force 40 N ±10 N Excripping length of the individual wire Vervoltage category III Sulating material group I / CTI 600 III-out-force Release with tool or by hand (see accessories) Screw connection IP66 / IP68 (2m / 24h) / IP69K IP69 (2m / 24h) / IP69K IP69 (2m / 24h) / IP69K IP66 / IP68 (2m / 24h) / IP69K IP66 / IP68 (2m / 24h) / IP69K IP66 / IP68 (2m / 24h) / IP69K	Conductor cross section flexible min.	4 mm²
onnection method Screw connection IP66 / IP68 (2m / 24h) / IP69K sertion force 40 N ±10 N tripping length of the individual wire 12 mm (Lay PE conductor 8 mm leading) vervoltage category III sulating material group I / CTI 600 ull-out-force 175 N ± 50 N	Conductor cross section flexible max.	6 mm²
egree of protection IP66 / IP68 (2m / 24h) / IP69K sertion force 40 N ±10 N tripping length of the individual wire 12 mm (Lay PE conductor 8 mm leading) vervoltage category III sulating material group I / CTI 600 ull-out-force 175 N ± 50 N	Туре	Release with tool or by hand (see accessories)
sertion force 40 N ±10 N tripping length of the individual wire 12 mm (Lay PE conductor 8 mm leading) vervoltage category III sulating material group 1/ CTI 600 ull-out-force 175 N ± 50 N	Connection method	Screw connection
tripping length of the individual wire 12 mm (Lay PE conductor 8 mm leading) III sulating material group I / CTI 600 III-out-force 175 N ± 50 N	Degree of protection	IP66 / IP68 (2m / 24h) / IP69K
vervoltage category III sulating material group I / CTI 600 ull-out-force 175 N ± 50 N	Insertion force	40 N ±10 N
sulating material group I / CTI 600 ull-out-force 175 N ± 50 N	Stripping length of the individual wire	12 mm (Lay PE conductor 8 mm leading)
ull-out-force 175 N ± 50 N	Overvoltage category	III
	Insulating material group	I / CTI 600
10 mm 16 mm	Pull-out-force	175 N ± 50 N
able diameter i 12 min 16 min	Cable diameter1	12 mm 16 mm

Material data

Contact material	Cu
Contact surface material	silver-plated
Contact carrier material	PPE
Housing material	PPE
Seal material	EPDM
O-ring material	EPDM
Cable seal material	EPDM
Cable gland material	PPE
Color of the housing part	black
Knurl material	PPE

Standards and Regulations

Halogen-free	yes



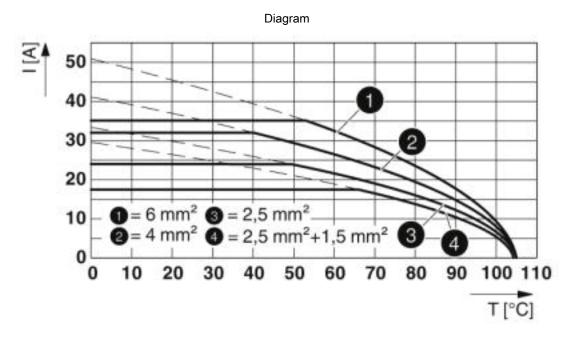
Technical data

Standards and Regulations

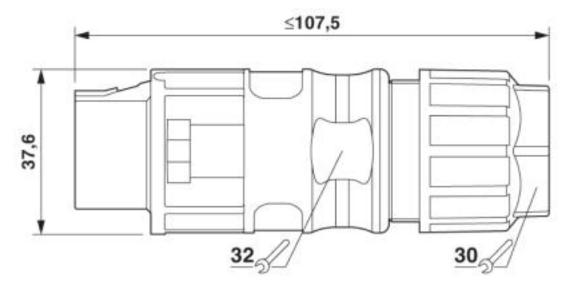
Flammability rating according to UL 94	V0
Safety note	WARNING: Commission properly functioning products only. The products must be regularly inspected for damage. Decommission defective products immediately. Replace damaged products. Repairs are not possible.
	WARNING: Only electrically qualified personnel may install and operate the product. They must observe the following safety notes. The qualified personnel must be familiar with the basics of electrical engineering. They must be able to recognize and prevent danger. The relevant symbol on the packaging indicates that only personnel familiar with electrical engineering are allowed to install and operate the product.
	WARNING: The connectors may not be plugged in or disconnected under load. Ignoring the warning or improper use may damage persons and/or property.
	Assembled products may not be manipulated or improperly opened.
	Only use mating connectors that are specified in the technical data of the standards listed (e.g. the ones listed in the product accessories online at phoenixcontact.com/products).
	When using the product in direct connection with third-party manufacturers, the user is responsible.
	• For operating voltages > 50 V AC, conductive connector housings must be grounded
	Ensure that the protective or functional ground has been properly connected.
	VDE 0100/1.97 § 411.1.3.2 and DIN EN 60 204/11.98 § 14.1.3 are applicable when combining several circuits in a cable and/or connector
	Observe the corresponding technical data. You will find information: o On the product o On the packing label o In the supplied documentation o Online at phoenixcontact.com/products under the product
	Only use tools recommended by Phoenix Contact
	The installation notes/Design In documents online on the download page at phoenixcontact.com/products must be observed for this product.
	Use a protective cap to protect connectors that are not in use. The suitable accessories are available online in the accessory section of the product at phoenixcontact.com/products
	Operate the connector only when it is fully plugged in.
	Operate the connector only when it is fully plugged in and interlocked.
	Ensure that when laying the cable, the tensile load on the connectors does not exceed the upper limit specified in the standards.
	Observe the minimum bending radius of the cable. Lay the cable without twisting it.
	• The connector warms up in normal operation. Depending on the ambient conditions, the surface of the connector can continue to warm up. In this case, the user is responsible for posting warnings (e.g. DIN EN ISO 13732-1:2008-12).

Drawings



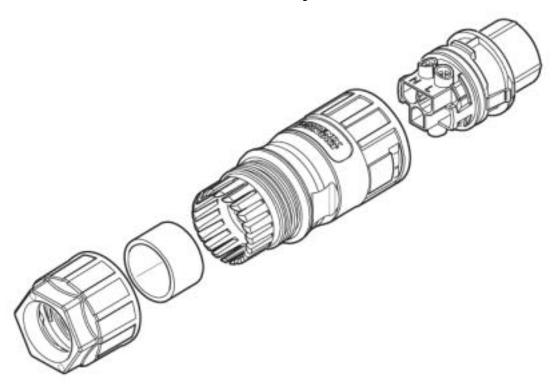


Dimensional drawing



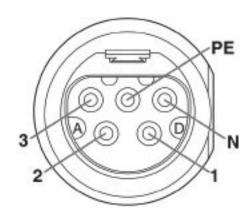


Schematic diagram



Schematic design

Schematic diagram



Connector pin assignment

Classifications

eCl@ss

eCl@ss 10.0.1	27440102
eCl@ss 8.0	27440102
eCl@ss 9.0	27440102



Classifications

ETIM

ETIM 5.0	EC002061
ETIM 6.0	EC002061

Approvals

Approvals

Approvals

EAC

Ex Approvals

Approval details

EAC [A[

B.01687

Accessories

Accessories

Circular connector (cable-side)

Accessories - PRC FC RELEASE LATCH GY - 1002292



Circular connectors (cable-side), Range of articles: PRC, Accessories, housing material: PA 6.6-FR, color: black. If you are using the release latch, then the PRC approvals in accordance with IEC 61535 and 2PfG 1915 are not required

Accessories - PRC FC RELEASE LATCH GN - 1002290



Circular connectors (cable-side), Range of articles: PRC, Accessories, housing material: PA 6.6-FR, color: black. If you are using the release latch, then the PRC approvals in accordance with IEC 61535 and 2PfG 1915 are not required



Accessories

Accessories - PRC FC RELEASE LATCH BU - 1002293



Circular connectors (cable-side), Range of articles: PRC, Accessories, housing material: PA 6.6-FR, color: black. If you are using the release latch, then the PRC approvals in accordance with IEC 61535 and 2PfG 1915 are not required

Protective cover

Protective cap - PRC COVER F - 1409236



Protective cover, Range of articles: PRC, Protective cap, housing material: PPE, color: black. Suitable for couplings (FS)

Screwdriver tools

Screwdriver - SZF 1-0,6X3,5 - 1204517



Actuation tool, for ST terminal blocks, also suitable for use as a bladed screwdriver, size: 0.6 x 3.5 x 100 mm, 2-component grip, with non-slip grip

Screwdriver - SZF 0-0,4X2,5 - 1204504



Actuation tool, for ST terminal blocks, also suitable for use as a bladed screwdriver, size: $0.4 \times 2.5 \times 75$ mm, 2-component grip, with non-slip grip

Philips screwdriver - SF-PH 1-80 S-VDE - 1212693



Screwdriver, crosshead PH (lasered), insulated, size: PH 1 x 80, 2-component handle, with non-slip grip

Universal tools



Accessories

Tool - UNIFOX-WRENCH - 1212835



Screw pliers, with fast adjustment, for wrench size 10 mm ... 36 mm, size: 260 mm

Phoenix Contact 2020 @ - all rights reserved http://www.phoenixcontact.com

PHOENIX CONTACT GmbH & Co. KG Flachsmarktstr. 8 32825 Blomberg Germany

Tel. +49 5235 300 Fax +49 5235 3 41200

http://www.phoenixcontact.com