IEC Appliance Inlet C14 or C18 with Filter, Protection Degree IP65 into the Appliance, Fuseholder 1- or 2-pole, Front or Rear Mounting











Mounting from front side

Mounting from rear side

5707 with sealing kit IP 54 for cord connection













## **Description**

- Panel Mount:
- Screw-on version from front or rear side, Screws with sealing are included
- Appliance Inlet protection class I or II, Line filter in standard and medical version, Fuseholder for fuse-links 5 x 20 mm, IP 65 protection into the appliance
- For front side mounting versions a sealing kit IP 54 for the power supply connection is available as an accessory: 4700.0021
- Quick connect terminals 6.3 x 0.8 mm

- VDE Certificate Number: 40016382
- UL File Number: E72928

#### **Characteristics**

- Extreme robust design
- All single elements are already wired
- Screw type fuse carrier, slotted
- Fuseholder meets requirements of medical standard IEC/EN 60601-1 The fuseholder can only be opened with the aid of a tool The fuseholder is accessible from the equipment front
- With EMC-shield
- Especially for applications in rough environments
- Suitable for use in equipment according to IEC/UL 60950 Suitable for use in medical equipment according to IEC/UL 60601-1

#### Other versions on request

- With solder terminals
- Class X1- and Y1-capacitors for enhanced withstand voltage
- Medical version M80
- Additional factory-mounted sealing (IP54) of power input
- Version with current rating 3 A

#### Weblinks

pdf-datasheet, html-datasheet, General Product Information, Approvals, CE declaration of conformity, RoHS, CHINA-RoHS, Mating Connectors, e-Shop, SCHURTER-Stock-Check, Distributor-Stock-Check, CAD-Drawings, Accessories, Wire Harnessing, Detailed request for product

Newly available variants corresponding to V-Lock mating cordset. The connector is equipped with a notch intended for use with the latching cordset. The cord latching system prevents against accidental removal of the cordset.

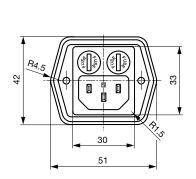
#### **Technical Data**

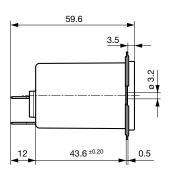
Ratings IEC	1 - 8A @ Ta 40 °C / 250 VAC; 50 Hz	
Ratings UL/CSA	1 - 8A @ Ta 40 °C / 125 VAC; 60 Hz	
Leakage Current	standard < 0.5 mA (250 V / 60 Hz)	
	medical < 5 µA (250 V / 60 Hz)	
Dielectric Strength	> 1.7 kVDC between L-N	
	> 2.7 kVDC between L/N-PE	
	Test voltage (2 sec)	
Allowable Operation Temp.	-25 °C to 85 °C	
Climatic Category	25/085/21 acc. to IEC 60068-1	
Degree of Protection	from front side IP 65 acc. to IEC 60529	
	from rear-side IP 65 acc. to IEC 60529	
Protection Class	Suitable for appliances with protection	
	class I or II acc. to IEC 61140	
Terminal	Quick connect terminals 6.3 x 0.8 mm	
Panel Thickness s	Screw, max 3 mm	
	Mounting screw torque max 0.8 Nm	
	2 screws M3 with sealing are provided	
Material: Housing	black / metallic, UL 94V-0	

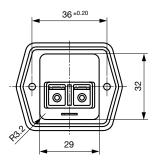
UL 498, CSA C22.2 no. 42 (for cold conditions) pin-temperature 70 °C, 8 A.
conditions) pin temperature 70 °C 9 A
conditions) pin-temperature 70°C, 6A,
Protection Class I or II
1 or 2 pole, Shocksafe category PC2
acc. to IEC 60127-6,
for fuse-links 5 x 20mm
5 x 20: 1.6W 1-pole/ 1,2W 2-pole per
pole
Admissible power acceptance at higher
ambient temperature see derating cur-
ves
Standard and Medical Version, IEC
60939, UL 1283, CSA C22.2 no. 8
Technical Details
> 2'800'000 h acc. to MIL-HB-217 F

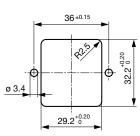
## **Dimension**

Mounting from front side

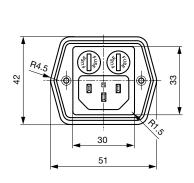


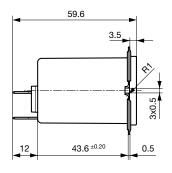


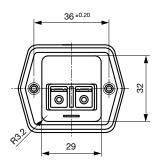


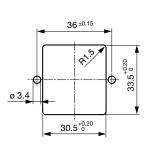


# Mounting from rear side



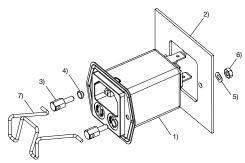






# **Assembly Instructions**

Mounting sealing kit IP 54 for the power supply (only for frontside mounting)

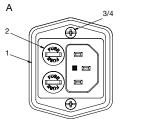


- 1) Power entry module with factory-mounted inlet gasket
- 2) Chassis
- 3) Pillar
- 4) Gasket ring
- 5) Crinkle washer
- 6) Nut
- 7) Retaining clip

# Mating cordsets to sealing kit

Part no	Country plug	Cable length	Cross section	Color
6000.0214	open end	2.0 m	3x1 mm2	black
6003.0215	EURO plug	2.5 m	3x1 mm2	black
6004.0215	EURO plug	2.5 m	3x1 mm2	black
6007.0212	EURO plug	1.0 m	3x1 mm2	black
6007.0214	EURO plug	2.0 m	3x1 mm2	black
6004.0114	EURO plug	2.0 m	3x0.75 mm2	black
6026.0215	Italy	2.5 m	3x1 mm2	black
6009.1315	North America	2.5 m	3x18 AWG	black
6047.6414	North America	2.0 m	3x0.75 mm2	black
6009.1214	North America	2.0 m	3x18 AWG	black
6011.0215	Switzerland	2.5 m	3x1 mm2	black
6044.0215	United Kingdom	2.5 m	3x1 mm2	black

## Mounting standard version







- A) front view
- B) detail front mounting type
- C) detail rear mounting type
- 1) sealing of flange
- 2) sealing of fuseholder
- 3) sealing of screw hole (front mounting type: sealing ring on screw head)
- 4) sealing of screw hole (rear mounting type: sealing on screw thread)

#### Important:

- use supplied fuse caps (2) and mounting screws (3/4)
- optimal sealing requires even and solid panel opening
- recommended tightening torque for mounting screws (2/3/4): 0.5-0.8 Nm
- IP65 protection between the inlet and connector pins, but no IP rating between the connector pins and the plug of the power cord!

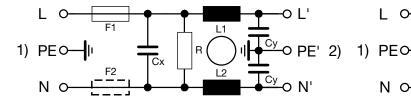
### **Technical Data of Filter-Components**

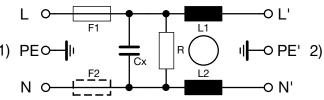
Rated Current [A]	Filter-Type	Inductances L [mH]	Capacitance CX [nF]	Capacitance CY [nF]	<b>R [M</b> Ω]
1	Standard Version	2 x 12	100	2.2	1
2	Standard Version	2 x 5.2	100	2.2	1
4	Standard Version	2 x 2	100	2.2	1
6	Standard Version	2 x 0.8	100	2.2	1
8	Standard Version	2 x 0.4	100	2.2	1
1	Medical Version (M5)	2 x 12	100	-	1
2	Medical Version (M5)	2 x 5.2	100	-	1
4	Medical Version (M5)	2 x 2	100	-	1
6	Medical Version (M5)	2 x 0.8	100	-	1
8	Medical Version (M5)	2 x 0.4	100	-	1
2	Medical Version (M80)	2 x 5.2	100	470	1

# **Diagrams**

Standard version

Medical version M5





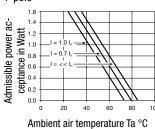
1) Line

2) Load

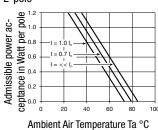
1) Line 2) Load

# **Derating Curves**





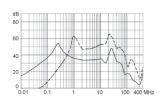
2-pole



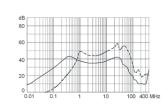
# **Attenuation Loss**

Standard version

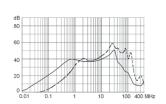
1 A

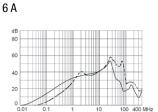


2 A



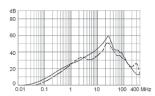
4 A





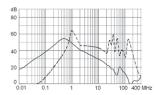
- - - - differential mode \_\_\_\_\_ common mode

8 A

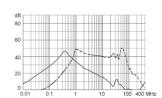


Medical version (M5)

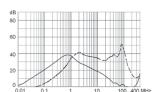
1 A



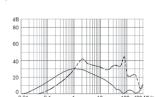
2 A



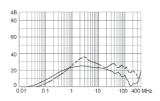
4 A



6 A



8 A



#### All Variants

Rated Cur- rent [A]	Filter-Type	Screw-on or rivet mounting ver- sion from front side	Screw-on version from rear with pre-formed, threaded holes for M3 screws	Protection Class	Fuseholder	Order Number
1	Standard Version	•		1	1-pole	5707.0101.112
2	Standard Version	•		1	1-pole	5707.0201.112
4	Standard Version	•		I	1-pole	5707.0401.112
6	Standard Version	•		1	1-pole	5707.0601.112
8	Standard Version	•		I	1-pole	5707.0801.112
1	Standard Version		•	1	1-pole	5707.0101.113
2	Standard Version		•	I	1-pole	5707.0201.113
4	Standard Version		•	I	1-pole	5707.0401.113
6	Standard Version		•	1	1-pole	5707.0601.113
8	Standard Version		•	I	1-pole	5707.0801.113
1	Standard Version	•		I	2-pole	5707.0101.312
2	Standard Version	•		I	2-pole	5707.0201.312
4	Standard Version	•		I	2-pole	5707.0401.312
6	Standard Version	•		I	2-pole	5707.0601.312
8	Standard Version	•		I	2-pole	5707.0801.312
8	Standard Version	•		I	2-pole	5707.0801.31
1	Standard Version		•	I	2-pole	5707.0101.31
2	Standard Version		•	1	2-pole	5707.0201.31
4	Standard Version		•	I	2-pole	5707.0401.31
6	Standard Version		•	I	2-pole	5707.0601.31
8	Standard Version		•	ı	2-pole	5707.0801.31
8	Standard Version		•	I	2-pole	5707.0801.31
1	Medical Version (M5)	•		I	2-pole	5707.0103.31
2	Medical Version (M5)	•		I	2-pole	5707.0203.31
4	Medical Version (M5)	•		I	2-pole	5707.0403.31
6	Medical Version (M5)	•		Ī	2-pole	5707.0603.31
8	Medical Version (M5)	•		I	2-pole	5707.0803.31
1	Medical Version (M5)		•	I	2-pole	5707.0103.31
1	Medical Version (M5)		•	ı	2-pole	5707.0103.31
2	Medical Version (M5)		•	1	2-pole	5707.0203.31
2	Medical Version (M5)		•	ı	2-pole	5707.0203.31
4	Medical Version (M5)		•	1	2-pole	5707.0403.31
4	Medical Version (M5)		•	ı	2-pole	5707.0403.31
6	Medical Version (M5)		•	1	2-pole	5707.0603.31
6	Medical Version (M5)		•	ı	2-pole	5707.0603.31
8	Medical Version (M5)		•	i I	2-pole	5707.0803.31
8	Medical Version (M5)		•	I	2-pole	5707.0803.31
1	Medical Version (M5)	•		II	2-pole	5707.0103.41
2	Medical Version (M5)	•		II	2-pole	5707.0203.41
4	Medical Version (M5)	•		ii	2-pole	5707.0403.41
6	Medical Version (M5)	•		II	2-pole	5707.0603.41
8	Medical Version (M5)	•		II	2-pole	5707.0803.41
1	Medical Version (M5)		•	II	2-pole	5707.0103.41
2	Medical Version (M5)		•	 II	2-pole	5707.0203.41
4	Medical Version (M5)		•	 II	2-pole	5707.0403.41
6	Medical Version (M5)		•	 II	2-pole	5707.0603.41
8	Medical Version (M5)		•	 II	2-pole	5707.0803.41
2	Medical Version (M80)	•		1	2-pole	5707.0205.312

Most Popular.

Availability for all products can be searched real-time:http://www.schurter.com/en/Stock-Check/Stock-Check-SCHURTER

In addition to the IP 65 sealing to the appliance (standard version), the power input can be protected from ingressing fluids and dust with IP 54. This option is only available for front side mounting versions and can be ordered with ending ".01" (5707.xxxx.xxx.01). For the front mounting a cord retaining set is available for fixing the cord connector: 4700.0021 (sample 4700.0021.H)

Suffix ".21" corresponds to the version with V-Lock mating cordset. The connector is equipped with a notch intended for use with the latching cordset. The cord latching system prevents against accidental removal of the cordset.





Packaging unit 10

10 Pcs

#### **Accessories**

#### Description



Assorted Covers Rear Cover



Wire Harness Wire harness for SCHURTER products

# **Mating Outlets/Connectors**

#### Category / Description

## Connector Overview complete



IEC Connector C15A, Rewireable, Straight	0102
IEC Connector C15A, Rewireable, Straight	0102-G
IEC Connector C15A, Rewireable, Angled	0112
IEC Connector C13, Rewireable, Angled	4012
IEC Connector C13, Rewireable, Straight	4022
Connector further types to 5707	



# Interconnection Cord Overview complete

Interconnection Cord C13, 10 A
Interconnection Cord C13, 10 A
Interconnection Cord further types to 5707

6007.0212 6007.0214



## Power Cord Overview complete

Power Supply Cord with IEC plug C14, stripped end

6007.0204

Power Cord further types to 5707

# Category / Description

## Power Supply Cord Overview complete



Power Supply Cord with IEC Connector C13 straight, stripped end	6000.0214
Power Supply Cord with IEC Connector C13 angled, stripped end	6000.0224
EU Power Supply Cord with IEC Connector C13, straight	6003.0215
EU Power Supply Cord with IEC Connector C13, straight	6004.0215
US Power Supply Cord with IEC Connector C13, straight	6009.1315
Power Supply Cord further types to 5707	<del></del>

## Power Supply or Interconnection Cord Overview complete

Diverse Power Supply and Interconnection Cords 10 A	6003.0204
Diverse Power Supply and Interconnection Cords 10 A	6003.0205
Diverse Power Supply and Interconnection Cords 10 A	6026.0205
UK Power Supply Cord with stipped ends	6044.0204
Diverse Power Supply and Interconnection Cords 10 A	6045.0114
Power Supply or Interconnection Cord further types to 5707	

# **Mating Outlets/Connectors shuttered**



Power Cord Overview complete

verview Power Supply Cord with IEC Connector C13, V-Lock, straight	VAC13KS

Power Cord further types to 5707