

# EM ELECTRET CONDENSER MICROPHONE

**Acoustic Product Specification** 

Product No: EM-6022L-38



#### **CONTENTS**

This document contains the technical specifications for the omni directional electret condenser microphone.

# Page 1

**Electrical Characteristics** 

#### Page 2

Typical Frequency Response Curve Measurement Circuit

#### Page 3

Measurement Setup Drawing Product External and Dimensions

# Page 4

Exploded Drawing Material Table

# Page 5

**Accessory Drawing** 

# Page 6

Temperature Conditions Reliability Test

#### Page 7

Soldering Condition Heat Sink

www.soberton.com

#### Page 8

Packing

#### **Electrical Characteristics**

Temperature = 20±2°C Humidity=65±5% Air pressure=86 to 106 KPa

### **Sensitivity**

Symbol: S Unit: dB

**Condition:** OdB=1V/Pa, at 1KHz

Limits: Min: -41 Center: -38 Max: -35

#### **Output impedance**

**Symbol:** Z out **Unit:**  $K\Omega$ 

Condition: f=1kHz

Limits: Max: 2.2

# **Current Consumption**

**Symbol:** IDSS **Unit:** μA

Condition:  $V_{CC} = 2.0V$ ,  $R_L = 2.2K\Omega$ 

Limits: Max: 500

#### Signal to Noise Ratio

Symbol: S/N Unit: dB

Condition: at 1kHz S.P.L=1Pa (A-Weighted Curve)

Limits: Min: 58

# **Decreasing Voltage**

**Symbol:** ΔS-VS **Unit:** dB

Condition:  $V_{CC} = 3.0V$  to 2.0V

Limits: Max: -3

# **Operating Voltage**

Unit: V

Limits: Min: 1.0 Max: 10

# Maximum input S.P.L

Unit: dB

Condition: THD<3% at 1kHz

Limits: Max: 110

#### **Dimension**

Ø 6.0x2.2mm

#### Wire

50 mm (UL 3302/AGW32#)

# IP Level

IP50



**Acoustic Product Specification** 

Product No: EM-6022L-38



# Release | Revision: A/2019

# **CONTENTS**

This document contains the technical specifications for the omni directional electret condenser microphone.

# Page 1

**Electrical Characteristics** 

#### Page 2

Typical Frequency Response Curve Measurement Circuit

#### Page 3

Measurement Setup Drawing Product External and Dimensions

# Page 4

Exploded Drawing Material Table

# Page 5

**Accessory Drawing** 

# Page 6

Temperature Conditions Reliability Test

#### Page 7

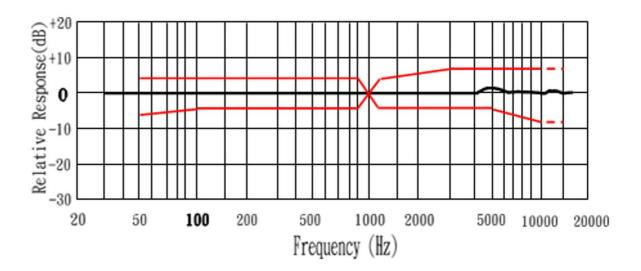
Soldering Condition Heat Sink

# Page 8

Packing

# **Typical Frequency Response Curve**

#### **Frequency Response**

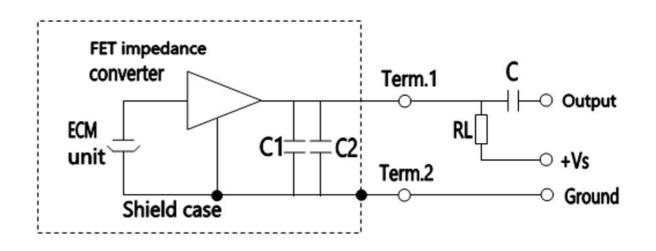


# Microphone Response Tolerance Window

Frequency(Hz)	Lower Limit(dB)	Upper Limit(dB)
50	-6	+3
100	-3	+3
800	-3	+3
1000	0	0
1200	-3	+3
3000	-3	+8
5000	-3	+8
10000	-8	+8

# **Measurement Circuit**

 $RL = 2.2K\Omega$  Vs = 2.0V C1 = 10pF C2=33pF C = 1µF





**Acoustic Product Specification** 

Product No: EM-6022L-38



# Release | Revision: A/2019

### **CONTENTS**

This document contains the technical specifications for the omni directional electret condenser microphone.

# Page 1

**Electrical Characteristics** 

#### Page 2

Typical Frequency Response Curve Measurement Circuit

### Page 3

Measurement Setup Drawing Product External and Dimensions

# Page 4

Exploded Drawing Material Table

# Page 5

**Accessory Drawing** 

# Page 6

Temperature Conditions Reliability Test

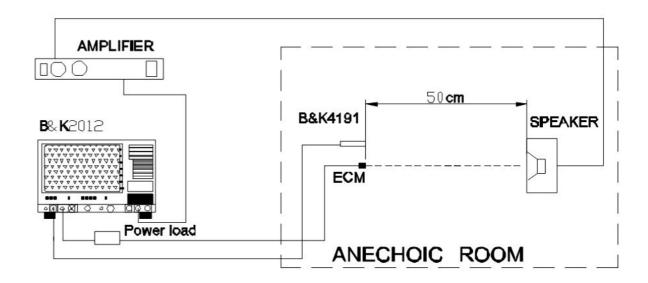
#### Page 7

Soldering Condition Heat Sink

# Page 8

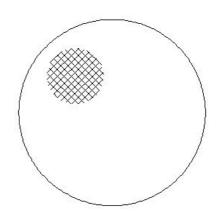
Packing

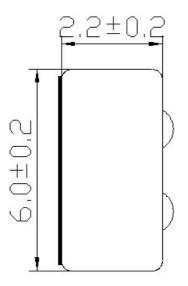
# **Measurement Setup Drawing**

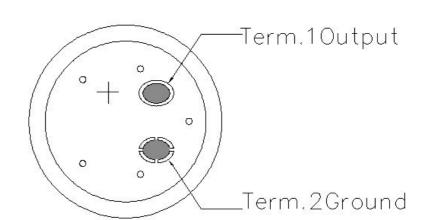


# **Product External and Dimension**

Unit: mm










# **EM ELECTRET CONDENSER MICROPHONE**

**Acoustic Product Specification** 

Product No: EM-6022L-38



# Release | Revision: A/2019

# **CONTENTS**

This document contains the technical specifications for the omni directional electret condenser microphone.

# Page 1

**Electrical Characteristics** 

# Page 2

Typical Frequency Response Curve Measurement Circuit

### Page 3

Measurement Setup Drawing **Product External and Dimensions** 

# Page 4

**Exploded Drawing** Material Table

# Page 5

Accessory Drawing

# Page 6

**Temperature Conditions** Reliability Test

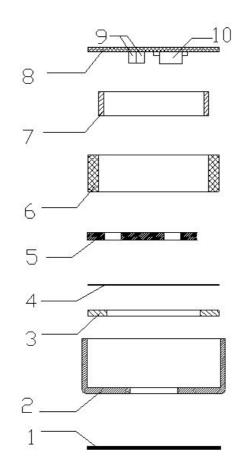
## Page 7

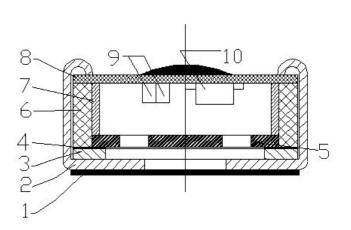
**Soldering Condition** Heat Sink

# Page 8

Packing

# **Exploded Drawing and Material Table**





No.	Part Name	Material	Quantity
1	Felt	Non-Weave Cloth	1
2	Case	Al-Mg Alloy	1
3	Polarized Diaphragm		1
4	Spacer		1
5	Electret Back		1
6	Chamber		1
7	Copper Ring		1
8	PCB	FR-4	1
9	CHIP CAPACITOR	10pF+33pF	2
10	FET		1



**Acoustic Product Specification** 

Product No: EM-6022L-38



# Release | Revision: A/2019

# **CONTENTS**

This document contains the technical specifications for the omni directional electret condenser microphone.

# Page 1

**Electrical Characteristics** 

# Page 2

Typical Frequency Response Curve Measurement Circuit

### Page 3

Measurement Setup Drawing Product External and Dimensions

# Page 4

Exploded Drawing Material Table

# Page 5

**Accessory Drawing** 

# Page 6

Temperature Conditions Reliability Test

## Page 7

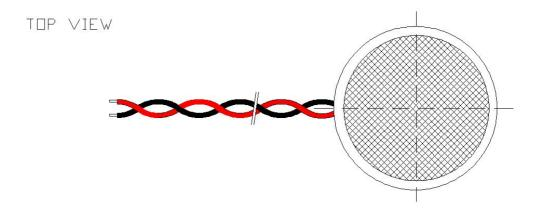
Soldering Condition Heat Sink

# Page 8

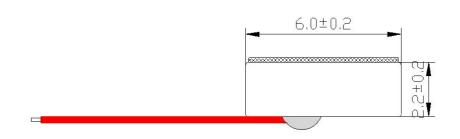
Packing

# **Accessory Drawing**

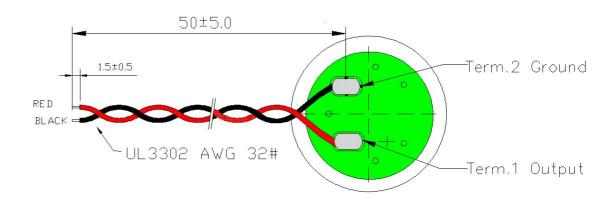
Unit: mm



SIDE VIEW



#### BOTTOM VIEW





**Acoustic Product Specification** 

Product No: EM-6022L-38



#### **CONTENTS**

This document contains the technical specifications for the omni directional electret condenser microphone.

# Page 1

**Electrical Characteristics** 

#### Page 2

Typical Frequency Response Curve Measurement Circuit

#### Page 3

Measurement Setup Drawing Product External and Dimensions

# Page 4

Exploded Drawing Material Table

# Page 5

**Accessory Drawing** 

### Page 6

Temperature Conditions Reliability Test

#### Page 7

Soldering Condition Heat Sink

#### Page 8

Packing

# **Temperature Conditions**

### **Operating Temperature Range**

-40°C~+85°C

#### **Storage Temperature Range**

-40°C~+85°C

# **Reliability Test**

After each of the following tests, the sensitivity of the microphone should be within ±3dB of initial sensitivity after 3 hours of conditioning at 20°C.

#### **Vibration Test**

Frequency: 10Hz~55Hz

Amplitude: 1.52mm

Change of Frequency: 1 octave/min

2 hours in each of axis

# **High Temperature Test**

+85°C for 240 hours.

#### **Low Temperature Test**

-40°C for 240 hours.

#### **Humidity Test**

90%~95%RH,+40°C for 72 hours.

#### **Thermal Shock Test**

-40°C, 30 minutes  $\leftrightarrow$  +80°C, 30 minutes, repeated 32 cycles  $\rightarrow$  room temperature, 3 hours.

#### **Temperature Cycles**

 $-40^{\circ}\text{C} \longleftrightarrow +20^{\circ}\text{C} \longleftrightarrow +85^{\circ}\text{C} \longleftrightarrow +20^{\circ}\text{C} \longleftrightarrow -40^{\circ}\text{C}$ (2h) (0.5h) (2h) (0.5h) (2h) (0.5h) (2h) (0.5h) (2h) for 10 cycles.

# **Packing Drop Test**

Height: 1.5m

**Procedure:** 5 times from each of 3 axis

# **Electrostatic Discharge**

Tested to IEC61000-4-2 level 3:

- a) Contact Discharge: The microphone shall operate normally after 10 discharges to is 6KV DC and the discharge network is 150pF and 330 $\Omega$ .
- b) Air Discharge: The microphone shall operate normally after 10 discharges to is 8KV DC and the discharge network is 150pF and 330 $\Omega$



# EM ELECTRET CONDENSER MICROPHONE

**Acoustic Product Specification** 

Product No: EM-6022L-38



# Release | Revision: A/2019

### **CONTENTS**

This document contains the technical specifications for the omni directional electret condenser microphone.

# Page 1

**Electrical Characteristics** 

#### Page 2

Typical Frequency Response Curve Measurement Circuit

#### Page 3

Measurement Setup Drawing Product External and Dimensions

# Page 4

Exploded Drawing Material Table

# Page 5

**Accessory Drawing** 

### Page 6

Temperature Conditions Reliability Test

#### Page 7

Soldering Condition Heat Sink

#### Page 8

Packing

# **Soldering Condition**

We suggest using anti-static welding machine which can control soldering temperature automatically.

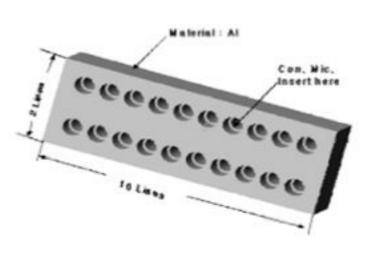
Soldering temperature should be controlled under 320°C and soldering time for each terminal should be 1~2 seconds.

Microphone should be fixed on the metal block (heat sink), which has high radiation effects, and heat sink shall contact with MIC tightly.

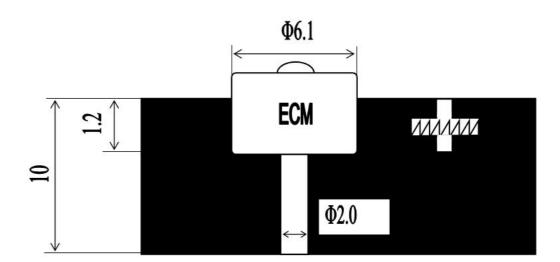
Microphone may easily be destroyed by the static electricity. The countermeasure for eliminating the static electricity shall be by grounding the worktable and operator.

#### **Heat Sink**

Shape of heat sink



Shape of hole at fixed part





# EM ELECTRET CONDENSER MICROPHONE

**Acoustic Product Specification** 

Product No: EM-6022L-38



# Release | Revision: A/2019

#### **CONTENTS**

This document contains the technical specifications for the omni directional electret condenser microphone.

# Page 1

**Electrical Characteristics** 

# Page 2

Typical Frequency Response Curve Measurement Circuit

#### Page 3

Measurement Setup Drawing Product External and Dimensions

# Page 4

Exploded Drawing Material Table

# Page 5

**Accessory Drawing** 

# Page 6

Temperature Conditions Reliability Test


#### Page 7

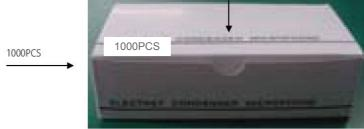
Soldering Condition Heat Sink

# Page 8

Packing

# **Packing**







# **Details**

# Dimension: (length x width x height) unit:mm

Anti-Static Bag: 100 x 100 x 2mm

Small Box:

100 x 100 x 10mm

Middle Box:

205 x 105 x 50mm

**Carton Size:** 

550 x 230 x 235mm

# **Quantity and Weight**

Small Box: 100 pcs Middle Box: 1,000 pcs Carton: 20,000 pcs

**1PC:** 0.2g

Net Weight: 4.0kg Gross Weight: 7.0kg