111

soberton inc.

EM ELECTRET CONDENSER MICROPHONE

Acoustic Product Specification

Product No: EM-6027LR-45



Release | Revision: B/2019

CONTENTS

This document contains the technical specifications for the omni directional back electret condenser microphone.

Page 1 **Electrical Characteristics**

Page 2 Typical Frequency Response Curve **Measurement Circuit**

Page 3 Measurement Setup Drawing **Product External and Dimensions**

Page 4 **Exploded Drawing** Material Table

Page 5

Electrical Characteristics Temperature = $20\pm2^{\circ}$ C Humidity= $65\pm5\%$

Sensitivity

Symbol: S	Unit: dB
Condition:	0dB=1V/Pa, at 1KHz

Limits: Min: -48 Center: -45 Max: -42

Output impedance

Symbol: Z out Unit: KΩ

Condition: f=1kHz

Limits: Max: 2.2

Current Consumption

Symbol: IDSS **Unit**: µA Condition: V_{CC} = 2.0V, R_L = 2.2K Ω

Limits: Max: 500

Signal to Noise Ratio

Unit: dB Symbol: S/N

Condition: at 1kHz S.P.L=1Pa (A-Weighted Curve)

Limits: Min: 58

Decreasing Voltage

Symbol: ∆S Unit: dB **Condition:** V_{CC} = 3.0V to 2.0V

Limits: Max: -3

Operating Voltage

Unit: V

Limits: Min: 1.0 Max: 10

Maximum input S.P.L

Unit: dB

Condition: THB<3%, 1 KHz

Limits: Max: 100

Dimension:

Accessory Drawing

Page 6 **Temperature Conditions Reliability Test**

Page 7 **Soldering Condition** Heat Sink

Page 8 Packing 6.0 x 2.7mm

Wire:

50mm (UL3302 / AWG 32#)

IP Level:

IP50

www.soberton.com



ul ho

soberton inc.

EM ELECTRET CONDENSER MICROPHONE

Acoustic Product Specification

Product No: EM-6027LR-45



Release | Revision: B/2019

CONTENTS

This document contains the technical specifications for the omni directional back electret condenser microphone.

Page 1 Electrical Characteristics

Page 2

Typical Frequency Response Curve Measurement Circuit

Page 3

Measurement Setup Drawing Product External and Dimensions

Page 4

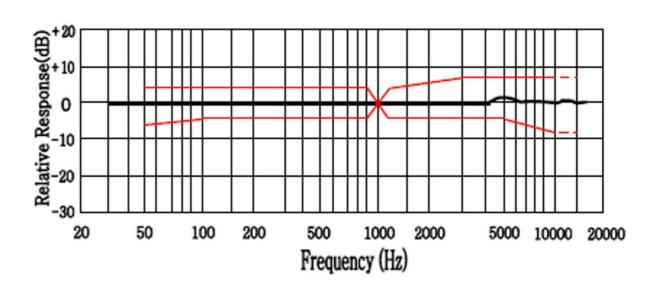
Exploded Drawing Material Table

Page 5

Accessory Drawing

Typical Frequency Response Curve

Frequency Response

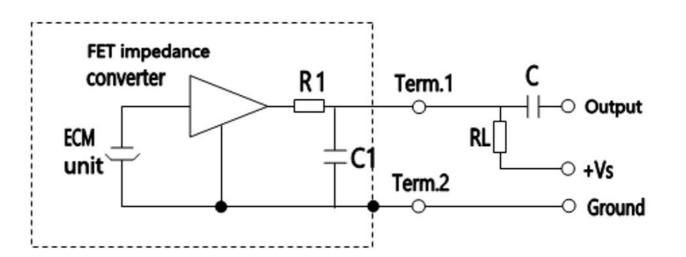


Microphone Response Tolerance Window

Frequency(Hz)	Lower Limit(dB)	Upper Limit(dB)
50	-6	+3
100	-3	+3
800	-3	+3
1000	0	0
1200	-3	+3
3000	-3	+3
5000	-3	+8
10000	-8	+8

Measurement Circuit

 $RL = 2.2K\Omega$ Vs = 2.0V C1 = 10nF R1=330 Ω C = 1 μ F



Page 6 Temperature Conditions Reliability Test

Page 7 Soldering Condition Heat Sink

Page 8 Packing

www.soberton.com



soberton inc.

EM ELECTRET CONDENSER MICROPHONE

Acoustic Product Specification

Product No: EM-6027LR-45



Release | Revision: B/2019

CONTENTS

This document contains the technical specifications for the omni directional back electret condenser microphone.

Page 1 **Electrical Characteristics**

Page 2

Typical Frequency Response Curve Measurement Circuit

Page 3

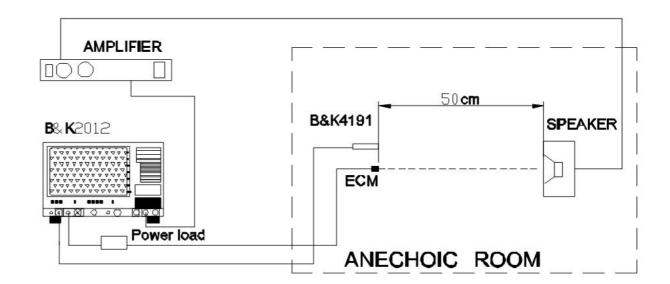
Measurement Setup Drawing **Product External and Dimensions**

Page 4

Exploded Drawing Material Table


Page 5

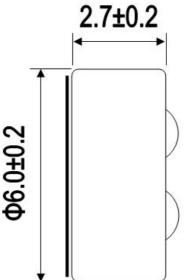
Measurement Setup Drawing



Product External and Dimension

Unit: mm





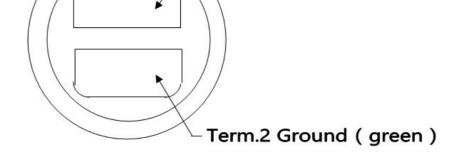


Accessory Drawing

Page 6 **Temperature Conditions Reliability Test**

Page 7 **Soldering Condition** Heat Sink

Page 8 Packing



www.soberton.com



mi ho

soberton inc.

EM ELECTRET CONDENSER MICROPHONE

Acoustic Product Specification

Product No: EM-6027LR-45



Release | Revision: B/2019

CONTENTS

This document contains the technical specifications for the omni directional back electret condenser microphone.

Page 1 Electrical Characteristics

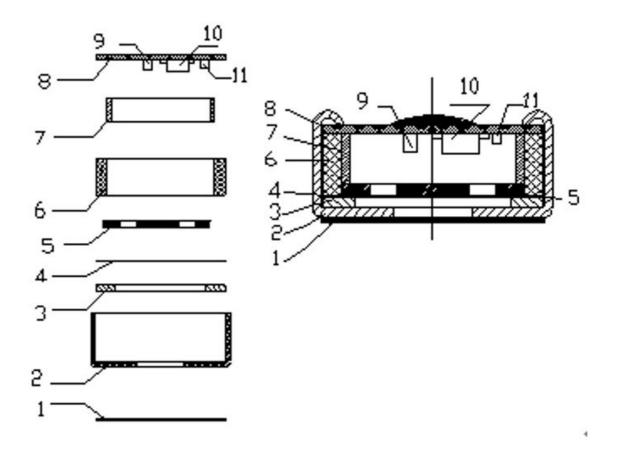
Page 2 Typical Frequency Response Curve Measurement Circuit

Page 3 Measurement Setup Drawing Product External and Dimensions

Page 4 Exploded Drawing Material Table

Page 5 Accessory Drawing

Exploded Drawing and Material Table



No.	Part Name	Material	Quantity
1	Dustproof gauze	Non-Weave Cloth	1
2	Case	Al-Mg Alloy	1
3	Polarized Diaphragm		1
4	Spacer		1
5	Electret Back		1
6	Chamber		
7	Copper Ring		
8	PCB	FR-4	1
9	Chip Capacitor	10nF	
10	FET		1
11	Resistance	330Ω	1

Page 6 Temperature Conditions Reliability Test

Page 7 Soldering Condition Heat Sink

Page 8 Packing

www.soberton.com



111 soberton inc.

EM ELECTRET CONDENSER MICROPHONE

Acoustic Product Specification

Product No: EM-6027LR-45



Release | Revision: B/2019

CONTENTS

This document contains the technical specifications for the omni directional back electret condenser microphone.

Page 1 **Electrical Characteristics**

Page 2

Typical Frequency Response Curve Measurement Circuit

Page 3

Measurement Setup Drawing **Product External and Dimensions**

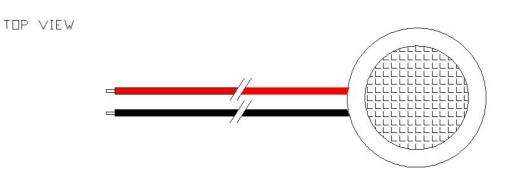
Page 4

Exploded Drawing Material Table

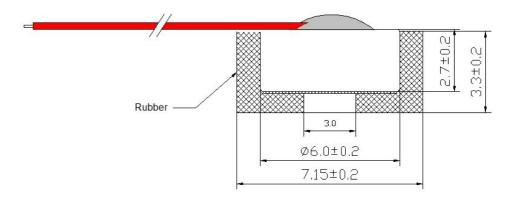
Page 5

Accessory Drawing

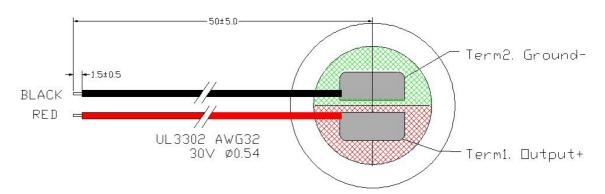




SIDE VIEW



BOTTOM VIEW



Accessory Drawing

Page 6 **Temperature Conditions Reliability Test**

Page 7 Soldering Condition Heat Sink

Page 8 Packing

www.soberton.com



million -

soberton inc.

EM ELECTRET CONDENSER MICROPHONE

Acoustic Product Specification

Product No: EM-6027LR-45



Release | Revision: B/2019

CONTENTS

This document contains the technical specifications for the omni directional back electret condenser microphone.

Page 1 Electrical Characteristics

Page 2

Typical Frequency Response Curve Measurement Circuit

Page 3

Measurement Setup Drawing Product External and Dimensions

Page 4

Exploded Drawing Material Table

Page 5

Temperature Conditions

Operating Temperature Range

-40°C~+85°C

Storage Temperature Range

-40°C~+85°C

Reliability Test

After each of the following tests, the sensitivity of the microphone should be within ± 3 dB of initial sensitivity after 3 hours of conditioning at 20°C.

Vibration Test

Frequency: 10Hz~55Hz

Amplitude: 1.52mm

Change of Frequency: 1 octave/min

2 hours in each of axis

High Temperature Test

+85°C for 240 hours.

Low Temperature Test

-40°C for 240 hours.

Humidity Test

90%~95%RH,+60°C for 240 hours.

Thermal Shock Test

-40°C, 30 minutes \leftrightarrow +80°C, 30 minutes, repeated 32 cycles \rightarrow room temperature, 3 hours.

Temperature Cycles

Packing Drop Test

Height: 1.5m

Procedure: 5 times from each of axis

Electrostatic Discharge

Tested to IEC61000-4-2 level 3:

a) Contact Discharge: The microphone shall operate normally after 10

Accessory Drawing

Page 6

Temperature Conditions Reliability Test

Page 7 Soldering Condition Heat Sink

Page 8 Packing discharges to is 6KV DC and the discharge network is 150pF and 330Ω .

b) Air Discharge: The microphone shall operate normally after 10 discharges to is 8KV DC and the discharge network is 150pF and 330Ω

www.soberton.com



soberton inc.

EM ELECTRET CONDENSER MICROPHONE

Acoustic Product Specification

Product No: EM-6027LR-45



Release | Revision: B/2019

CONTENTS

This document contains the technical specifications for the omni directional back electret condenser microphone.

Page 1 Electrical Characteristics

Page 2

Typical Frequency Response Curve Measurement Circuit

Page 3

Measurement Setup Drawing Product External and Dimensions

Page 4

Exploded Drawing Material Table

Page 5

Accessory Drawing

Soldering Condition

We suggest using anti-static welding machine which can control soldering temperature automatically.

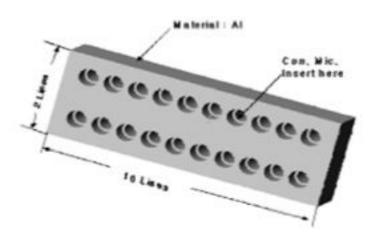
Soldering temperature should be controlled under 320°C and soldering time for each terminal should be 1~2 seconds.

Microphone should be fixed on the metal block (heat sink), which has high radiation effects, and heat sink shall contact with MIC tightly.

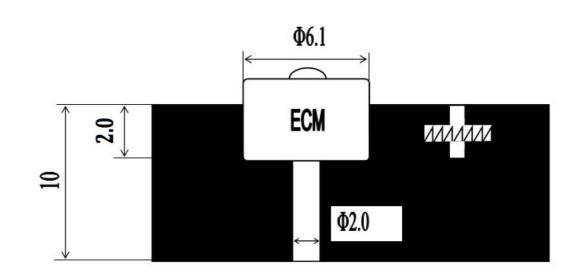
Microphone may easily be destroyed by the static electricity. The countermeasure for eliminating the static electricity shall be by grounding the worktable and operator.

Heat Sink

Shape of heat sink



Shape of hole at fixed part



Page 6 Temperature Conditions Reliability Test

Page 7 Soldering Condition Heat Sink

Page 8 Packing

www.soberton.com



111

soberton inc.

EM ELECTRET CONDENSER MICROPHONE

Acoustic Product Specification

Product No: EM-6027LR-45



Release | Revision: B/2019

CONTENTS

This document contains the technical specifications for the omni directional back electret condenser microphone.

Page 1 **Electrical Characteristics**

Page 2

Typical Frequency Response Curve Measurement Circuit

Page 3

Measurement Setup Drawing **Product External and Dimensions**

Page 4

Exploded Drawing Material Table

Page 5

Packing X1 RoHS 100PCS 100PCS 1000PCS 1000PCS 20000PCS ELECTR T CONDEI SER 20000PCS MICROP IONEI

Details

Dimension: (length x width x height) unit:mm

Anti-Static Bag: 100 x 100 x 2mm Small Box: 100 x 100 x 10mm Middle Box: 175 x 85 x 50mm **Carton Size:** 550 x 230 x 235mm

Quantity and Weight

Accessory Drawing

Page 6 **Temperature Conditions Reliability Test**

Page 7 **Soldering Condition** Heat Sink

Page 8 Packing Small Box: 100 pcs Middle Box: 1,000 pcs **Carton:** 20,000 pcs **1PC:** 0.6g Net Weight: 12.0kg Gross Weight: 15.0kg

www.soberton.com

