# soberton inc.

#### **SP DYNAMIC SPEAKER UNIT**

**Acoustic Product Specification** 

#### Product Number: SP-2014L-1



#### Release | Revision: B/2018

#### **CONTENTS**

This document contains the technical specifications for the dynamic speaker unit.

#### Page 1

Speaker Electroacoustic Characteristics

**General Specifications** 

Page 2 **Reliability Tests** 

Page 3 Measuring Method (Speaker Mode)

Standard Test Condition of Speakers

#### **Dynamic Speaker Electroacoustic Characteristics**

#### Sound Pressure Level

85±3dB@1.0W, 0.5M at 0.8, 1.0, 1.2, 1.5KHz in average Measuring Condition: 0.5W (Sine wave) 10cm measured with baffler shown in Figure 1

#### **Frequency Response Curve**

As shown in Figure 2

#### **Frequency Range**

F0 Hz ~ 6.0 KHz

#### **Response Frequency**

900Hz±20% at 1.0V

#### Input Power (Nominal and Maximum)

Rated Noise Power 0.5W

Short Term Max Power: 1.0W must be normal at a white noise (1W, F0 ~ 20KHz) for one minute

#### **Operation Test**

Must be audible noise (buzzes and rattles) (F0 ~ 3400Hz frequency range, input level to 2.0Vrms)

#### **Total Harmonic Distortion**

Less than 10%@1KHZ, 10cm, 0.1W

#### **Polarity**

When a positive D.C current is applied to terminal marked (+) diaphragm shall move forward.

#### **General Specifications**

#### **Operating Temperature Range**

-25°C~+65°C

#### **Storage Temperature Range**

-40°C~+75°C

#### **Standard Test Conditions**

**Temperature** 17°C ~ 25°C

Relative Humidity 45% ~ 80% (RH)

Page 4 Frequency Response Curve

Page 5 Dimensions

Page 6 Packing

#### **AC Impedance**

8±15%Ω (@1 KHz 1V)

#### **Dimension**

20.0 x 14.0 x H3.3mm WIRE 50mm (UL1571/AGW32#)

#### **IP** Level

**IP50** 

www.soberton.com



1

**Acoustic Product Specification** 

#### Product Number: SP-2014L-1



#### Release | Revision: B/2018

#### **CONTENTS**

This document contains the technical specifications for the dynamic speaker unit.

Page 1 Speaker Electroacoustic Characteristics

**General Specifications** 

Page 2 **Reliability Tests** 

Page 3 Measuring Method (Speaker Mode)

Standard Test Condition of Speakers

#### **Reliability Tests**

The sound pressure as specified shall neither deviate more than ±3dB from the initial value, nor have any significant damage after any of following testing.

#### **High Temperature Test**

High Temperature +75±2°C

**Duration** 96 hours

#### Low Temperature Test

Low Temperature -40±2°C

**Duration** 96 hours

#### **Humidity Test**

**Temperature** +40±2°C

**Relative Humidity** 90%~96%

**Duration** 96 hours

#### **Temperature Cycle Test**

**Temperature** -40°C +75°C

**Duration** 45 minutes 45 minutes

**Temperature gradient** 1 ~ 3°C/min

Cycle 10

#### **Drop Test**

Mounted with dummy set mass 100g

Height 1.5 m

Cycle 6 (1 each plain) onto the concrete board

#### Load Test

Speaker mode: White noise(EIA filter) for 96 hours @0.5W input power

Page 4 Frequency Response Curve

Page 5 Dimensions

Page 6 Packing

www.soberton.com



**Acoustic Product Specification** 

#### Product Number: SP-2014L-1



#### Release | Revision: B/2018

#### Measuring Method (Speaker Mode)

#### **Standard Test Condition**

**Temperature** 17 ~ 25°C

**Relative humidity** 45% ~ 85%

Atmospheric pressure 86KPa to 106KPa

#### **Standard Test Fixture**

Input Power 0.1W

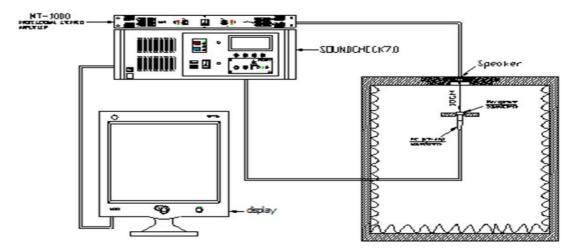
Zero Level -dB

Mode TSR

Potentiometer Range 50dB

Sweep Time 0.5sec

#### Standard Test Condition of Speaker (Fig. 1)



#### **CONTENTS**

This document contains the technical specifications for the dynamic speaker unit.

#### Page 1

Speaker Electroacoustic Characteristics

**General Specifications** 

Page 2 **Reliability Tests** 

Page 3 Measuring Method (Speaker Mode)

Standard Test Condition of Speakers

Page 4 Frequency Response Curve

Page 5 Dimensions

Page 6 Packing

www.soberton.com



### -ul llin soberton inc. **SP DYNAMIC SPEAKER UNIT**

Acoustic Product Specification

Product Number: SP-2014L-1



#### Release | Revision: B/2018

#### **CONTENTS**

This document contains the technical specifications for the dynamic speaker unit.

#### Page 1

Speaker Electroacoustic Characteristics

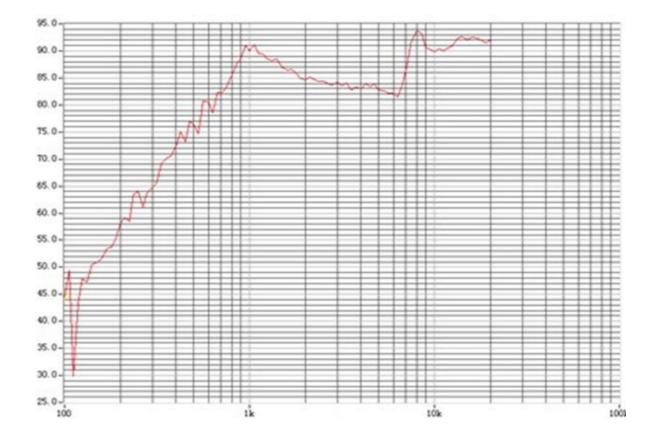
**General Specifications** 

Page 2 **Reliability Tests** 

Page 3 Measuring Method (Speaker Mode)

Standard Test Condition of Speakers

#### Frequency Response Curve (Fig. 2)



Page 4 Frequency Response Curve

Page 5 Dimensions

Page 6 Packing

www.soberton.com



4

**Acoustic Product Specification** 

#### Product Number: SP-2014L-1



Release | Revision: B/2018

#### **CONTENTS**

This document contains the technical specifications for the dynamic speaker unit.

#### Page 1

Speaker Electroacoustic Characteristics

**General Specifications** 

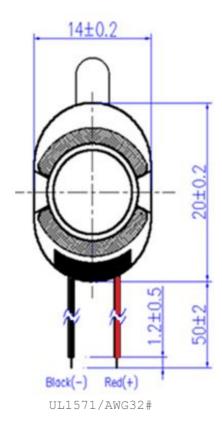
Page 2 **Reliability Tests** 

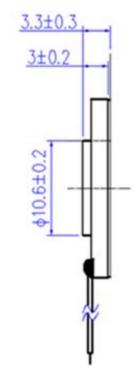
Page 3 Measuring Method (Speaker Mode)

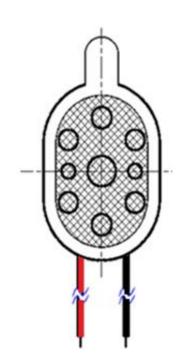
Standard Test Condition of Speakers

#### Dimensions

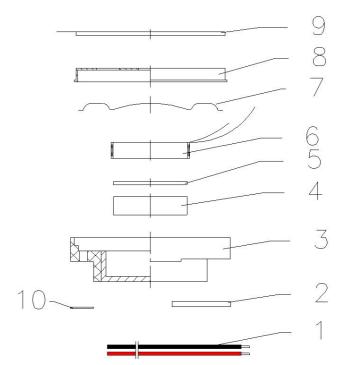
Tolerance: ±0.5 (unit: mm)







UL1571/AWG32#



No.	Part Name	Material	Quantity
1	Wire (50mm)	UL1571/AWG32# 30V ø0.5mm	2
2	РСВ	FR-4	1
3	Frame	PBT	1
4	Magnet	Nd Fe B	1

Page 4 Frequency Response Curve

Page 5 Dimensions

Page 6 Packing

5	Plate	SPCC	1
6	Voice Coil	Copper	1
7	Membrane	PET	1
8	Сар	Stainless Steel	1
9	Gasket	Black Net	1
10	Screen	Black Net	1

www.soberton.com



**Acoustic Product Specification** 

Product Number: SP-2014L-1



Release | Revision: B/2018

#### **CONTENTS**

This document contains the technical specifications for the dynamic speaker unit.

Page 1

Speaker Electroacoustic Characteristics

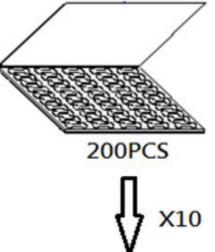
**General Specifications** 

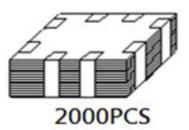
Page 2 **Reliability Tests** 

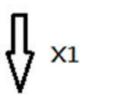
Page 3 Measuring Method (Speaker Mode)

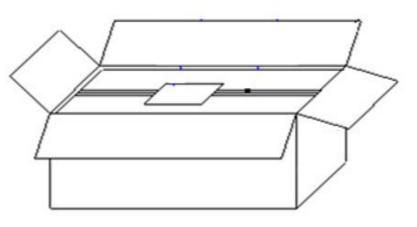
Standard Test Condition of Speakers

# Packing









#### Remarks

200 pcs per box 10 units per box Total:2000 pcs per box

#### Page 4 Frequency Response Curve

Page 5 Dimensions

Page 6 Packing

www.soberton.com

Size:37×28×47cm

soberton inc.

6