Distributed by:



The content and copyrights of the attached material are the property of its owner.

Jameco Part Number 524681

D	YES	71.12[2.800]	28	5-640440-8
	YES	68.58[2.700]	27	5-640440-7
	YES	66.04[2.600]	26	5-640440-6
	YES	63.50[2.500]	25	5-640440-5
	YES	60.96[2.400]	24	5-640440-4
	YES	58.42[2.300]	23	5-640440-3
	YES	55.88[2.200]	22	5-640440-2
	YES	53.34[2.100]	21	5-640440-1
	YES	50.80[2.000]	20	5-640440-0
	YES	48.26[1.900]	19	4-640440-9
	YES	45.72[1.800]	18	4-640440-8
	YES	43.18[1.700]	17	4-640440-7
	YES	40.64[1.600]	16	4-640440-6
	YES	38.10[1.500]	15	4-640440-5
)	YES	35.56[1.400]	14	4-640440-4
	YES	33.02[1.300]	13	4-640440-3
	YES	30.48[1.200]	12	4-640440-2
	YES	27.94[1.100]	11	4-640440-1
	YES	25.40[1.000]	10	4-640440-0
	YES	22.86[.900]	9	3-640440-9
	YES	20.32[.800]	8	3-640440-8
			7	3-640440-7
	YES	17.78[.700]		
	YES	15.24[.600]	6	3-640440-6
	YES	12.70[.500]	5	3-640440-5
	YES	10.16[.400]	4	3-640440-4
	YES	7.62[.300]	3	3-640440-3
	YES	5.08[.200]	2	3-640440-2
	NO	71.12[2.800]	28	2-640440-8
	NO	68.58[2.700]	27	2-640440-7
	NO	66.04[2.600]	26	2-640440-6
	NO	63.50[2.500]	25	2-640440-5
3	NO	60.96[2.400]	24	2-640440-4
	NO	58.42[2.300]	23	2-640440-3
	NO	55.88[2.200]	22	2-640440-2
	NO	53.34[2.100]	21	2-640440-1
	NO	50.80[2.000]	20	2-640440-0
	NO	48.26[1.900]	19	1-640440-9
	NO	45.72[1.800]	18	1-640440-8
	NO	43.18[1.700]	17	1-640440-7
	NO	40.64[1.600]	16	1-640440-6
	NO	38.10[1.500]	15	1-640440-5
	NO		14	1-640440-4
	NO	35.56[1.400] 33.02[1.300]	13	1-640440-4
				1-640440-3
	NO	30.48[1.200]	12	
	NO	27.94[1.100]	11	1 - 640440 - 1
	NO	25.40[1.000]	10	1-640440-0
	NO	22.86[.900]	9	640440-9
	NO	20.32[.800]	8	640440-8
\	NO	17.78[.700]	7	640440-7
	NO	15.24[.600]	6	640440-6
	NO	12.70[.500]	5	640440-5
-	NO	10.16[.400]	4	640440-4
	NO	7.62[.300]	3	640440-3
	NO	5.08[.200]	2	640440-2
	LEADEREE			

RELEASED FOR PUBLICATION

BY TYCO ELECTRONICS CORPORATION.

ALL RIGHTS RESERVED.

THIS DRAWING IS UNPUBLISHED.

C COPYRIGHT

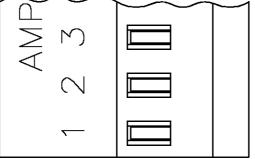
NO LEADFREE DIM A

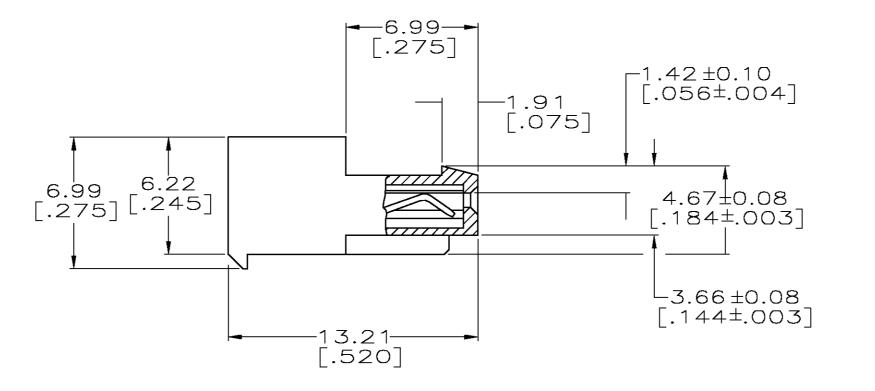
AMP 1471-9 REV 31MAR2000

2D I:\dev\workspace\drawings\custma2.dwg

NO. OF CIRCUITS PART NO.

 \geq M





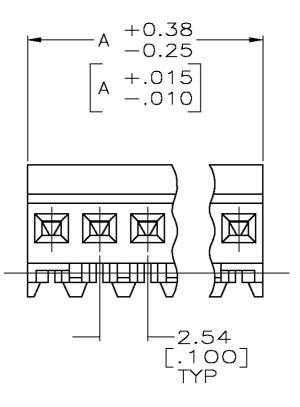


-,- .

2					1			
	LOC	DIST		1	REVISIONS			
	CM	00	Р	LTR	DESCRIPTION	DATE	DWN	APVD
				L	REV PER ECN 0G3B-0324-03	09JUN03	SC	DB

1MATERIAL: CONNECTOR - NYLON UL94V-2 (RED). CONTACTS – 0.30[.012] THICK COPPER ALLOY BRIGHT TIN-LEAD .00203[.000080] MIN THICKNESS FOR 640440-2 THRU 2-640440-8. BRIGHT TIN .00305[.000120] MIN THICKNESS FOR 3-640440-2 THRU 5-640440-8.

- 2. CONTACTS ACCEPT 22 AWG WIRE WITH 1.52[.060] MAX INSULATION DIAMETER.
- 3. CONTACTS MUST ACCEPT 0.64±0.03[.025 POST AND REMAIN LOCKED IN POSITION.
- 4 IDENTIFICATION NUMBER FOR LAST CIRCUIT MAY NOT APPEAR ON ALL ASSEMBLIES.
- 5. DIMENSIONS IN BRACKETS ARE IN INCHES.
- 6. HOUSING FEATURES ARE: CLOSED END WITH LOCKING RAMP.



THIS DRAWING IS A CO	ONTROLLED DOCUMENT.		D Electronics Corporation			
		CHK 09JUN2003 Electronics Harr	risburg, PA 17105			
DIMENSIONS: INCHES	TOLERANCES UNLESS OTHERWISE SPECIFIED:	APVD 09JUN2003 NAME				
	0 PLC ±	PRODUCT SPEC	NNECTOR ASSEMBLY,			
	1 PLC ± 2 PLC ±	<u>108–1050</u> 22 AW	22 AWG, STANDARD			
$ \qquad \forall \qquad \neg$	3 PLC ± 0.13 [.005] 4 PLC ±	APPLICATION SPEC	RESTRICTED TO			
	ANGLES ±	114-1019				
	FINISH	A2 00779 C =640	440 –			
		CUSTOMER DRAWING	ALE 5.1 SHEET 1 OF 1 REV			

D

С

640440

В

A