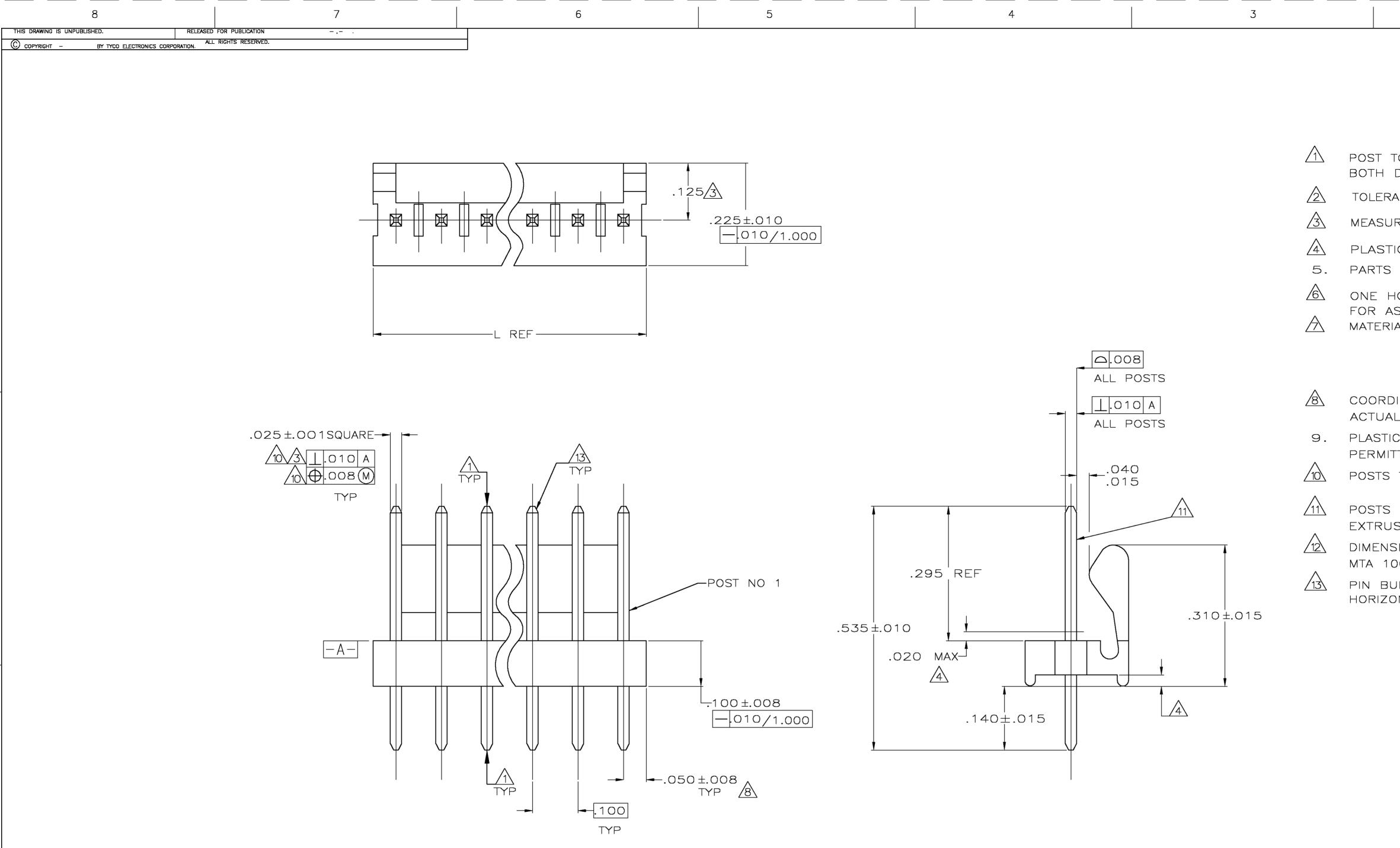
## Distributed by:



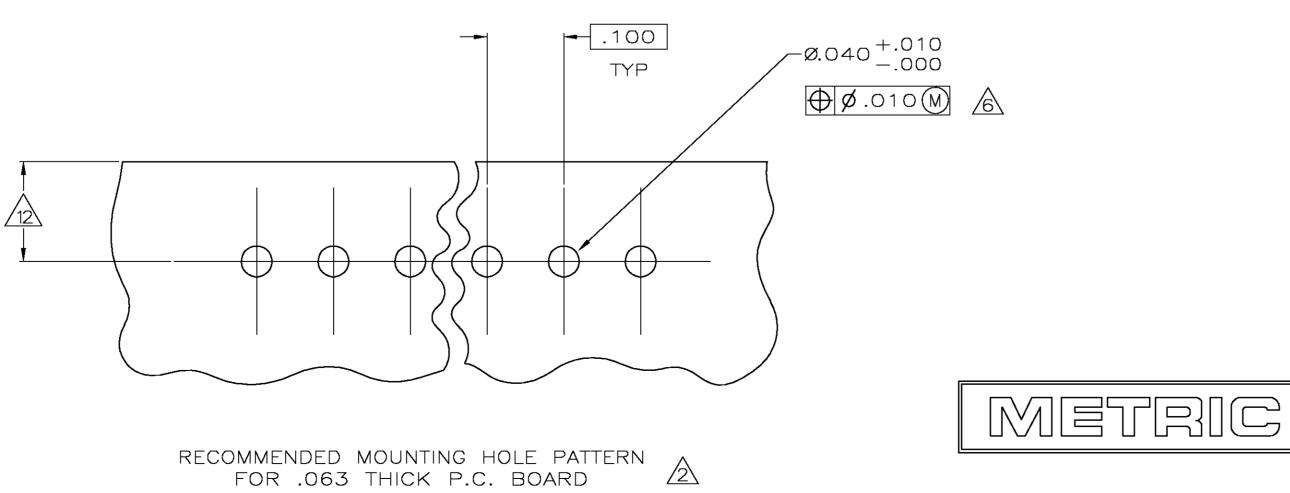
## 

The content and copyrights of the attached material are the property of its owner.

## Jameco Part Number 614918



		1.000	25.40			
.035	0.89	.535	13.59			
.032	0.81	.310	7.87 7.49 5.72			
.025	0.64	.295				
.020	0.51	.225				
.015	0.38	.140	3.56			
.010	0.25	.130	3.30			
.008	0.20	.125	3.18			
.005	0.13	0.13 .100				
.003	0.08	.063	1.60			
.001	0.03	.050	1.27			
.000	0.00	.040	1.02			
IN	MM	IN	ММ			
CONVERSION TABLE						

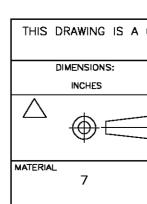


D

С

В

А



2	   1		
LOC DIST	REVISIONS		
	DESCRIPTION	DATE DWN APVD	
W REVISED PER	0G3B-0057-04	11JUN04 KW DB	
TO WITHSTAND 13 NEWTONS (3 DIRECTIONS SHOWN WITHOUT E	-	ORCE IN	
ANCES APPLY TO SOLDER SIDE (	DF BOARD.		
JRED AT SURFACE -A-			
TIC FLASH PERMITTED IN THIS	AREA.		D
COMPLY WITH AMP SOLDERABI	LITY SPEC. NO. 1	09-11-2.	
HOLE MAY BE UNDERSIZED(.032 ASSEMBLY RETENTION DURING W HAL: HEADER-THERMOPLASTIC PC UL94V-0(NATURAL) POST-COPPER ALLOY (TIN-	AVE SOLDERING. OLYESTER		
DINATE DIMENSION APPLIES FROM AL FEATURE.	M CENTER OF	-	
IC BURRS CAUSED BY CUT-OFF TTED WITHIN THE MAXIMUM TOL	ERANCE ENVELOP	E.	
TO BE MEASURED WHEN STRIP	IS HELD FLAI.		
MUSTS WITHSTAND TWO 90' B	ENDS AGAINST		
JSION WITHOUT BREAKING.			
SION SHOULD BE .130 MIN WHE			С
00 CONNECTOR ASSEMBLY OR A		IUR.	
URR OF .005 MAX. VERTICAL AN			
ONTAL PERMITTED AT POST TIPS	ON BOTH ENDS.		
		-	
2.800 71.12	28 2	-640456-8	
2.700 68.58		-640456-7	
2.600 66.04		-640456-6	
2.500 63.50		-640456-5 -640456-4	
2.300 58.42		-640456-3	
2.200 55.88		-640456-2	
2.100 53.34		-640456-1	
2.000 50.80		-640456-0	
1 900 48 26		-640456-9	B

2.000	/	20	2 010100 0				
2.700	68.58	27	2-640456-7				
2.600	66.04	26	2-640456-6				
2.500	63.50	25	2-640456-5				
2.400	60.96	24	2-640456-4				
2.300	58.42	23	2-640456-3				
2.200	55.88	22	2-640456-2				
2.100	53.34	21	2-640456-1				
2.000	50.80	20	2-640456-0				
1.900	48.26	19	1-640456-9				
1.800	45.72	18	1-640456-8				
1.700	43.18	17	1-640456-7				
1.600	40.64	16	1-640456-6				
1.500	38.10	15	1-640456-5				
1.400	35.56	14	1-640456-4				
1.300	33.02	13	1-640456-3				
1.200	30.48	12	1-640456-2				
1.100	27.94	1 1	1-640456-1				
1.000	25.40	10	1-640456-0				
.900	22.86	9	640456-9				
.800	20.32	8	640456-8				
.700	17.78	7	640456-7				
.600 15.24		6	640456-6				
.500	12.70	5	640456-5				
.400	10.16	4	640456-4				
.300	7.62	3	640456-3				
.200	5.08	2	640456-2				
IN	MM	NO OF	PART NUMBER				
L		POSITIONS					

CONTROLLED DOCUMENT.		СНК		11JUN2004 11JUN04	<b>tyco</b> Electronics			Tyco Electronics Corporation Greensboro, NC 27409				
	TOLER OTHERW	ANCES UNLESS VISE SPECIFIED:	D. BOS APVD D. BOS		11JUN04	NAME		MTA-100 HEADER ASSEMBLY,				
	0/PLC <u>1 PL</u> C 2 PLC	± - ± - ± -	PRODUCT SF			POLARIZED, NOTCHED, .025 SQUARE STRAIGHT PO TIN PLATED					HT POST,	
	3 PLC ± .005 4 PLC ± - ANGLES ± 0'30'			ON SPEC		SIZE	CAGE CODE	DRAWING NO		_		RESTRICTED TO
	FINISH	7	WEIGHT	_		A1	00779	<b>C</b> -64	0456			
			CUSTON	MER DR	AWING				scale 8:1	SHEET	1 <sup>0F</sup> 1	1 <sup>REV</sup> W

В

А