Distributed by:

JAMECO

ELECTRONICS

www.Jameco.com + 1-800-831-4242

The content and copyrights of the attached material are the property of its owner.

Jameco Part Number 749855



Cable Clamps

Cable clamps provide strain relief and can be used on all series receptacles and plugs.

Material

Black thermoplastic heat-stabilized, fire-resistant, self-extinguishing, UL 94V-0 rated

The clamping area can be adjusted by reversing the clamping insert as shown below.

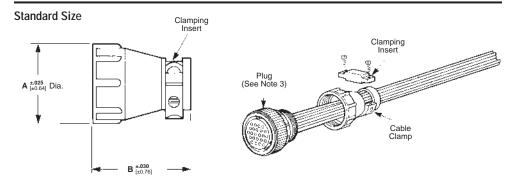


For additional information concerning cable clamps, refer to Instruction Sheet 408-7582.

Note: All part numbers are RoHS Compliant.



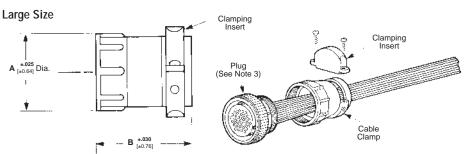
CPC Connector Accessories



Shell Size	Dimensions		Cable	T 1 1	Part No.	
	A	В	O.D. (Max.)	Thread Size	Individually Packaged	Bulk Packaged*
11	.825 20.96	1.250 31.75	.329 8.36	5/8-24 UNEF-2B	1-206062-4	1-206062-7** (400)
13	.950 24.13	1.400 35.56	.453 11.51	3/4-20 UNEF-2B	206966-7	206966-9** (200)
17	1.125 28.58	1.400 35.56	.453 11.51	15/16-20 UNEF-2B	206070-8	1-206070-0** (200)
23	1.600 40.64	1.555 39.5	.703 17.86	1-3/8-18 UNEF-2B	206138-8	1-206138-0** (100)

*Numbers in parentheses specify, in multiples, the minimum quantity of parts that can be ordered.

- **Packaging includes two screws: shell sizes 11-17, screw length .500 [12.7]; shell size 23, screw length .625 [15.88]. Notes: 1. Clamping areas adjustable by inverting or changing clamping inserts. The quantity of inserts supplied with
 - each assembly is as follows: for size 11 cable clamps, one insert; for all other cable clamps, two inserts. Components for all cable clamps are packaged unassembled. This includes the cable clamp, two screws and the clamping inserts.
 - Cable clamps can be threaded directly onto plugs or receptacles, or onto back-shell extenders (page 39).
 - Replacement screws are available in the following sizes: 3/8 in. [9.52]—5019024-1, 1/2 in. [12.7]-5019024-2, 5/8 in. [15.88]—5019024-3, 1 in. [25.4]—5019024-4, 3/4 in. [19.05]—5019024-5.
 - Cable clamp inserts not sold separately.



Shell Size	Dimensions		Cable	Thread	Part No.	
	A	В	O.D. (Max.)	Size	Individually Packaged	Bulk Packaged*
11	.850 21.59	1.450 36.83	.453 11.51	5/8-24 UNEF-2B	206358-5	206358-6** (200)
13	1.131 28.73	1.655 42.04	.703 17.86	3/4-20 UNEF-2B	207008-5	207008-6** (100)
17	1.131 28.73	1.655 42.04	.703 17.86	15/16-20 UNEF-2B	206322-9	1-206322-0** (100)
23	1.600 40.64	1.655 42.04	1.125 28.58	1-3/8-18 UNEF-2B	206512-5	206512-6** (75)

*Numbers in parentheses specify, in multiples, the minimum quantity of parts that can be ordered.

**Packaging includes two screws: shell size 11, screw length .500 [12.7]; shell sizes 13-23, screw length .625 [15.88].

- Notes: 1. Clamping areas adjustable by inverting or changing clamping inserts. The quantity of inserts supplied with each assembly is as follows: for size 23 cable clamps, four inserts; for all other cable clamps, two inserts.
 - Components for all cable clamps are packaged unassembled. This includes the cable clamp, two screws and the clamping inserts.
 - Cable clamps can be threaded directly onto plugs or receptacles, or onto back-shell extenders (page 39).
 - Replacement screws are available in the following sizes: 3/8 in. [9.52]—5019024-1, 1/2 in. [12.7]-**5019024-2,** 5/8 in. [15.88]—**5019024-3,** 1 in. [25.4]—**5019024-4,** 3/4 in. [19.05]—**5019024-5.** Cable clamp inserts not sold separately.

Self-Centering Cable Clamp (for Shell Size 23)

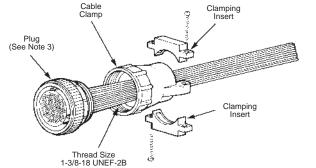
The self-centering cable clamp is used in applications where strain relief protection is required and the cable or wire bundle is large and/or stiff.

Material

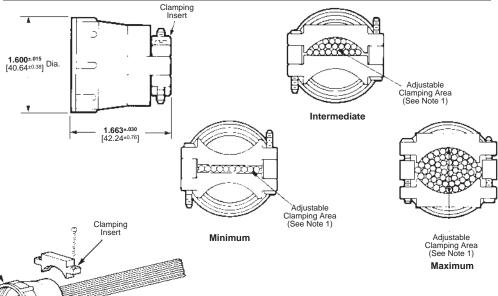
Black thermoplastic, UL 94V-0 rated

Part Numbers

207774-3 (individually packaged) 207774-4 (bulk packaged)



CPC Connector Accessories (Continued)



- Notes: 1. Clamping area is adjustable by inverting clamping inserts; maximum cable diameter is 1.125 [28.58].
 - 2. Components for cable clamp are packaged unassembled. This includes the cable clamp, two screws (1.00 [25.4]) and the clamping inserts.
 - 3. Cable clamp can be threaded directly onto plugs or receptacles, or onto back-shell extenders (page 39).

Right-Angle Cable Clamps

Right-angle cable clamps are used in tight areas where typical 180° cable clamp strain reliefs will not fit.

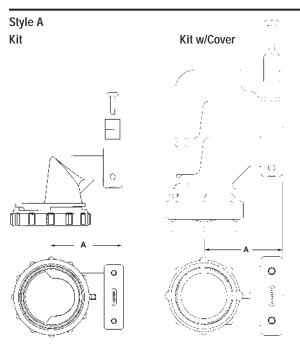
Material

CPC Connector Accessories

Black thermoplastic, UL 94V-0 rated

Related Product Data

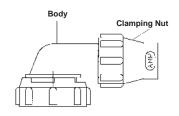
Technical Documents — page 79

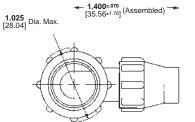


Shell Size	Dim. A	Cable O.D. Max.	Coupling Ring Thread Size	Part I	Number Kit w/Cover
11	.900 [22.86]	.329 [8.36]	5/8-24 UNEF-2B	796379-2	1546347-2
13	1.100 [27.94]	.453 [11.51]	3/4-20 UNEF-2B	796380-2	1546348-2
17	1.200 [30.48]	.453 [11.51]	15/16-20 UNEF-2B	796381-2	1546349-2
23	1.500 [38.10]	.703 [17.86]	1-3/8-18 UNEF-2B	796382-2	1546350-2

Style B

Part Number 213982-1 (for Shell Size 13)





Dimensions are in inches and

tyco

Electronics

Back-Shell Extender (for Shell Size 23)

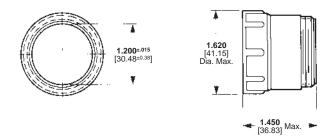
A back-shell extender is used with a cable clamp in applications where added length and/or additional wire breakout are required.

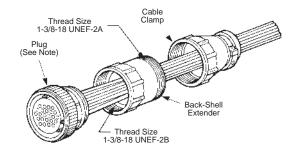
Material

Black glass-filled thermoplastic

Part No. 207055-1

CPC Connector Accessories (Continued)





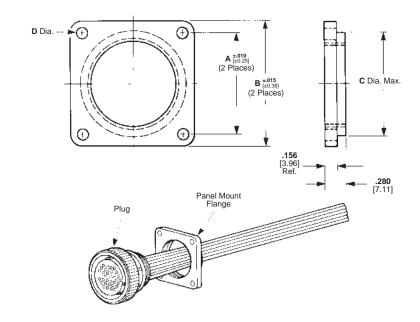
Note: Back-shell extenders can be threaded directly onto plugs or receptacles and will accept cable clamps of the appropriate size (pages 37 and 38).

Panel Mount Flanges (for Plugs only)

A panel mount flange is used in applications that require the plug half of a connector to be panel mounted.

Material

Black thermoplastic



Shell		Part			
Size	Α	В	С	D	No.
11	.844 21.44	1.125 28.58	.750 19.05	.125 3.18	207299-1
13	.969 24.61	1.280 32.51	.875 22.22	.125 3.18	207299-2
17	1.125 28.58	1.435 36.45	1.110 28.19	.150 3.81	207299-3
23	1.438 36.53	1.750 44.45	1.510 38.35	.150 3.81	207299-4

CPC Connector Accessories

tyco

Flexible Cable Boot and **Internal Cable Grip** (for Shell Size 11)

Flexible cable boots, with internal cable grip installed, provide strain relief capabilities for jacketed cable in applications where aesthetic appearance is essential. They can be threaded onto plugs or receptacles.

Material

Black thermoplastic

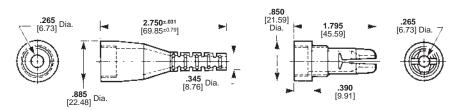
Cable Range

.150-.250 [3.81-6.35] Dia.

Part Numbers

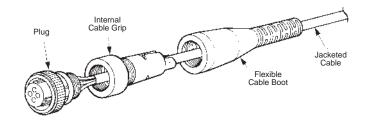
207489-1 (Cable Boot) 207490-1 (Cable Grip)

CPC Connector Accessories (Continued)



Flexible Cable Boot

Internal Cable Grip



Flexible Cable Boot and **Internal Cable Grip** (for Shell Size 17)

can be threaded onto plugs or receptacles.

Material

CPC Connector Accessories

Black thermoplastic

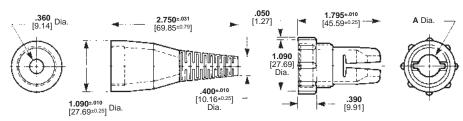
Part Numbers

207241-1 (Cable Boot) 207387-1 (Cable Grip)

A Dia. = .325 [8.26] for cable range of .200-.250 [5.08-6.35]

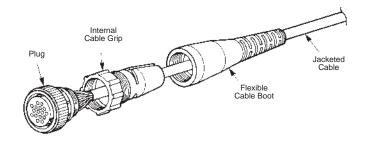
207387-2 (Cable Grip)

A Dia. = .385 [9.78] for cable range of .250-.350 [6.35-8.89]



Flexible Cable Boot

Internal Cable Grip



Flexible cable boots, with internal cable grip installed, provide strain relief capabilities for jacketed cable in applications where aesthetic appearance is essential. They



Keying Plugs

Keying plugs are used to provide keying capabilities for all connector series. Keying plugs are used in socket cavities of standard sex plugs and reverse sex receptacles, except when used with sealing caps.

Material

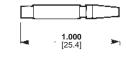
Nylon, natural, UL 94V-2 rated

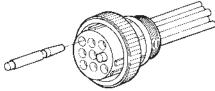
Circular Connectors for Commercial Signal and Power Applications

Note: All part numbers are RoHS Compliant.



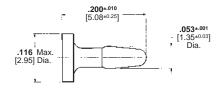
CPC Connector Accessories (Continued)





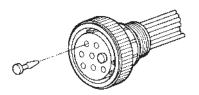
Series 1 and Series 4 Keying Plug (for Types III+ and Subminiature COAXICON Contacts)

Part No. 200821-1



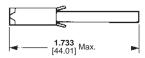
Material

Polyphenylene oxide, white, UL 94V-1 rated



Series 2 Keying Plug (for Size 20 DM and 20 DF Contacts)

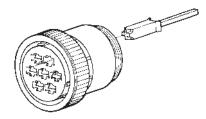
Part No. 206509-1



Material

(206508-1) Nylon, natural, UL 94V-2

(207597-1) Thermoplastic, black, UL 94V-0 rated



Series 3 and Series 4 Keying Plugs (for Type XII Contacts)

Part Nos. 206508-1 (Socket Cavities)—Shown Above 207597-1 (Pin Cavities)

South America: 55-11-2103-6000