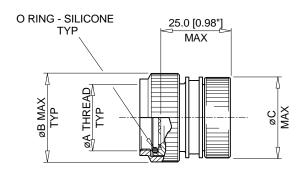
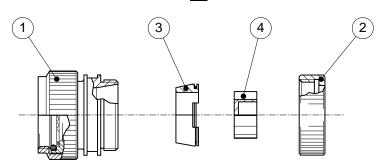
CUSTOMER DRAWING

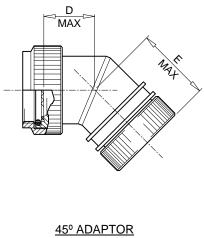
REV: DATE: C 15-Sept-11



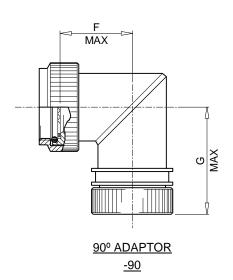
STRAIGHT ADAPTOR

-00









© 2011 Tyco Electronics Corporation, a TE Connectivity Ltd. Company. All Rights reserved.

connectivity		Raychem TE Connectivity 300 Constitution Drive Menlo Park, CA 94025, USA		HEXASHIELD ADAPTOR FOR CODE 40 CONNECTORS, PLAIN CLAMPING NUT			
UNLESS OTHERWISE SPECIFIED DIMENSIONS ARE IN MILLIMETERS. INCH DIMENSIONS ARE SHOWN IN BRACKETS		TE Connectivity reserves the any time. Users should evaluate product for their application.		DOCUMENT NO. HEX40-AY-YY-	YY-AYY	′-1-Y	
DRAWN:	DATE:	CAGE CODE:	DCR # FCO-11-018887	FILE:	SCALE:	SHEET:	
CRJ	MAR 00	06090	ECO-11-018887	hex40_ay_yy_yy_ayy_1_y.doc:	NONE	1 OF 3	

CUSTOMER DRAWING

REV:	DATE:
С	15-Sept-11


KIT DESCRIPTION

ITEM	DESCRIPTION	MATERIAL
1	BODY ASSEMBLY	ALUMINIUM ALLOY
2	CLAMPING NUT - PLAIN	ALUMINIUM ALLOY
3	CONIC RING	ALUMINIUM ALLOY
4	STAR	ALUMINIUM ALLOY

TABLE OF DIMENSIONS

Order	Shel	l Size	ØA Thread	ØB	ØС	D	Е	F	G	Fer	rule
Number			Class 6H	Max	Max	Max	Max	Max	Max	Qua	ntity
	Mil.	Com.								Std.	Opt.
09	Α	09	M12 x 1	19.0	17.5	12.5	25.5	16.0	29.0	1	-
				[0.75"]	[0.69"]	[0.49"]	[1.00"]	[0.63"]	[1.14"]		
11	В	11	M15 x 1	22.0	21.5	13.0	26.0	17.5	30.5	2	-
				[0.87]	[0.85"]	[0.51"]	[1.02"]	[0.69"]	[1.20"]		
13	С	13	M18 x 1	25.5	22.5	14.0	26.5	19.0	32.0	3	-
				[1.00"]	[0.89"]	[0.55"]	[1.04"]	[0.75"]	[1.26"]		
15	D	15	M22 x 1	30.5	25.5	14.5	27.5	20.5	33.5	5	-
				[1.20"]	[1.00"]	[0.57"]	[1.08"]	[0.81"]	[1.32"]		
17	Е	17	M25 x 1	33.5	28.5	15.0	28.0	22.0	35.0	6	7
				[1.32"]	[1.12"]	[0.59"]	[1.10"]	[0.87"]	[1.38"]		
19	F	19	M28 x 1	37.0	31.5	15.5	28.5	23.5	36.5	7	-
				[1.46"]	[1.24"]	[0.61"]	[1.12"]	[0.93"]	[1.44"]		
21	G	21	M31 x 1	38.5	35.0	16.5	29.0	25.5	38.5	9	11
				[1.52"]	[1.38"]	[0.65"]	[1.14"]	[1.00"]	[1.52"]		
23	Н	23	M34 x 1	42.0	38.0	17.0	30.0	27.0	40.0	10	13
				[1.65"]	[1.50"]	[0.67"]	[1.18"]	[1.06"]	[1.57"]		
25	J	25	M37 x 1	46.5	41.0	18.0	31.0	28.5	41.5	12	17
				[1.83"]	[1.61"]	[0.71"]	[1.22"]	[1.12"]	[1.63"]		

PART NUMBERING



© 2011 Tyco Electronics Corporation, a TE Connectivity Ltd. Company. All Rights reserved.

Raychem TE Connectivity 300 Constitution Drive Menlo Park, CA 94025, USA				HEXASHIELD ADAPTOR FOR CODE 40 CONNECTORS, PLAIN CLAMPING NUT			
UNLESS OTHERWISE SPECIFIED DIMENSIONS ARE IN MILLIMETERS. INCH DIMENSIONS ARE SHOWN IN BRACKETS		TE Connectivity reserves the right to amend this drawing at any time. Users should evaluate the suitability of the product for their application.		DOCUMENT NO. HEX40-AY-YY-	YY-AYY	′-1-Y	
DRAWN: CRJ	DATE: MAR 00	CAGE CODE: 06090	DCR # ECO-11-018887	FILE: hex40_ay_yy_yy_ayy_1_y.doc:	SCALE: NONE	SHEET: 2 OF 3	

CUSTOMER DRAWING

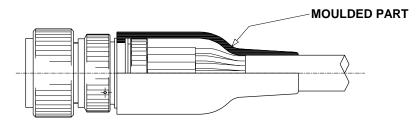
REV: DATE: C 15-Sept-11

APPLICATION

- These adaptors are designed to be mounted on the following connectors:

MIL-C-38999 Series III and IV

- They are qualified to the Raychem specification RB-114, when installed on metallic Mil-Specification circular connectors only.
- They are designed primarily for open wire bundle installation but are also designed to accept Raychem heat shrink moulded parts where strain relief is required see illustration.



- Use in conjunction with the ferrules HET-A-0XX, which are purchased separately. Refer to HET-A-0XX S.C.D. for relevant selection details.

INSTALLATION

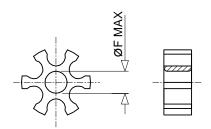
- See Installation Procedure RPIP-696-04.

PACKAGING

- All components are supplied in a plastic bag.

NOTES!

- 1. Item 4 Star is not supplied with Hexashield Order Number 09.
- 2. The DS option, illustrated below, is for a Drilled Star that is available on sizes 15 to 25 only. This option is to allow unshielded wires to pass through the assembly.

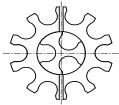


STAR SIZE	15	17	19	21	23	25
ØD MAX	3.0	6.0	9.0	12.0	15.0	18.0
	[0.12"]	[0.24"]	[0.35"]	[0.47"]	[0.59"]	[0.71"]

3. Where the ferrule quantities required are standard, the item 4 - Star - is also standard. If the optional quantity is selected then 2 items 4 will be supplied - one "split" and the other one standard. See below for illustration.

EXAMPLE: FERRULE QUANTITY CODE -A13

-A13 = -A10 SPLIT STAR + -A3 STANDARD STAR



4. Assembly is to be permanently marked with Code Identity Number and Part Number. (e.g. 06090 HEX40-AB-00-21-A9-1)

© 2011 Tyco Electronics Corporation, a TE Connectivity Ltd. Company. All Rights reserved.

Raychem TE Connectivity 300 Constitution Drive Menlo Park, CA 94025, USA				HEXASHIELD ADAPTOR FOR CODE 40 CONNECTORS, PLAIN CLAMPING NUT			
UNLESS OTHERWISE SPECIFIED DIMENSIONS ARE IN MILLIMETERS. INCH DIMENSIONS ARE SHOWN IN BRACKETS		TE Connectivity reserves the right to amend this drawing at any time. Users should evaluate the suitability of the product for their application.		DOCUMENT NO. HEX40-AY-YY-	YY-AYY	′-1-Y	
DRAWN:	DATE:	CAGE CODE:	DCR #	FILE:	SCALE:	SHEET:	
CRJ	MAR 00	06090	ECO-11-018887	hex40_ay_yy_yy_ayy_1_y.doc:	NONE	3 OF 3	