PXD

PXH

Longer life

NPCAP[™]-**PXD**Series

Super low ESR, impedance and high heat resistance have been obtained by using conductive polymer as electrolyte.

- For automobile modules and other high temperature applications
- Endurance : 125°C 2,000 hours
- Rated voltage range : 2.5 to $10V_{dc}$, Capacitance range : 47 to $470\mu F$
- Solvent resistant type (see PRECAUTIONS AND GUIDELINES)
- RoHS2 Compliant
- Halogen Free

AEC-Q200 compliant : Please contact Chemi-Con for more details, test data, information.

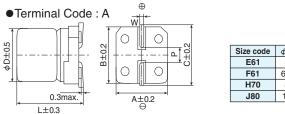
\$SPECIFICATIONS

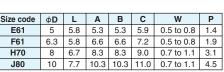
Items	Characteristics					
Category Temperature Range	-55 to +125℃					
Rated Voltage Range	2.5 to 10V _{dc}					
Capacitance Tolerance	±20% (M)		(at 20°C, 120Hz)			
Leakage Current *Note	Shall not exceed values shown in STANDARD RATINGS. (at 20°C after 2 minutes)					
Dissipation Factor (tan δ)	0.12 max.		(at 20°C, 120Hz)			
Low Temperature Characteristics (Max. Impedance Ratio)	Z(-25°C)/Z(+20°C)≦1.15 Z(-55°C)/Z(+20°C)≦1.25		(at 100kHz)			
Endurance	The following specifications shall be satisfied when the capacitors are restored to 20°C after the rated voltage is applied for 2 at 125°C.					
	Appearance	No significant damage				
	Capacitance change	$\leq \pm 20\%$ of the initial value				
	D.F. (tan δ)	≦200% of the initial specified value				
	ESR	≦200% of the initial specified value				
	Leakage current	≦The initial specified value				
Bias Humidity	The following specifications shall be satisfied when the capacitors are restored to 20°C after subjecting them to the DC rated voltage at 60°C, 90 to 95% RH for 1,000 hours.					
	Appearance	No significant damage				
	Capacitance change	$\leq \pm 20\%$ of the initial value				
	D.F. (tan δ)	\leq 150% of the initial specified value				
	ESR	\leq 150% of the initial specified value				
	Leakage current	\leq The initial specified value				
Surge Voltage		ubjected to 1,000 cycles each consisting $e_{stor}(R=1k\Omega)$ and discharge for 5 minutes	of charge with the surge voltage specified at 125 $^{\circ}\!\!C$ for 30 seconds 30 seconds.			
	Rated voltage (Vdc)	2.5 6.3 10				
	Surge voltage (Vdc)	2.9 7.2 12				
	Appearance	No significant damage				
	Capacitance change	$\leq \pm 20\%$ of the initial value				
	D.F. (tan δ)	\leq 150% of the initial specified value				
	ESR	\leq 150% of the initial specified value				
	Leakage current	≦The initial specified value				
Soldering Heat	The following specifications shall be satisfied when the solder temperature is reduced back to 20°C to measure dip resistance after soldering has been performed under the recommended soldering conditions.					
	Appearance	No significant damage				
	Capacitance value	Within the specified tolerance range				
	D.F. (tan δ)	\leq The initial specified value				
	Leakage current	\leq The initial specified value (Voltage tr	eatment)			
Failure Rate	0.5% per 1,000 hours ma	aximum (Confidence level 60% at 125°C)				

*Note : If any doubt arises, measure the leakage current after the following voltage treatment.

Voltage treatment : DC rated voltage is applied to the capacitors for 120 minutes at 125°C.

DIMENSIONS [mm]



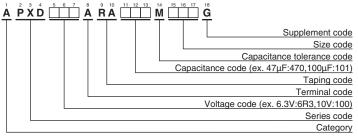


Product specifications in this catalog are subject to change without notice. Request our product specifications before purchase and/or use. Please use our products based on the information contained in this catalog and product specifications.





◆PART NUMBERING SYSTEM



Please refer to "Product code guide (conductive polymer type)"

♦STANDARD RATINGS

WV (Vdc)	Cap (µF)	Size code	Leakage current (µA max./after 2min.)	ESR (mΩ max./20°C, 100k to 300kHz)	Rated ripple current (mArms/100kHz)		Part No.
					-55℃≦Tx≦+105℃ ^{*1}	+105℃ <tx≦+125℃<sup>*1</tx≦+125℃<sup>	
2.5	120	E61	60.0	40	1,450	650	APXD2R5ARA121ME61G
	220	F61	110	30	2,500	770	APXD2R5ARA221MF61G
6.3	56	E61	70.5	45	1,380	600	APXD6R3ARA560ME61G
	100	F61	126	35	2,400	720	APXD6R3ARA101MF61G
	220	H70	277	30	3,020	960	APXD6R3ARA221MH70G
	470	J80	592	25	3,500	1,100	APXD6R3ARA471MJ80G
10	47	E61	94.0	50	1,270	550	APXD100ARA470ME61G
	56	F61	112	40	2,250	680	APXD100ARA560MF61G
	150	H70	300	35	2,800	880	APXD100ARA151MH70G
	330	J80	660	25	3,500	1,100	APXD100ARA331MJ80G

Product specifications in this catalog are subject to change without notice. Request our product specifications before purchase and/or use. Please use our products based on the information contained in this catalog and product specifications.

*1 Tx : Ambient temperature (°C)

♦RATED RIPPLE CURRENT MULTIPLIERS

Frequency Multipliers

Frequency(Hz)	120	1k	10k	50k	100k to 500k
SMD type	0.05	0.30	0.55	0.70	1.00