

NOTES:

- © REPRESENTS A CRITICAL DIMENSION.
- 2. MAXIMUM COPLANARITY: .006[.15].
- MAXIMUM HEIGHT VARIATION BETWEEN ANY TWO POSTS: .010[.25].
- 4. MINIMUM PUSHOUT FORCE: 2 LB.
 5. TUBE POSITIONS -07 THRU -50 ONLY; POSITIONS -01 THRU -06 TO BE LAYER PACKAGED.
- 6. MAXIMUM CUT FLASH: .010[.25]. 7. MAXIMUM BURR ALLOWANCE: .003[.08] MAX.
- 8. USE DWM-50-D WHEN RAN ON BOARD STACKER AUTOMATION, USE HTMS-50-D FOR HAND FILL AND SINGLE BODY AUTOMATION.
- 9. NOTE DELETED.
- 10. FOR ADDED MECHANICAL STABILITY, SAMTEC RECOMMENDS MECHANICAL BOARD SPACERS BE USED IN APPLICATIONS WITH GOLD OR SELECTIVE GOLD PLATED CONNECTORS. CONTACT IPG@SAMTEC.COM FOR MORE INFORMATION.

UNLESS OTHERWISE SPECIFIED. DIMENSIONS ARE IN INCHES. TOLERANCES ARE:

DECIMALS **ANGLES** .XX: ±.01 [.3] .XXX: ±.005 [.13] 2° .XXXX: ±.0020 [.051]

MANUFACTURING REPRODUCTION USE PATENT RIGHTS AND SALES RIGHTS ARE EXPRESSLY RESERVED BY SAMTEC, INC. THIS DOCUMENT SHALL NOT BE DISCLOSED. IN WHOLE OR PART, TO ANY UNAUTHORIZED PERSON OR ENTITY NOR REPRODUCED, TRANSFERRED OR INCORPORATED IN ANY OTHER PROJECT IN ANY MANNER WITHOUT THE EXPRESS WRITTEN CONSENT OF SAMTEC, INC.

PROPRIETARY NOTE

THIS DOCUMENT CONTAINS CONFIDENTIAL AND

DO NOT SCALE DRAWING SHEET SCALE: 3:1 INSULATOR: LCP, UL 94 VO, COLOR: BLACK

TERMINAL: PHOS BRONZE

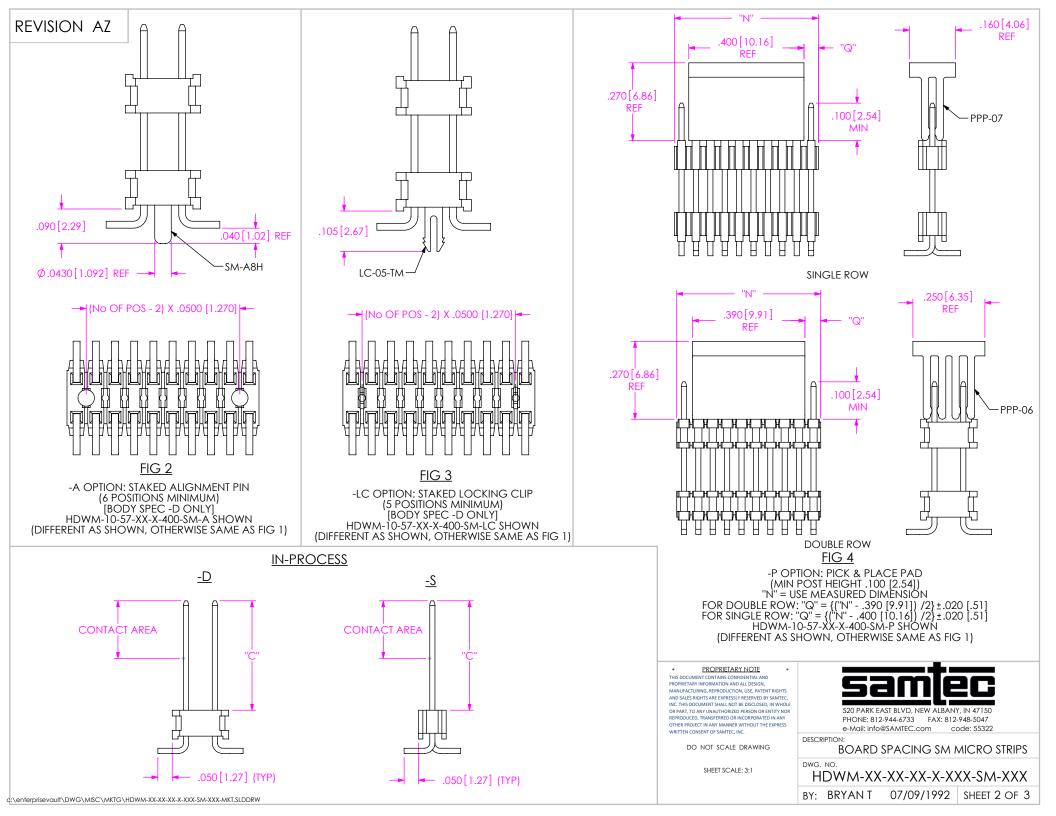
520 PARK EAST BLVD, NEW ALBANY, IN 47150 PHONE: 812-944-6733 FAX: 812-948-5047 e-Mail: info@SAMTEC.com code: 55322

DESCRIPTION

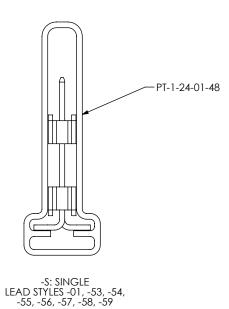
BOARD SPACING SM MICRO STRIPS

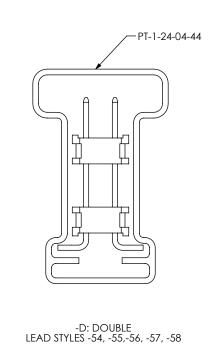
HDWM-XX-XX-XX-X-XXX-SM-XXX

c:\enterprisevault\DWG\MISC\MKTG\HDWM-XX-XX-XX-XX-XXX-MKT.SLDDRW BY: BRYAN T 07/09/1992 SHEET 1 OF 3

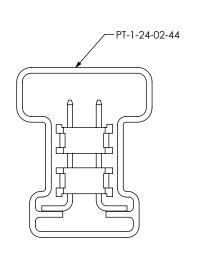


REVISION AZ

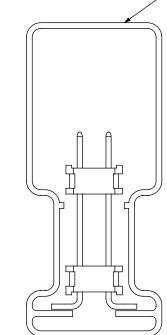




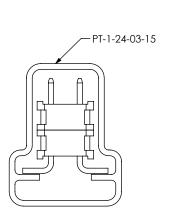
-PT-1-24-05-44



-53-D-SM: DOUBLE



-59-D, -P



-01-D-250-SM: DOUBLE

TABLE 2 (SEE NOTE 5)		
BODY SPEC	PACKAGING TUBE	PLUG
-S: SINGLE	PT-1-24-01-48	TP-24
-D: DOUBLE	PT-1-24-04-44	TP-03
-53-D-SM: DOUBLE	PT-1-24-02-44	TP-03
-01-D-SM: DOUBLE	PT-1-24-03-15	TP-03
-59-D, -P	PT-1-24-05-44	TP-03

ALL TUBES WORK FOR THE ALIGNMENT PIN OPTION. TABLE REFERS ONLY TO POSITIONS -07 THRU -50 AS NOTED BY NOTE 5.

PROPRIETARY NOTE THIS DOCUMENT CONTAINS CONFIDENTIAL AND PROPRIETARY INFORMATION AND ALL DESIGN,

MANUFACTURING, REPRODUCTION, USE, PATENT RIGHTS
AND SALES RIGHTS ARE EXPRESSLY RESERVED BY SAMTEC, INC. THIS DOCUMENT SHALL NOT BE DISCLOSED, IN WHOLE OR PART, TO ANY UNAUTHORIZED PERSON OR ENTITY NOR REPRODUCED, TRANSFERRED OR INCORPORATED IN ANY OTHER PROJECT IN ANY MANNER WITHOUT THE EXPRESS WRITTEN CONSENT OF SAMTEC, INC.

DO NOT SCALE DRAWING

SHEET SCALE: 3:1



520 PARK EAST BLVD, NEW ALBANY, IN 47150 PHONE: 812-944-6733 FAX: 812-948-5047 e-Mail: info@SAMTEC.com

DESCRIPTION:

BOARD SPACING SM MICRO STRIPS

HDWM-XX-XX-XX-XXX-SM-XXX

BY: BRYAN T 07/09/1992 SHEET 3 OF 3

c:\enterprisevault\DWG\MISC\MKTG\HDWM-XX-XX-XX-XXX-SM-XXX-MKT.SLDDRW