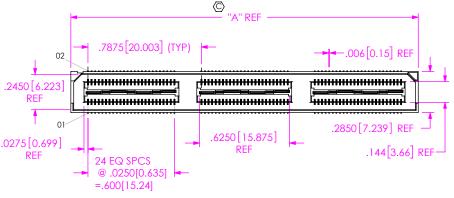
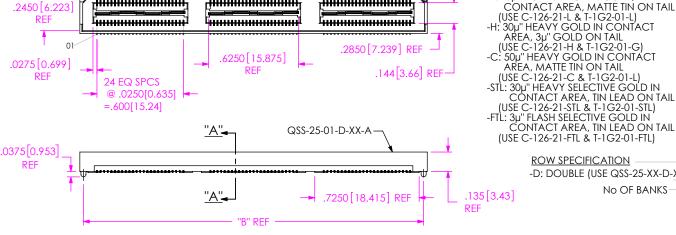
REVISION AX

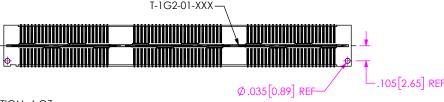
DO NOT CALE FROM THIS PRINT

TABLE 2				
No OF POS	"A"	"B"		
-025	.838 [21.27]	.788 [20.00]		
-050	1.625 [41.28]	1.575 [40.01]		
-075	2.413 [61.28]	2.363 [60.01]		
*-100	3.200 [81.28]	3.150 [80.01]		
*-125	3.988 [101.28]	3.938 [100.01]		

TABLE 1			
No OF	COPLANARITY		
POSITIONS	(INCLUDING GND PLANE)		
-025 THRU -050	.0040[.102]		
-075, *-100, *-125	.0060[.152]		







NOTES:

- 1. MINIMUM CONTACT RETENTION: 6 OZ
- 2. MINIMUM GROUND PLANE RETENTION: 8 OZ
- ⟨□⟩ REPRESENTS A CRITICAL DIMENSION.
- 4. PARTS ARE MOLD TO POSITION.
- 5. NOTE DELETED.
- 6. MAXIMUM VARIANCE OF .002[0.05]. 7. DIMENSION APPLIES TO CONTACTS AND GROUND PLANES, INDEPENDENT OF GROUND PLANES AND CONTACTS RESPECTIVELY.
- -L PLATING CAN BE SUBSTITUTED FOR -F PLATING
- 9. GROUND PLANE PRESS HEIGHT MUST BE .003[0.08] LESS THAN THE MAX HEIGHT OR .001 [0.03] GREATER THAN THE MINIMUM HEIGHT OF THE TERMINALS.
- 10. NOTE DELETED.
- 11. FOR -100 AND -125 POSITIONS USE C-269-11-X. DO NOT SUB C-126-01-X.
- 12. DUE TO THE HIGH AMOUNT OF INSERTION FORCE NEEDED, THE -LC OPTION IS NOT COMPATIBLE WITH AUTO PLACEMENT. SAMTEC RECOMMENDS MANUAL PLACEMENT FOR ALL ASSEMBLIES WITH THE -LC OPTION.
- 13. CHECK ONCE PER BANK ALTERNATING SIDES FOR MULTIPLE BANK PARTS.
- 14. AVAILABLE FOR EXISTING CUSTOMERS ONLY.
- 15. TRAYS ARE STANDARD PACKAGING
- 16. ORDERS WILL BE PACKAGED ACCORDING TO THE SAMTEC PACKAGING EFFICIENCY STANDARDS (SPES) FOUND ON WWW.SAMTEC.COM.
- 17. ATTACH LABÈL -4X2 TO EACH REEL



UNLESS OTHERWISE SPECIFIED DIMENSIONS ARE IN INCHES[MM] TOLERANCES ARE:

DECIMALS ANGLES .XX: ±.01[.3] .XXX: ±.005[.13] .XXXX: ±.0020.051]

THIS DOCUMENT CONTAINS CONFIDENTIAL AND PROPRIETARY INFORMATION AND ALL DESIGN, MANUFACTURING, REPRODUCTION, USE, PATENT RIGHTS
AND SALES RIGHTS ARE EXPRESSLY RESERVED BY SAMTEC, INC. THIS DOCUMENT SHALL NOT BE DISCLOSED, IN WHOLE
OR PART, TO ANY UNAUTHORIZED PERSON OR ENTITY NOR REPRODUCED, TRANSFERRED OR INCORPORATED IN ANY OTHER PROJECT IN ANY MANNER WITHOUT THE EXPRESS

QSS-XXX-XXX-XXX-D-XXX-X-XX

No OF POSITIONS

-025, -050, -075,

*-100, *-125

*SEE NOTES 11 & 14

LEAD STYLE

PLATING SPECIFICATION (SEE NOTES 8 & 11) -F: 3µ" FLASH SELECTIVE GOLD IN

(SEE NOTE 8)

-01: .1430[3.632]

CONTACT AREA, MATTE TIN ON TAIL

ROW SPECIFICATION

 $\langle \mathbb{C} \rangle$

 $\begin{bmatrix} 4.19 + 0.152 \\ -.002 \end{bmatrix}$

(SEE NOTE 7 & 9)

.070 1.765 REF

♡

ⓒ

-D: DOUBLE (USE QSS-25-XX-D-XX)

.017±.005 0.44±0.13 (SEE NOTE 13)

No OF BANKS

(USE C-126-21-F & T-1G2-01-F)

-L: 10u" LIGHT SELECTIVE GOLD, IN

DO NOT SCALE DRAWING SHEET SCALE: 1.5:1

INSULATOR: LCP, UL94V-0; COLOR: BLACK CONTACT: PHOS BRONZE GROUND PLANE: PHOS BRONZE

c:\enterprisevault\DWG\MISC\MKTG\QSS-XXX-XXX-D-XXX-X-XX-MKT,SLDDRW

.295 [7.49]

520 PARK EAST BLVD, NEW ALBANY, IN 47150 PHONE: 812-944-6733 FAX: 812-948-5047 e-Mail info@SAMTEC.com

PACKAGING

FOR -GP)

-A: ALIGNMENT PINS

OPTION

.0030 [0.076] REF

BLANK: TRAY (SEE NOTES 15 & 16)

-FR: FULL REEL QTY TAPE & REEL

FOR 75 POS MAX, 50 POS MAX

(SEE NOTES 16&17) (-TR & -FR PACKAGING AVAILABLE

PICK AND PLACE OPTION -K: POLYIMIDE FILM PAD (USE K-DOT-.325-.450-.005)

(SEE FIG 3, SHT 2)

(USE QSS-25-XX-D-XX-A)

NOT AVAILABLE WITH -LC

NOT AVAILABLE WITH -A)

-LC: LOCKING CLIPS (SEE NOTE 12) (USE LC-08-TM-01, SEE FIG 2, SHT 2)

-GP: GUIDE POSTS (SEE FIG 4, SHT 3)

-LS2: LOCKING SCREW (SEE FIG 5, SHT 3) (USE QSS-25-01-D-XX-LS2) (NOT AVAILABLE WITH -GP)

(USE QSS-25-01-D-XX-X-GP)

(NOT AVAILABLE WITH -LS2)

FOR MATING WITH

QTS-...-RA-..LS2)

 $1430^{+.003}_{-.001}$ 3.632 $^{+0.08}_{-0.03}$

(SEE NOTE 6, 7, & 9) $\langle \mathbb{C} \rangle$

-TR: TAPE & REEL (SEE NOTES 16&17)

DESCRIPTION

SECTION "A"-"A"
SCALE 3:1

C-126-21-XXX

.0070 [0.178] REF

.635mm DOUBLE ROW HS SOCKET ASSEMBLY

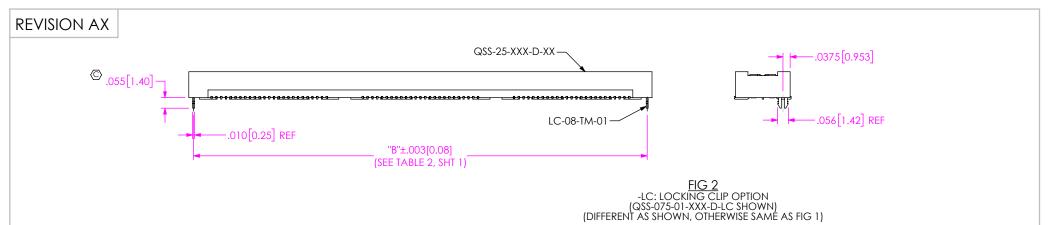
DWG. NO.

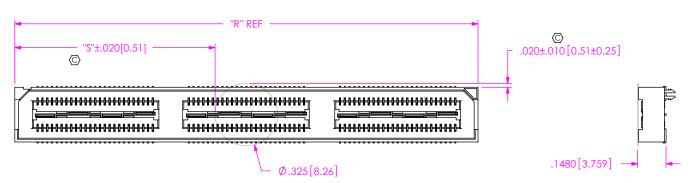
QSS-XXX-XX-XXX-D-XXX-X-XX

BY: DEAN P

6/28/1999


SHEET 1 OF 3





<u>FIG 3</u> -K: POLYIMIDE FILM PAD (USE K-DOT-.325-.450-.005)

TABLE 3						
No OF POS	"R"		"S"			
140 01 1 00	-LC, -A	-GP	-LS2	-LC, -A	-GP	-LS2
-025	.838 [21.27]	1.217 [30.90]	1.338 [33.97]	.256 [6.51]	.446 [11.32]	.506 [12.86]
-050	1.625 [41.28]	2.004 [50.90]	2.125 [53.98]	.650 [16.51]	.840 [21.32]	.900 [22.86]
-075	2.413 [61.28]	2.792 [70.90]	2.913 [73.98]	1.044 [26.51]	1.233 [31.32]	1.294 [32.86]
-100	3.200 [81.28]	3.579 [90.91]	3.700 [93.98]	1.438 [36.51]	1.627 [41.33]	1.688 [42.86]
-125	3.988 [101.28]	4.367 [110.91]	4.488 [113.98]	1.831 [46.51]	2.021 [51.33]	2.081 [52.86]



c:\enterprisevault\DWG\MISC\MKTG\QSS-XXX-XXX-D-XXX-X-XX-MKT.SLDDRW

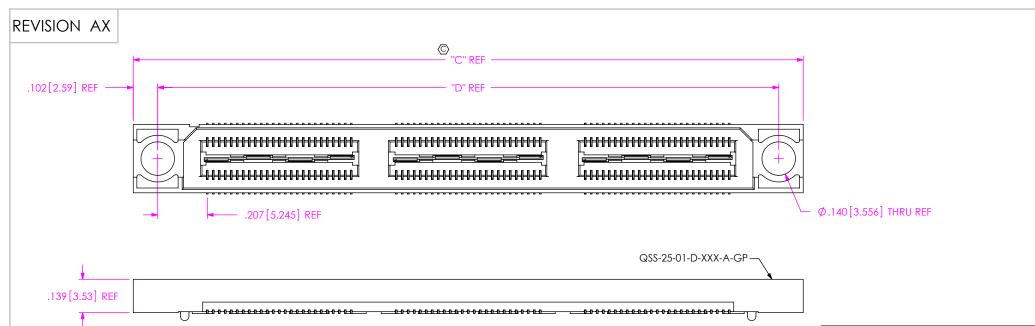


FIG 4
-GP: GUIDE POST OPTION
(QSS-075-01-XXX-D-GP SHOWN)
(DIFFERENT AS SHOWN, OTHERWISE SAME AS FIG 1)
(50 POS MAX FOR TAPE & REEL OFFERING)

TABLE 4		
POS	"C"	"D"
-025	1.217 [30.90]	1.013 [25.72]
-050	2.004 [50.90]	1.800 [45.72]
-075	2.792 [70.90]	2.588 [65.72]
-100	3.579 [90.91]	3.375 [85.73]
-125	4.367 [110.91]	4.163 [105.73]

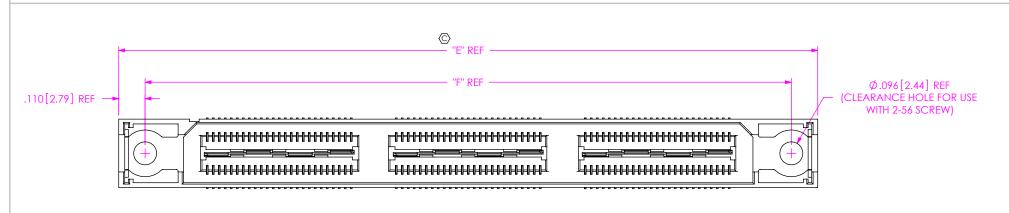


TABLE 5			
POS	"E"	"F"	
-025	1.338 [33.97]	1.118 [28.38]	
-050	2.125 [53.98]	1.905 [48.39]	
-075	2.913 [73.98]	2.693 [68.39]	
-100	3.700 [93.98]	3.480 [88.39]	
-125	4.488 [113.98]	4.268 [108.39]	

FIG 5
-LS2: LOCKING SCREW OPTION
(QSS-075-01-XXX-D-LS2 SHOWN)
(DIFFERENT AS SHOWN, OTHERWISE SAME AS FIG 1)
(NOT AVAILABLE WITH -GP OPTION)

PROPRIETARY NOTE

THIS DOCUMENT CONTAINS CONFIDENTIAL AND
PROPRIETARY INFORMATION AND ALL DESIGN,
MANUACTURING, REPRODUCTION, USE, PATENT RIGHTS
AND SALES RIGHTS ARE EXPRESTLY SERVED BY SAMITEC,
INC. THIS DOCUMENT SHALL NOT BE DISCLOSED, IN WHOLE
OR PART, TO ANY UNAUTHORIZED PERSON OR ENTITY NOR
PREPRODUCED, TRANSFERRED OR INCOPROPATED IN YOU
OTHER PROJECT IN ANY MANNER WITHOUT THE EXPRESS
WRITTEN CONSENT OF SAMITEC, IN

DO NOT SCALE DRAWING

SHEET SCALE: 2.5:1

DESC

e-Mail info@SAMTEC.com code 55322 RIPTION:

.635mm DOUBLE ROW HS SOCKET ASSEMBLY

PHONE: 812-944-6733 FAX: 812-948-5047

QSS-XXX-XX-XXX-D-XXX-X-XX

BY: DEAN P 6/28/1999 SHEET 3 OF 3

c:\enterprisevault\DWG\MISC\MKTG\QSS-XXX-XX-XXX-D-XXX-X-XX-MKT.SLDDRW