

FIG 3 (SHF-110-01-X-D-SM-LC SHOWN) (SAME AS FIG 1, DIFFERENT AS SHOWN)

(No OF POS - 1) x .0500[1.270]

F:\DWG\MISC\MKTG\SHF-1XX-01-X-D-XX-XX-MKT.SLDDRW PROPRIETARY NOTE THIS DOCUMENT CONTAINS CONFIDENTIAL AND PROPRIETARY INFORMATION AND ALL DESIGN. MANUFACTURING, REPRODUCTION, USE, PATENT RIGHTS AND SALES RIGHTS ARE EXPRESSLY RESERVED BY SAMTEC.

> 520 PARK EAST BLVD, NEW ALBANY, IN 47150 PHONE: 812-944-6733 FAX: 812-948-5047 e-Mail info@SAMTEC.com code 55322

REPRODUCED, TRANSFERRED OR INCORPORATED IN ANY OTHER PROJECT IN ANY MANNER WITHOUT THE EXPRESS DO NOT SCALE DRAWING

INC. THIS DOCUMENT SHALL NOT BE DISCLOSED, IN WHOLE

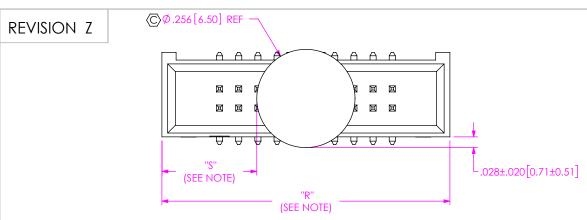
OR PART, TO ANY UNAUTHORIZED PERSON OR ENTITY NOR

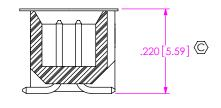
SHEET SCALE: 4:1

.050 x .050 SHROUDED TERMINAL STRIP

SHF-1XX-01-X-D-XX-XX

BY: T NEWTON 1/10/2008 SHEET 3 OF 4

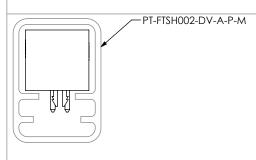


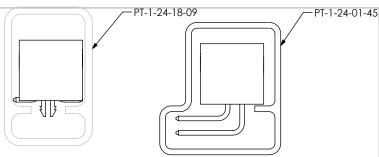


(VIEW ROTATED 90°)

CRITICAL DIMENSION INSPECTION
INSTRUCTION TABLE

NOTE: "R" = USED MEASURED DIMENSION (REF) "S" = {("R" -.256[6.50])/2} $\pm 0.020[0.51]$ FIG 4 (SHF-110-01-X-D-SM-K SHOWN) (SAME AS FIG 1, DIFFERENT AS SHOWN)





TUBE PACKAGING VIEW
ALL PARTS ARE LOADED WITH POSITION 1
TOWARD THE ARROW "EXCEPT -RA"

TABLE 1			
OPTIONS	PACKAGING TUBE	PLUG	
-TH, -TH-LC	PT-FTSH002-DV-A-P-M	TP-03	
-SM-LC	PT-1-24-18-09	TP-03	
-RA	PT-1-24-01-45	TP-07	
-SM	PT-1-24-18-09	TP-03	

NOTE: ALL POSITIONS ARE TO BE TUBED

(,	,
(-RA) RA T-1S71-03-X	
(-RA) REPRESS T-1S71-03-X	C16, C17,
(-SM) FILL T-1S71-01-X	C3, C
(-SM) REPRESS T-1S71-01-X	C23,
INSTALL KAPTON	
INSTALL LC-06-TM	
CPC'S INTENTIALLY DE	LETED: C4, C5

ASSEMBLY OPERATION

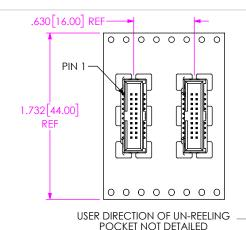
(-TH) FILL T-1S71-01-X

(-TH) REPRESS T-1S71-01-X

(-RA) FILL T-1S71-02-X (-RA) RA T-1S71-02-X

(-RA) REPRESS T-1S71-02-X

(-RA) FILL T-1S71-03-X



TAPE & REEL PACKAGING VIEW

THIS DOCUMENT CONTAINS CONFIDENTIAL AND PROPRIETARY INFORMATION AND ALL DESIGN, MANUFACTURING, REPRODUCTION, USE, PATENT RIGHTS AND SALES RIGHTS ARE DYPRESSLY RESERVED BY SAMITEC, INC. THIS DOCUMENT SHALL NOT BE DISCLOSED, IN WHOLE OR PART, TO ANY UNAUTHORIZED PRISON OR ENTITY NOR PERPODUCED, TRANSFERRED OR INCORPORATED IN ANY OTHER PROJECT IN ANY MANNER WITHOUT THE EXPRESS WRITTEN CONSENT OF SAMITEC, IN

PROPRIETARY NOTE

DO NOT SCALE DRAWING

SHEET SCALE: 4:1



IN-PROCESS INSPECTION

C3, C6, C7, C8, C30, C31

C3, C7, C8, C12, C13

C32, C33,

C34

C6, C7, C14, C15

C35, C36 C16, C17, C18, C19, C20, C37 C3, C6, C7, C21, C22 C23, C24, C26, C38 C27, C28 C9, C29

520 PARK EAST BLVD, NEW ALBANY, IN 47150 PHONE: 812-944-6733 FAX: 812-948-5047 e-Mail info@SAMTEC.com code 55322

DESCRIPTION:

.050 x .050 SHROUDED TERMINAL STRIP

SHF-1XX-01-X-D-XX-XX-XX

BY: T NEWTON 1/10/2008 SHEET 4 OF 4

F:\DWG\MISC\MKTG\SHF-1XX-01-X-D-XX-XX-MKT.SLDDRW